PennantPark Floating Rate Capital Ltd. Form N-2 August 13, 2013 Table of Contents

As filed with the Securities and Exchange Commission on August 13, 2013.

Securities Act Registration No. 333-

Investment Company Act of 1940 File No. 814-00891

UNITED STATES

SECURITIES AND EXCHANGE COMMISSION

Washington, DC 20549

FORM N-2

Registration Statement under the Securities Act Of 1933

Post-Effective Amendment

Pre-Effective Amendment

PennantPark Floating Rate Capital Ltd.

(Exact name of Registrant as specified in its charter)

590 Madison Avenue

15th Floor

New York, NY 10022

(Address of Principal Executive Offices)

(212) 905-1000

(Registrant s Telephone Number, Including Area Code)

Arthur H. Penn

c/o PennantPark Floating Rate Capital Ltd.

590 Madison Avenue

15th Floor

New York, NY 10022

(Name and Address of Agent for Service)

Copies to:

Thomas Friedmann

David Harris

William Tuttle

Dechert LLP

1900 K Street, N.W.

Washington, DC 20006-1110

APPROXIMATE DATE OF PROPOSED PUBLIC OFFERING:

As may be practicable after the effective date of this Registration Statement.

If any securities being registered on this form will be offered on a delayed or continuous basis in reliance on Rule 415 under the Securities Act of 1933, other than securities offered in connection with a dividend reinvestment plan, check the following box. x

It is proposed that this filing will become effective (check appropriate box):

" when declared effective pursuant to section 8(c).

CALCULATION OF REGISTRATION FEE UNDER THE SECURITIES ACT OF 1933

		Proposed Maximum	Proposed Maximum			
	Amount Being	Offering Price	Aggregate	Amount of		
Title of Securities Being Registered	Registered	Per Unit	Offering Price(1)	Registration Fee ⁽¹⁾		
Common Stock, \$0.001 par value ⁽²⁾	\$	\$	\$	\$		
Preferred Stock, \$0.001 par value ⁽²⁾ Warrants ⁽²⁾ Subscription Rights ⁽³⁾		•	Ť	Ť		
Debt Securities ⁽⁴⁾ Total						
	\$	\$	\$ 800,000,000 ⁽⁵⁾	\$ 109,120(6)		

- (1) Estimated pursuant to Rule 457 solely for the purposes of determining the registration fee. The proposed maximum offering price per security will be determined, from time to time, by the Registrant in connection with the sale by the Registrant of the securities registered under this registration statement.
- (2) Subject to Note 5 below, there is being registered hereunder an indeterminate number of shares of common stock, preferred stock or warrants as may be sold, from time to time. Warrants represent rights to purchase common stock, preferred stock or debt securities.
- (3) Subject to Note 5 below, there is being registered hereunder an indeterminate number of subscription rights as may be sold, from time to time, representing rights to purchase common stock.
- (4) Subject to Note 5 below, there is being registered hereunder an indeterminate principal amount of debt securities as may be sold, from time to time. If any debt securities are issued at an original issue discount, then the offering price shall be in such greater principal amount as shall result in an aggregate price to investors not to exceed \$800,000,000.
- (5) In no event will the aggregate offering price of all securities issued from time to time pursuant to this registration statement exceed \$800,000,000.
- (6) Calculated pursuant to Rule 457(o) under the Securities Act of 1933, as amended. Pursuant to Rule 415(a)(6) under the Securities Act of 1933, as amended, this registration statement includes \$36,556,971 of unsold securities of the registrant that have been previously registered on the Registration Statement on Form N-2 (File No. 333-180084) originally filed by the registrant on March 14, 2012 and most recently declared effective on July 5, 2013 (the prior registration statement). A filing fee of \$4,189 was paid in connection with such unsold securities and is being offset against the total registration fee pursuant to Rule 457(p), resulting in a payment of \$104,931 in connection with the filing of this Registration Statement. Pursuant to Rule 415(a)(6), the offering of the unsold securities registered under the prior registration statement will be deemed terminated as of the effective date of this Registration Statement.

The Registrant hereby amends this Registration Statement on such date or dates as may be necessary to delay its effective date until the Registrant shall file a further amendment which specifically states that this Registration Statement shall thereafter become effective in accordance with Section 8(a) of the Securities Act of 1933 or until the Registration Statement shall become effective on such date as the Securities and Exchange Commission, acting pursuant to said Section 8(a), may determine.

The information in this prospectus is not complete and may be changed. We may not sell these securities until the registration statement filed with the Securities and Exchange Commission is effective. This prospectus is not an offer to sell these securities and is not soliciting an offer to buy these securities in any state where the offer and sale is not permitted.

Subject to Completion

PRELIMINARY PROSPECTUS

\$800,000,000

Common Stock

Preferred Stock

Warrants

Subscription Rights

Debt Securities

PennantPark Floating Rate Capital Ltd. is a closed-end, externally managed, non-diversified investment company that has elected to be treated as a business development company, or BDC, under the Investment Company Act of 1940, as amended, or the 1940 Act.

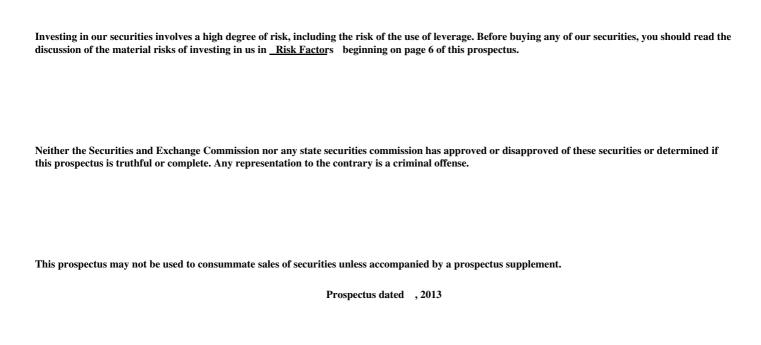
Our investment objectives are to generate current income and capital appreciation by investing primarily in Floating Rate Loans and other investments made to U.S. middle-market private companies. Floating Rate Loans or variable-rate investments pay interest at variable-rates, which are determined periodically, on the basis of a floating base lending rate such as the London Interbank Offered Rate, or LIBOR, with or without a floor plus a fixed spread. We can offer no assurances that we will achieve our investment objectives.

We are managed by PennantPark Investment Advisers, LLC. PennantPark Investment Administration, LLC provides the administrative services necessary for us to operate.

We may offer, from time to time, in one or more offerings or series, together or separately, up to \$800,000,000 of our common stock, preferred stock, warrants representing rights to purchase shares of our common stock, preferred stock or debt securities, subscription rights, or debt securities, which we refer to, collectively, as the securities. We may sell our securities through underwriters or dealers, at-the-market to or through a market maker into an existing trading market or otherwise directly to one or more purchasers or through agents or through a combination of methods of sale. The identities of such underwriters, dealers, market makers or agents, as the case may be, will be described in one or more supplements to this prospectus. The securities may be offered at prices and on terms to be described in one or more supplements to this prospectus. In the event we offer common stock, the offering price per share of our common stock exclusive of any underwriting commissions or discounts will not be less than the net asset value per share of our common stock at the time we make the offering except (1) in connection with a rights offering to our existing stockholders, (2) with the consent of the majority of our common stockholders and approval of our board of directors, or (3) under such circumstances as the Securities and Exchange Commission, or the SEC, may permit. See Risk Factors on page 6 and Sales of Common Stock Below Net Asset Value on page 39 of this prospectus for more information.

Our common stock has been approved for quotation on the NASDAQ Global Select Market under the symbol PFLT. The last reported closing price for our common stock on August 8, 2013 was \$14.02 per share, and our net asset value on June 30, 2013 was \$13.98 per share.

This prospectus and any accompanying prospectus supplement contain important information you should know before investing in our securities. Please read them before you invest in our securities and keep them for future reference. We file annual, quarterly and current reports, proxy statements and other information with the SEC. You may also obtain such information free of charge or make stockholder inquiries by contacting us in writing at 590 Madison Avenue, New York, NY 10022, by calling us collect at (212) 905-1000 or by visiting our website at www.pennantpark.com. The information on our website is not incorporated by reference into this prospectus. The SEC also maintains a website at www.sec.gov that contains such information free of charge.



You should rely only on the information contained in this prospectus and any accompanying prospectus supplement when considering whether to purchase any securities offered by this prospectus. We have not authorized anyone to provide you with additional information, or information different from that contained in this prospectus and any accompanying prospectus supplement. If anyone provides you with different or additional information, you should not rely on it. We are offering to sell and seeking offers to buy securities only in jurisdictions where offers are permitted. The information contained in or incorporated by reference in this prospectus and any accompanying prospectus supplement is accurate only as of the date of this prospectus or such prospectus supplement. We will update these documents to reflect material changes only as required by law. Our business, financial condition, results of operations and prospects may have changed since then.

TABLE OF CONTENTS

	Page
PROSPECTUS SUMMARY	1
FEES AND EXPENSES	4
RISK FACTORS	6
FORWARD-LOOKING STATEMENTS	22
<u>USE OF PROCEEDS</u>	23
SELECTED FINANCIAL DATA	24
MANAGEMENT S DISCUSSION AND ANALYSIS OF FINANCIAL CONDITION AND RESULTS OF OPERATIONS	26
SENIOR SECURITIES	37
PRICE RANGE OF COMMON STOCK	38
SALES OF COMMON STOCK BELOW NET ASSET VALUE	39
<u>DISTRIBUTIONS</u>	43
<u>BUSINESS</u>	44
INVESTMENT OBJECTIVES AND POLICIES	47
PORTFOLIO COMPANIES	53
<u>MANAGEMENT</u>	60
CONTROL PERSONS AND PRINCIPAL STOCKHOLDERS	65
CERTAIN RELATIONSHIPS AND TRANSACTIONS	67
DETERMINATION OF NET ASSET VALUE	73
<u>DIVIDEND REINVESTMENT PLAN</u>	75
DESCRIPTION OF OUR CAPITAL STOCK	76
DESCRIPTION OF OUR PREFERRED STOCK	80
DESCRIPTION OF OUR WARRANTS	81
DESCRIPTION OF OUR SUBSCRIPTION RIGHTS	82
DESCRIPTION OF OUR DEBT SECURITIES	83
REGULATION	93
BROKERAGE ALLOCATIONS AND OTHER PRACTICES	97
MATERIAL U.S. FEDERAL INCOME TAX CONSIDERATIONS	98
PLAN OF DISTRIBUTION	102
SUB-ADMINISTRATOR, CUSTODIAN, TRANSFER AGENT AND TRUSTEE	103
<u>LEGAL MATTERS</u>	103
INDEPENDENT REGISTERED PUBLIC ACCOUNTING FIRM	103
INDEX TO CONSOLIDATED FINANCIAL STATEMENTS	F-1
PART C OTHER INFORMATION	C-1
SIGNATURES	C-11

i

ABOUT THIS PROSPECTUS

This prospectus is part of a registration statement that we have filed with the SEC using the shelf registration process. Under the shelf registration process, we may offer from time to time up to \$800,000,000 of our common stock, preferred stock, warrants representing rights to purchase shares of our common stock, preferred stock or debt securities, subscription rights, or debt securities, on the terms to be determined at the time of the offering. We may sell our securities through underwriters or dealers, at-the-market to or through a market maker, into an existing trading market or otherwise directly to one or more purchasers or through agents or through a combination of methods of sale. The identities of such underwriters, dealers, market makers or agents, as the case may be, will be described in one or more supplements to this prospectus. The securities may be offered at prices and on terms described in one or more supplements to this prospectus. This prospectus provides you with a general description of the securities that we may offer. The information contained in this prospectus is accurate only as of the date on the front of this prospectus and our business, financial condition, results of operations and prospectus may have changed since that date. Each time we use this prospectus to offer securities, we will provide a prospectus supplement that will contain specific information about the terms of that offering. The prospectus supplement may also add, update or change information contained in this prospectus. Please carefully read this prospectus and any prospectus supplement, together with any exhibits, before you make an investment decision.

ii

PROSPECTUS SUMMARY

This summary highlights some of the information in this prospectus. It is not complete and may not contain all of the information that you may want to consider. References to our portfolio and investments include investments we make through any consolidated subsidiaries. Some of the statements in this prospectus constitute forward-looking statements, which apply to both us and any consolidated subsidiaries, as applicable, and relate to future events, future performance or future financial condition. The forward-looking statements involve risks and uncertainties on a consolidated basis and actual results could differ materially from those projected in the forward-looking statements for many reasons, including those factors discussed in Risk Factors and elsewhere in this prospectus. You should read carefully the more detailed information set forth under Risk Factors and the other information included in this prospectus. In this prospectus and any accompanying prospectus supplement, if any, except where the context suggests otherwise: the terms we, us, our and Company refer to PennantPark Floating Rate Capital Ltd. and its consolidated subsidiary; Funding I or our subsidiary refers to our consolidated subsidiary, PennantPark Floating Rate Funding I, LLC; PennantPark Investment Advisers or Investment Adviser refers to PennantPark Investment Administration or Administrator refers to PennantPark Investment Administration, LLC.

General Business of PennantPark Floating Rate Capital Ltd.

PennantPark Floating Rate Capital Ltd. is a BDC whose objectives are to generate current income and capital appreciation by investing primarily in Floating Rate Loans and other investments made to U.S. middle-market private companies.

We believe that Floating Rate Loans to U.S. middle-market private companies offer attractive risk adjusted returns due to a limited amount of capital available for such companies and the potential for rising interest rates. We use the term middle-market to refer to companies with annual revenues between \$50 million and \$1 billion. We may also invest in U.S. middle-market public companies that are thinly traded or have a small market-capitalization. Our investments are typically rated below investment grade. Securities rated below investment grade are often referred to as leveraged loans or high yield securities or junk bonds and are often higher risk compared to debt instruments that are rated above investment grade and have speculative characteristics. However, when compared to junk bonds and other non-investment grade debt, senior secured Floating Rate Loans typically have more robust capital-preserving qualities, such as historically lower default rates, than junk bonds, represent the senior source of capital in a borrower s capital structure and often have certain of the borrower s assets pledged as collateral. Our investments may have terms of three to ten years and are made to U.S. and, to a limited extent, non-U.S. corporations, partnerships and other business entities which operate in various industries and geographical regions.

Under normal market conditions, we generally expect that at least 80% of the value of our Managed Assets, which means our net assets plus any borrowings for investment purposes, will be invested in Floating Rate Loans and other investments bearing a variable rate of interest. We generally expect that senior secured loans, or first lien loans, will represent at least 65% of our overall portfolio. We also generally expect to invest up to 35% of our overall portfolio opportunistically in other types of investments, including second-lien, high yield, mezzanine and distressed debt securities and to a lesser extent equity investments. Our investment size may generally range between \$1 million and \$10 million, on average, although we expect that this investment size will vary proportionately with the size of our capital base.

Our investment activity depends on many factors, including the amount of debt and equity capital available to middle-market companies, the level of merger and acquisition activity for such companies, the general economic environment and the competitive environment for the types of investments we make. We have used, and expect to continue to use, our credit facility, as amended, or the Credit Facility, proceeds from the rotation of our portfolio and proceeds from public and private offerings of securities to finance our investment objectives.

Organization and Structure of PennantPark Floating Rate Capital Ltd.

PennantPark Floating Rate Capital Ltd., a Maryland corporation organized in October 2010, is a closed-end, externally managed, non-diversified investment company that has elected to be treated as a BDC under the 1940 Act. In addition, for federal income tax purposes we have elected to be treated, and intend to qualify annually, as a regulated investment company, or RIC, under the Internal Revenue Code of 1986, as amended, or the Code.

Our Investment Adviser and Administrator

We utilize the investing experience and contacts of PennantPark Investment Advisers in developing what we believe is an attractive and diversified portfolio. The senior investment professionals of the Investment Adviser have worked together for many years and average over 20 years of experience in the mezzanine lending, leveraged finance, distressed debt and private equity businesses. In addition, our senior investment professionals have been involved in originating, structuring, negotiating, managing and monitoring investments in each of these businesses across economic and market cycles. We believe this experience and history have resulted in a strong reputation with financial sponsors, management teams, investment bankers, attorneys and accountants, which provides us with access to substantial investment opportunities across the capital markets. Our Investment Adviser has a rigorous investment approach, which is based upon intensive financial analysis with a focus on capital preservation, diversification and active management. Since our Investment Adviser s inception in 2007, it has raised approximately \$1.8 billion in debt and equity capital and has invested approximately \$2.7 billion in 270 companies with approximately 120 different financial sponsors through its managed funds.

Our Administrator has experienced professionals with substantial backgrounds in finance and administration of registered investment companies. In addition to furnishing us with clerical, bookkeeping and record keeping services, the Administrator also oversees our financial records as well as the preparation of our reports to stockholders and reports filed with the SEC. The Administrator assists in the determination and publication of our net asset value, oversees the preparation and filing of our tax returns, and monitors the payment of our expenses as well as the performance of administrative and professional services rendered to us by others.

Furthermore, our Administrator provides, on our behalf, managerial assistance to those portfolio companies to which we are required to offer such assistance. See Risk Factors Risks Relating to our Business and Structure There are significant potential conflicts of interest which could impact our investment returns for more information.

1

Market Opportunity

We believe that the limited amount of capital available to the middle-market companies, coupled with the desire of these companies for flexible sources of capital, creates an attractive investment environment for us. From our perspective, middle market companies have faced difficulty raising debt capital in both the capital markets and private markets. As a result of the difficulties in the credit markets and fewer sources of capital for middle market companies, we see opportunities for improved risk-adjusted returns. Furthermore, we believe with a large pool of uninvested private equity capital seeking debt capital to complete transactions and a substantial supply of refinancing opportunities, there is an opportunity to attain appealing risk-adjusted returns with debt investments. See Business for more information.

Competitive Advantages

We believe that we have competitive advantages over other capital providers in middle-market companies, such as a management team with an average of over 20 years of experience, a disciplined investment approach with strong value orientation, an ability to source and evaluate transactions through our Investment Adviser's research capability and established network and flexible transaction structuring that allows for us to invest across the capital structure coupled with a longer investment horizon with an attractive publicly traded model. See Business for more information.

Competition

Our primary competitors provide financing to middle-market companies and include other BDCs, commercial and investment banks, commercial finance companies, collateralized loan obligation, or CLO, funds and, to the extent they provide an alternative form of financing, private equity funds. Additionally, alternative investment vehicles, such as hedge funds, frequently invest in middle-market companies. As a result, competition for investment opportunities in middle-market companies can be intense. However, we believe that there has been a reduction in the amount of debt capital available to middle-market companies since the downturn in the credit markets, which began in mid-2007. We believe this has resulted in a less competitive environment for making new investments.

Many of our competitors are substantially larger and have considerably greater financial, technical and marketing resources than we do. For example, we believe some competitors have a lower cost of funds and access to funding sources that are not available to us. In addition, some of our competitors have higher risk tolerances or different risk assessments, which could allow them to consider a wider variety of investments and establish more relationships than us. Furthermore, many of our competitors are not subject to the regulatory restrictions that the 1940 Act imposes on us as a BDC. See Risk Factors Risk Relating to our Business and Structure We operate in a highly competitive market for investment opportunities for more information.

Leverage

We expect to continue to use leverage to make investments. As a result, we may continue to be exposed to the risks associated with leverage. See Risk Factors Risks Relating to our Business and Structure for more information. We believe that our capital resources provide us with the flexibility to take advantage of market opportunities when they arise. See Management s Discussion and Analysis of Financial Condition and Results of Operations Liquidity and Capital Resources for more information.

Operating and Regulatory Structure

Our investment activities are managed by PennantPark Investment Advisers and supervised by our board of directors, a majority of whom are independent of us. Under our investment management agreement, or the Investment Management Agreement, we have agreed to pay our Investment Adviser an annual base management fee based on our average adjusted gross assets as well as an incentive fee based on our investment performance. See Certain Relationships and Transactions Investment Management Agreement for more information.

We have also entered into an administration agreement, or the Administration Agreement, with the Administrator. Under our Administration Agreement, we have agreed to reimburse the Administrator for our allocable portion of overhead and other expenses incurred by the Administrator in performing its obligations under our Administration Agreement, including rent and our allocable portion of the costs of compensation and related expenses of our Chief Compliance Officer, Chief Financial Officer and their respective staffs. See Certain Relationships and Transactions Administration Agreement for more information.

As a BDC, we are required to comply with certain regulatory requirements. Also, while we are permitted to finance investments using debt, our ability to use debt is limited in certain significant respects. See Regulation for more information. We have elected, and intend to qualify annually, to be treated for federal income tax purposes under the Code as a RIC. See Material U.S. Federal Income Tax Considerations for more information.

Use of Proceeds

We may use the net proceeds from selling securities pursuant to this prospectus to reduce our then-outstanding obligations under our Credit Facility, to invest in new or existing portfolio companies, to capitalize a subsidiary or for other general corporate or strategic purposes. Any supplements to this prospectus relating to an offering will more fully identify the use of the proceeds from such offering. See Use of Proceeds for information regarding our outstanding borrowings as of June 30, 2013, the corresponding interest rate charged on such borrowings as of that date and the length of time that it may take us to invest any proceeds in new or existing portfolio companies.

Recent Developments

In connection with our July 2013 public offering, we issued approximately 4.6 million shares (including underwriters overallotment option) of common stock at a public offering price of \$14.20 per share, raising approximately \$65.1 million in gross proceeds.

Dividends on Common Stock

We intend to continue our monthly distributions to our common stockholders. Our monthly distributions, if any, are determined by our board of directors. See Distributions and Price Range of Common Stock for more information.

Dividends on Preferred Stock

We may issue preferred stock from time to time, although we have no immediate intention to do so. Any such preferred stock will be a senior security for purposes of the 1940 Act and, accordingly, subject to the leverage test under that Act. If we issue shares of preferred stock, holders of such preferred stock will be entitled to receive cash dividends at an annual rate that will be fixed or will vary for the successive dividend periods for each series. In general, the dividend periods for fixed rate preferred stock can range from weekly to quarterly and is subject to extension. The dividend rate could be variable and determined for each dividend period. See Risk Factors Risks Relating To Our Business and Structure for more information.

Dividend Reinvestment Plan

We have adopted an opt-out dividend reinvestment plan that provides for reinvestment of our distributions on behalf of our stockholders unless a stockholder elects to receive cash. As a result, if our board of directors authorizes, and we declare, a cash distribution, then our stockholders who have not opted out of our dividend reinvestment plan will have their cash distributions automatically reinvested in additional shares of our common stock rather than receiving the cash distribution. Registered stockholders must notify our transfer agent in writing if they wish to opt-out of the dividend reinvestment plan. See Dividend Reinvestment Plan for more information.

Plan of Distribution

We may offer, from time to time, up to \$800 million of our securities, on terms to be determined at the time of each such offering and set forth in a supplement to this prospectus.

Securities may be offered at prices and on terms described in one or more supplements to this prospectus. We may sell our securities through underwriters or dealers, at-the-market to or through a market maker, into an existing trading market or otherwise directly to one or more purchasers or through agents or through a combination of methods of sale. The supplement to this prospectus relating to the offering will identify any agents or underwriters involved in the sale of our securities, and will set forth any applicable purchase price, fee and commission or discount arrangement or the basis upon which such amount may be calculated. In compliance with the guidelines of the Financial Industry Regulatory Authority, Inc., or FINRA, the compensation to the underwriters or dealers in connection with the sale of our securities pursuant to this prospectus and the accompanying supplement to this prospectus may not exceed 8% of the aggregate offering price of the securities as set forth on the cover page of the supplement to this prospectus.

We may not sell securities pursuant to this prospectus without delivering a prospectus supplement describing the terms of the particular securities to be offered and the method of the offering of such securities. See Plan of Distribution for more information.

Our Corporate Information

Our administrative and principal executive offices are located at 590 Madison Avenue, 15th Floor, New York, NY 10022. Our common stock is quoted on the NASDAQ Global Select Market under the symbol PFLT. Our phone number is (212) 905-1000, and our Internet website address is www.pennantpark.com. Information contained on our website is not incorporated by reference into this prospectus or any supplements to this prospectus, and you should not consider information contained on our website to be part of this prospectus or any supplements to this prospectus. We file periodic reports, proxy statements and other

information with the SEC. You may read and copy the materials that we file with the SEC at the SEC s Public Reference Room at 100 F Street, N.E., Washington, D.C. 20549. You may obtain information on the operation of the Public Reference Room by calling the SEC at 1-800-SEC-0330. In addition, the SEC maintains an internet site at www.sec.gov that contains material that we file with the SEC on the EDGAR Database.

3

FEES AND EXPENSES

The following table will assist you in understanding the various costs and expenses that an investor in shares of our common stock will bear directly or indirectly. However, we caution you that some of the percentages indicated in the table below are estimates and may vary. The following table should not be considered a representation of our future expenses. Actual expenses may be greater or less than shown. Except where the context suggests otherwise, whenever this prospectus contains a reference to fees or expenses paid by you or us or that we will pay, stockholders will indirectly bear such fees or expenses as investors in us.

Stock	cholder transaction expenses (as a percentage of offering price)	
Sales	load	%(1)
Offeri	ing expenses	
Total	stockholder expenses	% (2)
		%
Estim	nated annual expenses (as a percentage of average net assets attributable to common shares) ⁽³⁾	
Mana	gement fees	1.56 %(4)
Incent	tive fees	
Intere	est on borrowed funds	1.19 % ⁽⁵⁾
Other	expenses	1.36 %(6)
		1.25 % ⁽⁷⁾
Total	estimated annual expenses	5.36 %(8)
(1)	In the event that the securities to which this prospectus relates are sold to or through underwriters or agents, a corresponding prospectus suppl disclose the applicable sales load.	ement will
(2)	The related prospectus supplement will disclose the estimated amount of offering expenses, the offering price and the offering expenses borne percentage of the offering price.	by us as a

- (3) Net assets attributable to common shares equals average net assets as of June 30, 2013, adjusted for the net proceeds of \$64.4 million issued in connection with our July 2013 offering (including the underwriters over allotment that was exercised).
- (4) The contractual management fee is calculated at an annual rate of 1.00% of our average adjusted gross assets on June 30, 2013. See Certain Relationships and Transactions Investment Management Agreement for more information.
- The portion of incentive fees paid with respect to net investment income is based on actual amounts incurred and payable under our Investment Management Agreement during the three months ended June 30, 2013, annualized for a full year. Such incentive fees are based on performance, vary from year to year and are not paid unless our performance exceeds specified thresholds. Incentive fees in respect of net investment income do not include incentive fees in respect of net capital gains. The portion of our incentive fee paid in respect of net capital gains is determined and payable in arrears as of the end of each calendar year (or upon termination of the Investment Management Agreement, as of the termination date) and equals 20.0% of our realized capital gains, if any, on a cumulative basis from inception through the end of each calendar year, computed net of all realized capital losses and unrealized capital depreciation on a cumulative basis, less the aggregate amount of any previously paid capital gain incentive fees. As of June 30, 2013, our cumulative realized gains exceeded our cumulative unrealized capital gains and losses, thus, we have an accrued payable for capital gains incentive fee of \$0.3 million in accordance with U.S. generally accepted accounting principles, or GAAP. Accordingly, presented above, Incentive fees include the capital gains incentive fee accrual under GAAP and does not include an accrual for capital gains incentive fee payable under our Investment Management Agreement as of June 30, 2013. As we cannot predict our future net investment income or capital gains, the incentive fee paid in future periods, if any, may be substantially different than the fee accrued as of June 30, 2013. For more detailed information about the incentive fee, please see Certain Relationships and Transactions Investment Management Agreement for more information.
- As of June 30, 2013, we had \$85.6 million in borrowings outstanding under our \$125 million Credit Facility. We may use proceeds of an offering of securities under this registration statement to repay outstanding obligations under our Credit Facility. After completing any such offering, we may continue to borrow under our Credit Facility to finance our investment objectives. We have estimated the annual interest expense on borrowed funds, which includes actual (unannualized) amendment costs incurred in connection with amending our Credit Facility, and caution you that our actual interest expense will depend on prevailing interest rates and our rate of borrowing, which may be substantially higher than the estimate provided in this table. See Risk Factors Risks Relating To Our Business and Structure We currently use borrowed funds to make investments and are exposed to the typical risks associated with leverage for more information.
- (7) Other expenses includes our general and administrative expenses, professional fees, directors fees, insurance costs, expenses of our dividend reinvestment plan and the expenses of the Investment Adviser reimbursable under our Investment Management Agreement and of the Administrator reimbursable under our Administration Agreement. Such expenses are based on actual other expenses for the three months ended June 30, 2013 annualized for a full year. See the Consolidated Statement of Operations in our Consolidated Financial Statements.
- Total estimated annual expenses as a percentage of average net assets attributable to common shares, to the extent we borrow money to make investments, are higher than the total estimated annual expenses percentage would be for a company that is not leveraged. We may borrow money to leverage our net assets and increase our total assets. The SEC requires that the total estimated annual expenses percentage be calculated as a percentage of average net assets (defined as total assets less indebtedness) rather than total assets, which include assets that have been funded with borrowed money. For a presentation and calculation of total estimated annual expenses based on average total assets, see page 28 of this prospectus.

4

Example

The following example illustrates the projected dollar amount of total cumulative expenses that you would pay on a \$1,000 hypothetical investment in common shares, assuming (1) a 3.00% sales load (underwriting discounts and commissions) and offering expenses totaling 0.46%, (2) total net annual expenses of 4.17% of average net assets attributable to common shares as set forth in the table above (other than performance-based incentive fees) and (3) a 5% annual return.

	1 y	ear	3 :	years	5 3	ears	10	years
You would pay the following expenses on a \$1,000 common stock investment, assuming a 5% annual return(1)	\$	75	\$	157	\$	240	\$	454
You would pay the following expenses on a \$1,000 common stock investment, assuming a 5% annual return(2)	\$	84	\$	184	\$	283	\$	529

- (1) Assumes that we will not realize any capital gains computed net of all realized capital losses and unrealized capital appreciation and depreciation.
- (2) Assumes no unrealized capital appreciation or depreciation and 5% annual return resulting entirely from net realized capital gains (and therefore subject to the capital gains incentive fee).

This example and the expenses in the table above should not be considered a representation of our future expenses. Actual expenses may be greater or less than those assumed. The table above is provided to assist you in understanding the various costs and expenses that an investor in our common stock will bear directly or indirectly. While the example assumes, as required by the SEC, a 5% annual return, our performance will vary and may result in a return greater or less than 5%. If we were to earn an annual return of less than 5% on net investment income, the incentive fee under our Investment Management Agreement would not be earned or payable. If we were to earn any amount on net realized gains from our inception to date, our expenses, and returns to investors, would be higher. The example assumes that all dividends and distributions are reinvested at net asset value. Under certain circumstances, reinvestment of dividends and distributions under our dividend reinvestment plan may occur at a price per share that differs from net asset value. See Distributions for more information.

5

RISK FACTORS

Before you invest in our securities, you should be aware of various risks, including those described below. You should carefully consider these risk factors, together with all of the other information included in this prospectus and the accompanying prospectus supplement, if any, before you decide whether to make an investment in our securities. The risks set out below are not the only risks we face. Additional risks and uncertainties not currently known to us or that we currently deem to be immaterial also may materially adversely affect our business, financial condition and/or operating results. If any of the following events occur, our business, financial condition and results of operations could be materially adversely affected. In such case, our net asset value and the trading price of our common stock could decline or the value of our preferred stock, warrants, subscription rights or debt securities, may decline, and you may lose all or part of your investment.

RISKS RELATING TO OUR BUSINESS AND STRUCTURE

Global capital markets could enter a period of severe disruption and instability. These market conditions have historically and could again have a material adverse effect on debt and equity capital markets in the United States, which could have a materially negative impact on our business, financial condition and results of operations.

The U.S. capital markets have experienced a period of disruption characterized by the freezing of credit, a lack of liquidity in the debt capital markets, significant losses in the principal value of investments, the re-pricing of credit risk in the broadly syndicated credit market and the failure of major financial institutions. During this period of disruption, general economic conditions deteriorated with material and adverse consequences for the broader financial and credit markets, and the availability of debt and equity capital for the market as a whole, and financial services firms in particular, was reduced significantly. These conditions may reoccur for a prolonged period of time or materially worsen in the future. We may in the future have difficulty accessing debt and equity capital, and a severe disruption in the global financial markets, deterioration in credit and financing conditions or uncertainty regarding U.S. government spending and deficit levels, including the U.S. government spending cuts that took effect March 1, 2013, could have a material adverse effect on our business, financial condition and results of operations.

Volatility or a prolonged disruption in the credit markets could materially damage our business.

We are required to record our assets at fair value, as determined in good faith by our board of directors in accordance with our valuation policy. As a result, volatility in the capital markets may materially adversely affect our valuations and our net asset value, even if we intend to hold investments to maturity. Volatility or dislocation in the capital markets may depress our stock price below our net asset value per share and create a challenging environment in which to raise debt and equity capital. As a BDC, we are generally not able to issue additional shares of our common stock at a price less than our net asset value without first obtaining approval for such issuance from our stockholders and our independent directors. Additionally, our ability to incur indebtedness is limited by our asset coverage, as defined in the 1940 Act, which we refer to as the asset coverage ratio. Declining portfolio values negatively impact our ability to borrow additional funds under our Credit Facility because our net asset value is reduced for purposes of the asset coverage ratio. If the fair value of our assets declines substantially, we may fail to maintain the asset coverage ratio stipulated by the 1940 Act, which could, in turn, cause us to lose our status as a BDC and materially impair our business operations. A protracted disruption in the credit markets could also materially decrease demand for our investments.

The significant disruption in the capital markets experienced in the past may in the future have a negative effect on the valuations of our investments and on the potential for liquidity events involving our investments. The debt capital that will be available to us may be at a higher cost and/or on less favorable terms and conditions than those currently in effect. If our financing costs increase and we have no increase in interest income, then our net investment income will decrease. A prolonged inability to raise capital may require us to reduce the volume of loans we originate and could have a material adverse impact on our business, financial condition or results of operations. This may also increase the probability that other structural risks negatively impact us. These situations may arise due to circumstances that we may be unable to control, such as a protracted disruption in the credit markets, a severe decline in the value of the U.S. dollar, a sharp economic downturn or an operational problem that affects third parties or us, and could materially damage our business, financial condition or results of operations.

Any unrealized losses we experience on our investment portfolio may be an indication of future realized losses, which could reduce our income available for distribution.

As a BDC, we are required to carry our investments at fair value, which is derived from a market value or, if no market value is ascertainable or if market value does not reflect the fair value of such investment in the bona fide determination of our board of directors, then we carry our investments at fair value as determined in good faith by or under the direction of our board of directors. Decreases in the market values or fair values of our investments are recorded as unrealized depreciation or loss. Unrealized losses of any given portfolio company could be an indication of such company s inability in the future to meet its repayment obligations to us. If the fair value of our portfolio companies reflects future realized losses, this would ultimately result in reductions of our income available for distribution in future periods and could materially harm our results of operations and cause a material decline in the value of our publicly traded common stock.

Following periods of volatility in the market price of a company s securities, securities class action litigation has often been brought against that company.

If our stock price fluctuates significantly, we may be the target of securities litigation in the future. Securities litigation could result in substantial costs and divert management statention and resources from our business and cause a material adverse effect on our business, financial condition or results of operations.

Our borrowers may default on their payments, which may have a materially negative effect on our financial performance.

Our primary business exposes us to credit risk, and the quality of our portfolio has a significant impact on our earnings. Credit risk is a component of our valuation of our portfolio companies. Negative credit events will lead to a decrease in the fair value of our portfolio companies.

In addition, current market conditions have affected consumer confidence levels, which may harm the business of our portfolio companies and result in adverse changes in payment patterns. If interest rates rise, some of our portfolio companies may not be able to pay the escalating interest on our loans and may default. Increased delinquencies and default rates would negatively impact our results of operations. Deterioration in the quality of our credit portfolio could have a material adverse effect on our business, financial condition and results of operations.

We make long-term loans and debt investments, which may involve a high degree of repayment risk. We invest in companies that may have limited financial resources, may be highly leveraged and may be unable to obtain financing from traditional sources. Accordingly, a general economic downturn or severe tightening in the credit markets could materially impact the ability of our borrowers to repay their loans, which could significantly damage our business. Numerous other factors may affect a borrower s ability to repay its loan, including the failure to meet its business plan or a downturn in its industry. A portfolio company s failure to satisfy financial or operating covenants imposed by us or other lenders could lead to defaults and, potentially, termination of its loans or foreclosure on the secured assets. This could trigger cross-defaults under other agreements and jeopardize our portfolio company s ability to meet its obligations under the loans or debt investments that we hold. In addition, our portfolio companies may have, or may be permitted to incur, other debt that ranks senior to or equally with our securities. This means that payments on such senior-ranking securities may have to be made before we receive any payments on our subordinated loans or debt investments. Deterioration in a borrower s financial condition and prospects may be accompanied by deterioration in any related collateral and may have a material adverse effect on our financial condition and results of operations.

We are dependent upon our Investment Adviser's key personnel for our future success, and if we are or our Investment Adviser is unable to hire and retain qualified personnel or if we lose any member of our management team, our ability to achieve our investment objectives could be significantly harmed.

We depend on the diligence, skill and network of business contacts of the investment professionals of our Investment Adviser. We also depend, to a significant extent, on PennantPark Investment Advisers access to the investment information and deal flow generated by these investment professionals and any others that may be hired by PennantPark Investment Advisers. Managers of the Investment Adviser evaluate, negotiate, structure, close and monitor our investments. Our future success depends on the continued service of management personnel of our Investment Adviser. The departure of managers of PennantPark Investment Advisers could have a material adverse effect on our ability to achieve our investment objectives. In addition, we can offer no assurance that PennantPark Investment Advisers will remain our Investment Adviser. The Investment Adviser has the right, under the Investment Management Agreement, to resign at any time upon 60 days written notice, whether we have found a replacement or not.

Our financial condition and results of operation depend on our ability to manage future growth effectively.

Our ability to achieve our investment objectives depends on our ability to grow, which depends, in turn, on our Investment Adviser's ability to identify, invest in and monitor companies that meet our investment criteria. Accomplishing this result on a cost-effective basis is largely a function of our Investment Adviser's structuring of the investment process, its ability to provide competent, attentive and efficient services to us and our access to financing on acceptable terms. The management team of PennantPark Investment Advisers has substantial responsibilities under the Investment Management Agreement. In order to grow, our Investment Adviser will need to hire, train, supervise and manage new employees. However, we can offer no assurance that any such employees will contribute effectively to the work of the Investment Adviser. We caution you that the principals of the Investment Adviser or Administrator may also be called upon to provide and currently do provide managerial assistance to portfolio companies and other investment vehicles, including other BDCs, which are managed by the Investment Adviser. Such demands on their time may distract them or slow our rate of investment. Any failure to manage our future growth effectively could have a material adverse effect on our business, financial condition and results of operations.

We operate in a highly competitive market for investment opportunities.

A number of entities compete with us to make the types of investments that we make in middle-market companies. We compete with public and private funds, including other BDCs, commercial and investment banks, commercial financing companies, CLO funds and, to the extent they provide an alternative form of financing, private equity funds. Additionally, alternative investment vehicles, such as hedge funds, also invest in middle-market companies. As a result, competition for investment opportunities at middle-market companies can be intense. Many of our potential competitors are substantially larger and have considerably greater financial, technical and marketing resources than we do. For example, we believe some competitors have a lower cost of funds and access to funding sources that are not available to us. In addition, some of our competitors have higher risk tolerances or different risk assessments, which could allow them to consider a wider variety of investments and establish more relationships than us. Furthermore, many of our competitors are not subject to the regulatory restrictions that the 1940 Act imposes on us as a BDC. We cannot assure you that the competitive pressures we face will not have a material adverse effect on our business, financial condition and results of operations. Also, as a result of this competition, we may not be able to take advantage of attractive investment opportunities from time to time, and we can offer no assurance that we will be able to identify and make investments that are consistent with our investment objectives.

Participants in our industry compete on several factors, including price, flexibility in transaction structuring, customer service, reputation, market knowledge and speed in decision-making. We do not seek to compete primarily based on the interest rates we offer, and we believe that some of our competitors may make loans with interest rates that are lower than the rates we offer. We may lose investment opportunities if we do not match our competitors pricing, terms and structure. However, if we match our competitors pricing, terms and structure, we may experience decreased net interest income and increased risk of credit loss.

We may not replicate the historical performance of other investment companies with which our investment professionals have been affiliated.

The 1940 Act imposes numerous constraints on the investment activities of BDCs. For example, BDCs are required to invest at least 70% of their total assets primarily in securities of U.S. private companies or thinly traded public companies (public companies with a market capitalization of less than \$250 million), cash, cash equivalents, U.S. government securities and high-quality debt investments that mature in one year or less. These constraints may hinder the Investment Adviser's ability to take advantage of attractive investment opportunities and to achieve our investment objectives. Current market conditions and the depressed economic cycle present significant challenges to us that have not been present in recent years, if ever. In addition, the investment philosophy and techniques used by the Investment Adviser may differ from those used by other investment companies advised by the Investment Adviser. Accordingly, we can offer no assurance that we will replicate the historical performance of other investment companies with which our investment professionals have been affiliated, and we caution that our investment returns could be substantially lower than the returns achieved by such other companies.

Any failure on our part to maintain our status as a business development company would reduce our operating flexibility.

If we do not remain a BDC, we might be regulated as a closed-end investment company under the 1940 Act, which would subject us to substantially more regulatory restrictions under the 1940 Act and correspondingly decrease our operating flexibility, which could have a material adverse effect on our business, financial condition and results of operations.

Loss of RIC tax status would substantially reduce net assets and income available for debt service and dividends.

We have operated and continue to operate so as to maintain our election to be taxed as a RIC under Subchapter M of the Code. If we meet source of income, quarterly asset diversification, and distribution requirements, we generally will not be subject to corporate-level income taxation on income we timely distribute, or deem to distribute, to our stockholders as dividends. We would cease to qualify for such tax treatment if we were unable to comply with these requirements. In addition, we may have difficulty meeting the requirement to make distributions to our stockholders because in certain cases we may recognize income before or without receiving cash representing such income. If we fail to qualify as a RIC, we will have to pay corporate-level taxes on all of our income whether or not we distribute it, which would substantially reduce the amount of income available for debt service as well as reduce and/or affect the character and amount of our distributions to our stockholders. Even if we qualify as a RIC, we generally will be subject to an excise tax if we do not distribute an amount at least equal to the sum of (1) 98% of our net ordinary income (for the calendar year) plus (2) 98.2% of the sum of our net realized capital gains (during each 12-month period ending on October 31). We generally will be required to pay an excise tax on amounts carried over and distributed to stockholders in the next year equal to 4% of the undistributed amount.

We may have difficulty paying our required distributions if we recognize income before or without receiving cash representing such income.

For federal income tax purposes, we include in income certain amounts that we have not yet received in cash, such as original issue discount, or OID, or contractual payment-in-kind, or PIK, interest, which represents interest added to the loan balance and due at the end of the loan term. OID, which could be significant relative to our overall investment assets, and increases in loan balances as a result of PIK interest will be included in income before we receive any corresponding cash payments. We also may be required to include in income certain other amounts that we will not receive in cash.

The part of the incentive fee payable by us that relates to our net investment income is computed and paid on income that may include interest that has been accrued but not yet received in cash. If a portfolio company defaults on a loan that is structured to provide accrued interest, it is possible that accrued interest previously used in the calculation of the incentive fee will become uncollectible.

In some cases we may recognize income before or without receiving cash representing such income. As a result, we may have difficulty meeting the tax requirement to distribute at least 90% of the sum of our ordinary income and realized net short-term capital gains, if any, to obtain RIC tax benefits. Accordingly, we may have to sell some of our investments at times we would not consider advantageous, raise additional debt or equity capital or reduce new investment originations to meet these distribution requirements, which could have a material adverse effect on our business, financial condition and results of operations. If we are not able to obtain cash from other sources, we may fail to qualify for RIC tax benefits and thus be subject to corporate level income tax.

8

Because we intend to distribute substantially all of our income to our stockholders to maintain our status as a RIC, we will need to raise additional capital to finance our growth. If funds are not available to us, we may need to curtail new investments, and our common stock value could decline.

In order to satisfy the requirements applicable to a RIC, we intend to distribute to our stockholders substantially all of our net ordinary income and net capital gains except for certain net long-term capital gains, some or all of which we may retain, pay applicable income taxes with respect thereto and elect to treat as deemed distributions to our stockholders. As a BDC, we generally are required to meet an asset coverage ratio of total assets to total senior securities, which includes all of our borrowings, and any preferred stock we may issue in the future. This requirement limits the amount we may borrow. If the value of our assets declines, we may be unable to satisfy this test. If that happens, we may be required to sell a portion of our investments or sell additional common stock and, depending on the nature of our leverage, to repay a portion of our indebtedness at a time when such sales and repayments may be disadvantageous. In addition, the issuance of additional securities could dilute the percentage ownership of our current stockholders in us.

We will be partially dependent on our subsidiary Funding I for cash distributions to enable us to meet the RIC distribution requirements. Funding I may be limited by its covenants from making certain distributions to us that may be necessary to maintain our status as a RIC. We may have to request a waiver of these covenant s restrictions for Funding I to make certain distributions to maintain our RIC status. We cannot assure you that Funding I will be granted such a waivers and if Funding I is unable to obtain a waiver, compliance with the covenants may result in a corporate-level income tax on us.

Regulations governing our operation as a business development company will affect our ability to, and the way in which we, raise additional capital.

Our business requires a substantial amount of capital. We may acquire additional capital from the issuance of additional senior securities or other indebtedness, the issuance of additional shares of our common stock, the issuance of warrants or subscription rights to purchase certain of our securities, or from securitization transactions. However, we may not be able to raise additional capital in the future on favorable terms or at all. We may issue additional debt securities or preferred securities, which we refer to collectively as senior securities, and we may borrow money from banks, or other financial institutions, up to the maximum amount permitted by the 1940 Act. The 1940 Act permits us to issue senior securities or incur indebtedness only in amounts permissable under the asset coverage definition under the 1940 Act. Our ability to pay dividends or issue additional senior securities would be restricted if our asset coverage were not met. If the value of our assets declines, we may be unable to satisfy this test. If that happens, we may be required to liquidate a portion of our investments and repay a portion of our indebtedness at a time when such sales may be disadvantageous, which could materially damage our business.

Senior Securities. As a result of issuing senior securities, we are exposed to typical risks associated with leverage, including an increased risk of loss. If we issue preferred securities, they would rank senior to common stock in our capital structure. Preferred stockholders would have separate voting rights and may have rights, preferences or privileges more favorable than those of holders of our common stock. Furthermore, the issuance of preferred securities could have the effect of delaying, deferring or preventing a transaction or a change of control that might involve a premium price for our common stockholders or otherwise be in your best interest. Our senior securities may include conversion features that cause them to bear risks more closely associated with an investment in our common stock.

Additional Common Stock. Our board of directors may decide to issue common stock to finance our operations rather than issuing debt or other senior securities. As a BDC, we are generally not able to issue our common stock at a price below net asset value without first obtaining required approvals from our stockholders and our board of directors. Also, subject to the requirements of the 1940 Act, we may issue rights to acquire our common stock at a price below the current net asset value of the common stock if our board of directors determines that such sale is in our best interests and the best interests of our common stockholders. In any such case, the price at which our securities are to be issued and sold may not be less than a price, that in the determination of our board of directors, closely approximates the market value of such securities. We will not offer transferable subscription rights to our stockholders at a price equivalent to less than the then current net asset value per share of common stock, excluding underwriting commissions, unless we file a post-effective amendment that is declared effective by the SEC with respect to such issuance and the common stock to be purchased in connection with such rights represents no more than one-third of our outstanding common stock at the time such rights are issued. In addition, we note that for us to file a post-effective amendment on Form N-2, we must then be qualified to register our securities under the requirements of Form S-3. We may actually issue shares above or below a future net asset value. If we raise additional funds by issuing more common stock or warrants or senior securities convertible into, or exchangeable for, our common stock, the percentage ownership of our common stockholders at that time would decrease, and our common stockholders may experience voting dilution.

Securitization. In addition to issuing securities to raise capital as described above, we anticipate that in the future, as market conditions permit, we may securitize our loans to generate cash for funding new investments. To securitize loans, we may create a wholly-owned subsidiary, contribute a pool of loans to the subsidiary and have the subsidiary issue primarily investment grade debt securities to purchasers who we would expect to be willing to accept a substantially lower interest rate than the loans earn. Even though we expect the pool of loans that we contribute to any such securitization vehicle to be rated below investment grade, because the securitization vehicle s portfolio of loans would secure all of the debt issued by such vehicle, a portion of such debt may be rated investment grade, subject in each case to market conditions that may require such portion of the debt to be over collateralized and various other restrictions. If applicable accounting pronouncements or SEC staff guidance requires us to consolidate the securitization vehicle s financial statements with our financial statements any debt issued by it would be generally treated as if it were issued by us for purposes of the asset coverage ratio applicable to us. In such case, we would expect to retain all or a portion of the equity and/or subordinated notes in the securitization vehicle. Our retained equity would be exposed to any losses on the portfolio of loans before any of the debt securities would be exposed to such losses. Accordingly, if the pool

of loans experienced a low level of losses due to defaults, we would earn an incremental amount of income on our retained equity but we would be exposed, up to the amount of equity we retained, to that proportion of any losses we would have experienced if we had continued to hold the loans in our portfolio. We may hold subordinated debentures in any such securitization vehicle and, if so, we would not consider such securities to be senior securities. An inability to successfully securitize our loan portfolio could limit our ability to grow our business and fully execute our business strategy and adversely affect our earnings, if any. Moreover, the successful securitization of a portion of our loan portfolio might expose us to losses as the residual loans in which we do not sell interests will tend to be those that are riskier and less liquid.

9

We currently use borrowed funds to make investments and are exposed to the typical risks associated with leverage.

Because we borrow funds, through Funding I, to make investments we are exposed to increased risk of loss due to our use of debt to make investments. A decrease in the value of our investments will have a greater negative impact on the net asset value attributable to our common stock than it would if we did not use debt. Our ability to pay distributions is restricted when our asset coverage ratio, is not met, and any amounts that we use to service our indebtedness are not available for distribution to our common stockholders.

Our current debt is governed by the terms of the Credit Facility and may in the future be governed by an indenture or other instrument containing covenants restricting our operating flexibility. We, and indirectly our stockholders, bear the cost of issuing and servicing debt. Any convertible or exchangeable securities that we issue in the future may have rights, preferences and privileges more favorable than those of our common stock.

Funding I may fail to meet certain asset coverage tests, which would have an adverse effect on the timing of payments to us, or otherwise fail to satisfy various covenants.

Under the documents governing the Credit Facility, there are two coverage tests applicable to Funding I. For example, the income coverage test compares the amount of interest received on the portfolio loans held by Funding I to the amount of interest payable to the Lender and certain other expenses. To meet this test, the aggregate amount of interest received on the portfolio loans must equal at least 125% of the interest payable in respect to the Lender and other parties. If these coverage tests are not satisfied on any date on which compliance is measured, Funding I will be required to apply any available funds to the repayment of principal under the Credit Facility to the extent necessary to satisfy the applicable coverage tests.

In addition to the applicable asset coverage test that restricts our ability to borrow under Funding I s Credit Facility, the various covenants which, if not complied with, could accelerate repayment under the Credit Facility, thereby materially and adversely affecting our liquidity, financial condition and results of operations. Funding I s borrowings under the Credit Facility are collateralized by the assets in Funding I s investment portfolio. The agreements governing the Credit Facility require Funding I to comply with certain financial and operational covenants. These covenants include:

A requirement to retain our status as a BDC;

A requirement to maintain a minimum amount of stockholder s equity; and

A requirement that our outstanding borrowings under the Credit Facility not exceed a certain percentage of the values of our portfolio companies. Our continued compliance with these covenants depends on many factors, some of which are beyond our control. A material decrease in our net asset value in connection with additional borrowings could result in an inability to comply with our obligation to restrict the level of indebtedness that we are able to incur in relation to the value of our assets or to maintain a minimum level of stockholders equity. This could have a material adverse effect on our operations, as it would reduce availability under the Credit Facility and could trigger mandatory pre-payment obligations under the terms of the Credit Facility.

${\it If we incur additional debt, it could increase the risk of investing in our shares.}$

We have indebtedness outstanding pursuant to our Credit Facility and expect in the future to borrow additional amounts under our Credit Facility and, subject to market availability and satisfaction of certain conditions, to increase the size of our Credit Facility. Lenders have fixed dollar claims on our assets that have priority over the claims of our common stockholders or preferred stockholders, if any, and we have granted a security interest in Funding I s assets in connection with our Credit Facility borrowings. In the case of a liquidation event, those lenders would receive proceeds before our stockholders. Any future debt issuance will increase our leverage and may be subordinate to our Credit Facility. In addition, borrowings or debt issuances, also known as leverage, magnify the potential for gain or loss on amounts invested and, therefore, increase the risk associated with investing in our securities. Leverage is generally considered a speculative investment technique. If the value of our assets decreases, leveraging would cause the net asset value attributable to our common stock to decline more than it otherwise would have had we not utilized leverage. Similarly, any decrease in our revenue would cause our net income to decline more than it would have had we not borrowed funds and could negatively affect our ability to make distributions on our common or preferred stock. Our ability to service any debt that we incur depends largely on our financial performance and is subject to prevailing economic conditions and competitive pressures.

As of June 30, 2013, we had outstanding borrowings of \$85.6 million under our Credit Facility with an annual interest rate of 2.20% exclusive of the fees on the undrawn commitment of 0.375%. Accordingly, to cover the annual interest on our borrowings outstanding at June 30, 2013, at the then current rate, we would have to receive an annual yield of at least 0.72%. This example is for illustrative purposes only, and actual interest rates on our Credit Facility or any future borrowings are likely to fluctuate. The costs associated with our borrowings, including any increase in the management fee payable to our Investment Adviser, are and will be borne by our common stockholders.

The following table is designed to illustrate the effect on return to a holder of our common stock of the leverage created by our use of borrowing at June 30, 2013 of 33% of total assets (including such borrowed funds), at a weighted average rate at the time of 2.20%, and assuming hypothetical annual returns on our portfolio

of minus 10 to plus 10 percent. The table also assumes that we will maintain a constant level and weighted average rate of leverage. The amount of leverage and cost of borrowing that we use will vary from time to time. As can be seen, leverage generally increases the return to stockholders when the portfolio return is positive and decreases return when the portfolio return is negative. Actual returns may be greater or less than those appearing in the table.

Assumed return on portfolio (net of expenses) ⁽¹⁾	(10.0)%	(5.0)%		5.0%	10.0%
Corresponding return to common stockholders ⁽²⁾	(19.6)%	(10.4)%	(1.3)%	7.8%	17.0%

- (1) The assumed portfolio return is required by regulation of the SEC and is not a prediction of, and does not represent, our projected or actual performance.
- (2) In order to compute the corresponding return to common stockholders, the assumed return on portfolio is multiplied by the total value of our assets at the beginning of the period to obtain an assumed return to us. From this amount, all interest expense expected to be accrued during the period is subtracted to determine the return available to stockholders. The return available to stockholders is then divided by the total value of our net assets as of the beginning of the period to determine the corresponding return to common stockholders.

10

We are exposed to risks associated with changes in interest rates that may affect our cost of capital and net investment income.

Since we borrow money to make investments, our net investment income depends, in part, upon the difference between the rate at which we borrow funds and the rate at which we invest those funds. As a result, we can offer no assurance that a significant change in market interest rates will not have a material adverse effect on our net investment income. In periods of rising interest rates, our cost of funds will increase, which could reduce our net investment income. We may use interest rate risk management techniques, such as total return swaps and interest rate swaps, in an effort to limit our exposure to interest rate fluctuations. These techniques may include various interest rate hedging activities to the extent permitted by the 1940 Act and applicable commodities laws. These activities may limit our ability to participate in the benefits of lower interest rates with respect to the hedged portfolio. Adverse developments resulting from changes in interest rates or hedging transactions could have a material adverse effect on our business, financial condition and results of operations. Also, we have limited experience in entering into hedging transactions, and we will initially have to purchase or develop such expertise. See Management Discussion and Analysis of Financial Condition and Results of Operations Quantitative and Qualitative Disclosures about Market Risk for more information.

A rise in the general level of interest rates can be expected to lead to higher interest rates applicable to our debt investments. Accordingly, an increase in interest rates would make it easier for us to meet or exceed the incentive fee hurdle and may result in a substantial increase of the amount of incentive fees payable to our Investment Adviser with respect to Pre-Incentive Fee Net Investment Income.

General interest rate fluctuations may have a substantial negative impact on our investments, the value of our common stock and our rate of return on invested capital. A reduction in the interest rates on new investments relative to interest rates on current investments could also have an adverse impact on our net interest income. An increase in interest rates could decrease the value of any investments we hold which earn fixed interest rates and also could increase our interest expense, thereby decreasing our net income. Also, an increase in interest rates available to investors could make investment in our common stock less attractive if we are not able to increase our dividend rate, which could reduce the value of our common stock.

We may in the future determine to fund a portion of our investments with debt securities, which would magnify the potential for loss and the risks of investing in us in the same way as our borrowings.

As a result of any issuance of debt securities, we would be exposed to typical risks associated with leverage, including an increased risk of loss and an increase in expenses, which are ultimately borne by our common stockholders. Payment of interest on such debt securities must take preference over any other dividends or other payments to our common stockholders. If we issue debt securities, it is likely that such securities will be governed by an indenture or other instrument containing covenants restricting our operating flexibility. In addition, such securities may be rated by rating agencies, and in obtaining a rating for such securities, we may be required to abide by operating and investment guidelines that could further restrict our operating flexibility. Furthermore, any amounts that we use to service our indebtedness would not be available for distributions to our common stockholders.

We may in the future determine to fund a portion of our investments with preferred stock, which would magnify the potential for loss and the risks of investing in us in the same way as our borrowings.

Preferred stock, which is another form of leverage, has the same risks to our common stockholders as borrowings because the dividends on any preferred stock we issue must be cumulative. If we issue preferred securities they would rank—senior—to common stock in our capital structure. Payment of dividends on, and repayment of the liquidation preference of, such preferred stock would typically take preference over any dividends or other payments to our common stockholders. Also, preferred stockholders are not, typically, subject to any of our expenses or losses and are not entitled to participate in any income or appreciation in excess of their stated preference. Furthermore, preferred stockholders would have separate voting rights and may have rights, preferences or privileges more favorable than those of our common stock. Also, the issuance of preferred securities could have the effect of delaying, deferring or preventing a transaction or a change of control that might involve a premium price for our common stockholders or otherwise be in your best interest.

Our interests in Funding I are subordinated.

We own 100% of the equity interests in Funding I. We consolidate Funding I in our Consolidated Financial Statements and treat the indebtedness of Funding I as our leverage. Our interests in Funding I (other than the management fees that the Investment Adviser has irrevocably directed to be paid to us) are subordinate in priority of payment to every other obligation of Funding I and are subject to certain payment restrictions set forth in the Credit Facility documents. We may receive cash distributions on our equity interests in Funding I only after it has made all (1) required cash interest and, if applicable, principal payments to the Lender, (2) required administrative expenses and (3) claims of other unsecured creditors of Funding I. We cannot assure you that there will be sufficient funds available to make any distributions to us or that such distributions will meet our expectations.

Our equity interests in Funding I are subordinate to all of the secured and unsecured creditors, known or unknown, of Funding I, including the Lender. Consequently, to the extent that the value of Funding I s portfolio of loan investments has been reduced as a result of conditions in the credit markets, defaulted loans, capital losses exceed gains on the underlying assets, prepayments or changes in interest rates, the return on our investment in Funding I could be reduced. Accordingly, our investment in Funding I is subject to loss of principal.

We may not receive cash on our equity interests from Funding I.

Except for management fees that PennantPark Investment Advisers has irrevocably directed to be paid to us, we receive cash from Funding I only to the extent that we receive distributions on our equity interests in Funding I may make equity distributions on such interests only to the extent permitted by the payment

priority provisions of the Credit Facility. The Credit Facility generally provides that payments on such interests may not be made on any payment date unless all amounts owing to the Lender and other secured parties are paid in full. In the event that we fail to receive cash from Funding I, we could be unable to make distributions to our stockholders in amounts sufficient to qualify as a RIC. We also could be forced to sell investments in portfolio companies at less than their fair value in order to continue making such distributions.

11

If we issue preferred stock, debt securities or convertible debt securities the net asset value and market value of our common stock may become more volatile.

We cannot assure you that the issuance of preferred stock and/or debt securities would result in a higher yield or return to the holders of our common stock. The issuance of preferred stock, debt securities and/or convertible debt would likely cause the net asset value and market value of our common stock to become more volatile. If the dividend rate on the preferred stock, or the interest rate on the debt securities, were to approach the net rate of return on our investment portfolio, the benefit of leverage to the holders of our common stock would be reduced. If the dividend rate on the preferred stock, or the interest rate on the debt securities, were to exceed the net rate of return on our portfolio, the use of leverage would result in a lower rate of return to the holders of common stock than if we had not issued the preferred stock or debt securities. Any decline in the net asset value of our investment would be borne entirely by the holders of our common stock. Therefore, if the market value of our portfolio were to decline, the leverage would result in a greater decrease in net asset value to the holders of our common stock than if we were not leveraged through the issuance of preferred stock. This decline in net asset value would also tend to cause a greater decline in the market price for our common stock.

There is also a risk that, in the event of a sharp decline in the value of our net assets, we would be in danger of failing to maintain required asset coverage ratios which may be required by the preferred stock, debt securities and/or convertible debt or of a downgrade in the ratings of the preferred stock, debt securities and/or convertible debt or our current investment income might not be sufficient to meet the dividend requirements on the preferred stock or the interest payments on the debt securities. In order to counteract such an event, we might need to liquidate investments in order to fund redemption of some or all of the preferred stock, debt securities and/or convertible debt. In addition, we would pay (and the holders of our common stock would bear) all costs and expenses relating to the issuance and ongoing maintenance of the preferred stock, debt securities and/or convertible debt. Holders of preferred stock, debt securities and/or convertible debt may have different interests than holders of common stock and may at times have disproportionate influence over our affairs.

Holders of any preferred stock that we may issue will have the right to elect members of the board of directors and have class voting rights on certain matters.

The 1940 Act requires that holders of shares of preferred stock must be entitled as a class to elect two directors at all times and to elect a majority of the directors if dividends on such preferred stock are in arrears by two years or more, until such arrearage is eliminated. In addition, certain matters under the 1940 Act require the separate vote of the holders of any issued and outstanding preferred stock, including changes in fundamental investment restrictions and conversion to open-end status and, accordingly, preferred stockholders could veto any such changes. Restrictions imposed on the declarations and payment of dividends or other distributions to the holders of our common stock and preferred stock, both by the 1940 Act and by requirements imposed by rating agencies, might impair our ability to maintain our qualification as a RIC for U.S. federal income tax purposes, which could have a material adverse effect on our business, financial condition and results of operations.

We may in the future issue securities for which there is no public market and for which we expect no public market to develop.

In order to raise additional capital, we may issue debt or other securities for which no public market exists, and for which no public market is expected to develop. If we issue shares of our common stock as a component of a unit security, we would expect the common stock to separate from the other securities in such unit after a period of time or upon occurrence of an event and to trade publicly on the NASDAQ Global Select Market, which may cause volatility in our publicly traded common stock. To the extent we issue securities for which no public market exists and for which no public market develops, a purchaser of such securities may not be able to liquidate the investment without considerable delay, if at all. If a market should develop for our debt and other securities, the price may be highly volatile, and our debt and other securities may lose value.

There are significant potential conflicts of interest which could impact our investment returns.

The professionals of the Investment Adviser and Administrator may serve as officers, directors or principals of entities that operate in the same or a related line of business as we do or of investment funds managed by affiliates of PennantPark Floating Rate Capital Ltd. that currently exist or may be formed in the future. The Investment Adviser and Administrator may be engaged by such funds at any time and without the prior approval of our stockholders or our board of directors. Our board of directors monitors any potential conflict that may arise upon such a development. Accordingly, if this occurs, they may have obligations to investors in those entities, the fulfillment of which might not be in the best interests of us or our stockholders. Currently, the executive officers and directors, as well as the current senior investment professionals of the Investment Adviser, may serve as officers and directors of our affiliated funds. In addition, we note that any affiliated investment vehicles currently formed or formed in the future and managed by the Investment Adviser or its affiliates may have overlapping investment objectives with our own and, accordingly, may invest in asset classes similar to those targeted by us. As a result, the Investment Adviser may face conflicts in allocating investment opportunities between us and such other entities. Although the Investment Adviser will endeavor to allocate investment opportunities in a fair and equitable manner, it is possible that, in the future, we may not be given the opportunity to participate in investments made by investment funds managed by the Investment Adviser or an investment manager affiliated with the Investment Adviser. In any such case, when the Investment Adviser identifies an investment, it is forced to choose which investment fund should make the investment. We may co-invest on a concurrent basis with any other affiliates that the Investment Adviser currently has or forms in the future, subject to compliance with applicable regulations and regula

In the ordinary course of our investing activities, we will pay investment advisory and incentive fees to the Investment Adviser, and will reimburse the Investment Adviser for certain expenses it incurs. As a result, investors in our common stock will invest on a gross basis and receive distributions on a net basis after expenses, resulting in a lower rate of return than an investor might achieve through direct investments. Accordingly, there may be times when the management team of the Investment Adviser has interests that differ from those of our stockholders, giving rise to a conflict.

We have entered into a license agreement, or the Licence Agreement, with PennantPark Investment Advisers, pursuant to which the Investment Adviser has agreed to grant us a royalty-free non-exclusive license to use the name PennantPark. The License Agreement will expire (i) upon expiration or termination of the Investment Adviser Agreement, (ii) if the Investment Adviser ceases to serve as our investment adviser, (iii) by either party upon sixty days written notice or (iv) by the Investment Adviser at any time in the event we assign or attempt to assign or sublicense the License Agreement or any of our rights or duties thereunder without the prior written consent of the Investment Adviser. Other than with respect to this limited license, we have no legal right to the PennantPark name. In addition, we pay PennantPark Investment Administration, an affiliate of the Investment Adviser, our allocable portion of overhead and other expenses incurred by PennantPark Investment Administration in performing its obligations under the Administration Agreement, including rent and our allocable portion of the cost of our Chief Financial Officer and Chief Compliance Officer and their respective staffs. These arrangements may create conflicts of interest that our board of directors must monitor.

The ability to sell investments held by Funding I is limited.

The Credit Facility place restrictions on the collateral manager s ability to sell investments. As a result, there may be times or circumstances during which the collateral manager is unable to sell investments or take other actions that might be in our best interests.

The trading market or market value of any publicly issued debt securities or convertible debt may be volatile.

If we publicly issue debt securities or convertible debt, they may or may not have an established trading market. We cannot assure investors that a trading market for our publicly issued debt or convertible debt securities would develop or be maintained if developed. In addition to our creditworthiness, many factors may materially adversely affect the trading market for, and market value of, our publicly issued debt or convertible debt securities. These factors include the following:

the outstanding principal amount of debt securities with terms identical to these debt securities;

the supply of debt securities trading in the secondary market, if any;

the redemption, repayment or convertible features, if any, of these debt securities;

the level, direction and volatility of market interest rates generally; and

market rates of interest higher or lower than rates borne by the debt securities.

There also may be a limited number of buyers for our debt securities. This too may materially adversely affect the market value of the debt securities or the trading market for the debt securities. Our debt securities may include convertible features that cause them to more closely bear risks associated with an investment in our common stock.

Our credit ratings may not reflect all risks of an investment in debt securities.

Our credit ratings, if any, are an assessment of our ability to pay our obligations. Consequently, real or anticipated changes in our credit ratings will generally affect the market value of any publicly issued debt securities. Our credit ratings, however, may not reflect the potential impact of risks related to market conditions generally or other factors discussed above on the market value of, or trading market for, any publicly issued debt securities.

13

Terms relating to redemption may have a material adverse effect on the return on any debt securities.

If we issue debt securities that are redeemable at our option, we may choose to redeem the debt securities at times when prevailing interest rates are lower than the interest rate paid on the debt securities. In addition, if the debt securities are subject to mandatory redemption, we may be required to redeem the debt securities at times when prevailing interest rates are lower than the interest rate paid on the debt securities. In this circumstance, a holder of our debt securities may not be able to reinvest the redemption proceeds in a comparable security at an effective interest rate as high as the debt securities being redeemed.

If we issue subscription rights or warrants for our common stock, your interest in us may be diluted as a result of such rights or warrants offering.

Stockholders who do not fully exercise rights or warrants issued to them in an offering of subscription rights or warrants to purchase our common stock should expect that they will, at the completion of an offering, own a smaller proportional interest in us than would otherwise be the case if they fully exercised their rights or warrants. We cannot state precisely the amount of any such dilution in share ownership because we do not know what proportion of the common stock would be purchased as a result of any such offering.

In addition, if the subscription price or warrant exercise price is less than our net asset value per share of common stock at the time of an offering, then our stockholders would experience an immediate dilution of the aggregate net asset value of their shares as a result of the offering. The amount of any such decrease in net asset value is not predictable because it is not known at this time what the subscription price, warrant exercise price or net asset value per share will be on the expiration date of such rights offering or what proportion of our common stock will be purchased as a result of any such offering.

We may experience fluctuations in our quarterly results.

We could experience fluctuations in our quarterly operating results due to a number of factors, including the interest rate payable on the debt securities we acquire, the default rate on such securities, the level of our expenses, variations in, and the timing of the recognition of, realized and unrealized gains or losses, the degree to which we encounter competition in our markets and general economic conditions. However, as a result of our irrevocable election to apply the fair value option to our Credit Facility future decreases of fair value of our debt will have a corresponding increase to our net asset value. Further increases of fair value of our debt will have the opposite effect. This will tend to mitigate volatility in our earnings and net asset value. As a result of these factors, results for any period should not be relied upon as being indicative of performance in future periods.

Changes in laws or regulations governing our operations may adversely affect our business.

We and our portfolio companies are subject to regulation by laws at the local, state and federal levels. These laws and regulations, as well as their interpretation, may be changed from time to time. Accordingly, any change in these laws or regulations could have a material adverse effect on our business. See Regulation for more information.

Our board of directors may change our investment objectives, operating policies and strategies without prior notice or stockholder approval.

Our board of directors has the authority to modify or waive certain of our operating policies and strategies without prior notice and without stockholder approval (except as required by the 1940 Act). However, absent stockholder approval, under the 1940 Act we may not change the nature of our business so as to cease to be, or withdraw our election as, a BDC. We cannot predict the effect any changes to our current operating policies and strategies would have on our business, operating results and value of our stock. Nevertheless, the effects may adversely affect our business and impact our ability to make distributions.

RISKS RELATING TO THE ILLIQUID NATURE OF OUR PORTFOLIO ASSETS

We invest in illiquid assets, and our valuation procedures with respect to such assets may result in recording values that are materially different than the values we ultimately receive upon disposition of such assets.

All of our investments are recorded using broker or dealer quotes, or at fair value as determined in good faith by our board of directors. We expect that primarily most, if not all, of our investments (other than cash and cash equivalents) and the fair value of the Credit Facility will be classified as Level 3 under Financial Accounting Standards Board, or FASB, Accounting Standards Codification, or ASC, 820, Fair Value Measurements. This means that the portfolio valuations will be based on unobservable inputs and our own assumptions about how market participants would price the asset or liability. We expect that inputs into the determination of fair value of our portfolio investments and Credit Facility borrowings will require significant management judgment or estimation. Even if observable market data is available, such information may be the result of consensus pricing information or broker quotes, which include a disclaimer that the broker would not be held to such a price in an actual transaction. The non-binding nature of consensus pricing and/or quotes accompanied by such a disclaimer materially reduces the reliability of such information.

Determining fair value requires that judgment be applied to the specific facts and circumstances of each portfolio investment while employing a consistently applied valuation process for the types of investments we make. In determining fair value in good faith, we generally obtain financial and other information from portfolio companies, which may represent unaudited, projected or pro forma financial information. Unlike banks, we are not permitted to provide a general reserve for anticipated loan losses; we are instead required by the 1940 Act to specifically fair value each individual investment on a quarterly basis. We record unrealized appreciation if we believe that the underlying portfolio company has appreciated in value. Likewise, we record unrealized depreciation if we believe that the underlying portfolio company has depreciated in value. As a result, there will be uncertainty as to the value of our portfolio investments.

We adjust quarterly the valuation of our portfolio to reflect our board of directors determination of the fair value of each investment in our portfolio. Any changes in fair value are recorded on our Consolidated Statement of Operations as net change in unrealized appreciation or depreciation.

14

At June 30, 2013, all of our investments were recorded at fair value as approved in good faith by our board of directors. As we invest a greater percentage of our total assets in private investments, more of our portfolio assets will be recorded at fair value as determined in good faith by our board of directors. Our board of directors uses the services of one or more nationally recognized independent valuation firms to aid it in determining the fair value of these securities. The factors that may be considered in fair value pricing of our investments include the nature and realizable value of any collateral, the portfolio company s ability to make payments and its earnings and cash flows, the markets in which the portfolio company does business, comparison to publicly traded companies and other relevant factors. Because valuations may fluctuate over short periods of time and may be based on estimates, our determinations of fair value may differ materially from the value received in an actual transaction. Additionally, valuations of private securities and private companies are inherently uncertain. Our net asset value could be adversely affected if our determinations regarding the fair value of our investments were materially higher than the values that we ultimately realize upon the disposal of such securities.

The lack of liquidity in our investments may adversely affect our business.

We may acquire our investments directly from the issuer in privately negotiated transactions. Substantially all of these securities are subject to legal and other restrictions on resale or are otherwise less liquid than publicly traded securities. We typically exit our investments when the portfolio company has a liquidity event such as a sale, refinancing, or initial public offering of the company, but we are not required to do so.

The illiquidity of our investments may make it difficult or impossible for us to sell such investments if the need arises, particularly at times when the market appetite for illiquid securities is substantially diminished. In addition, if we are required to liquidate all or a portion of our portfolio quickly, we may realize significantly less than the value at which we have previously recorded our investments, which could have a material adverse effect on our business, financial condition and results of operations. In addition, we may face other restrictions on our ability to liquidate an investment in a portfolio company to the extent that we have material non-public information regarding such portfolio company.

Securities purchased by us that are liquid at the time of purchase may subsequently become illiquid due to events relating to the issuer of the securities, market events, economic conditions or investor perceptions. Domestic and foreign markets are complex and interrelated, so that events in one sector of the world markets or economy, or in one geographical region, can reverberate and have materially negative consequences for other market, economic or regional sectors in a manner that may not be foreseen and which may materially harm our business.

A general disruption in the credit markets could materially damage our business.

We are susceptible to the risk of significant loss if we are forced to discount the value of our investments in order to provide liquidity to meet our liability maturities. Funding I s borrowings under it s Credit Facility are collateralized by the assets in our investment portfolio. A general disruption in the credit markets could result in a diminished appetite for our securities. In addition, with respect to over-the-counter traded securities, the continued viability of any over-the-counter secondary market depends on the continued willingness of dealers and other participants to purchase the securities.

If the fair value of our assets declines substantially, we may fail to maintain the asset coverage ratios stipulated by the 1940 Act, which could, in turn, cause us to lose our status as a BDC and materially impair our business operations. Our liquidity could be impaired further by an inability to access the capital markets or to draw down Funding I s Credit Facility. These situations may arise due to circumstances that we may be unable to control, such as a general disruption in the credit markets, a severe decline in the value of the U.S. dollar, a sharp economic downturn or an operational problem that affects third parties or us, and could materially damage our business.

We rely in part on our over-the-counter securities, which faced liquidity constraints under recent market conditions, to provide us with additional liquidity.

The market for other over-the-counter traded securities has weakened in the recent past as the viability of any over-the-counter secondary market depends on the continued willingness of dealers and other participants to purchase the securities.

RISKS RELATED TO OUR INVESTMENTS

Our investments in prospective portfolio companies may be risky, and you could lose all or part of your investment.

We intend to invest primarily in Floating Rate Loans issued by U.S. middle-market companies.

Floating Rate Loans. The Floating Rate Loans we invest in are usually rated below investment grade or may also be unrated. Investments in Floating Rate Loans rated below investment grade are considered speculative because of the credit risk of their issuers. Such companies are more likely than investment grade issuers to default on their payments of interest and principal owed to us, and such defaults could reduce our net asset value and income distributions. An economic downturn would generally lead to a higher non-payment rate by portfolio companies, and a Floating Rate Loan may lose significant market value before a default occurs and we may experience losses due to the inherent illiquidity of the investments. Moreover, any specific collateral used to secure a Floating Rate Loan may decline in value or become illiquid, which would adversely affect the Floating Rate Loan s value. Floating Rate Loans are subject to a number of risks, including liquidity risk and the risk of investing in below investment-grade, variable-rate securities.

15

Floating Rate Loans are subject to the risk of non-payment of scheduled interest or principal. Such non-payment would result in a reduction of income to us, a reduction in the value of the investment and a potential decrease in our net asset value. There can be no assurance that the liquidation of any collateral securing a Floating Rate Loan would satisfy the borrower sobligation in the event of non-payment of scheduled interest or principal payments, or that the collateral could be readily liquidated. In the event of bankruptcy or insolvency of a borrower, we could experience delays or limitations with respect to our ability to realize the benefits of the collateral securing a Floating Rate Loan. The collateral securing a Floating Rate Loan may lose all or substantially all of its value in the event of the bankruptcy or insolvency of a borrower. Some loans are subject to the risk that a court, pursuant to fraudulent conveyance or other similar laws, could subordinate the rights in collateral of such loans to presently existing or future indebtedness of the borrower or take other action detrimental to the holders of loans including, in certain circumstances, invalidating such loans or causing interest previously paid to be refunded to the borrower. Either such step could materially negatively affect our performance.

We may acquire Floating Rate Loans through assignments or participations of interests in such loans. The purchaser of an assignment typically succeeds to all the rights and obligations of the assigning institution and becomes a lender under the credit agreement with respect to such debt obligation. However, the purchaser s rights can be more restricted than those of the assigning institution, and we may not be able to unilaterally enforce all rights and remedies under an assigned debt obligation and with regard to any associated collateral. A participation typically results in a contractual relationship only with the institution participating out the interest and not directly with the borrower. Sellers of participations typically include banks, broker-dealers, other financial institutions and lending institutions. In purchasing participations, we generally will have no right to enforce compliance by the borrower with the terms of the loan agreement against the borrower, and we may not directly benefit from the collateral supporting the debt obligation in which we have purchased the participation. As a result, we will be exposed to the credit risk of both the borrower and the institution selling the participation. Further, in purchasing participations in lending syndicates, we will not be able to conduct the same level of due diligence on a borrower or the quality of the Floating Rate Loan with respect to which we are buying a participation as we would conduct if we were investing directly in the Floating Rate Loan. This difference may result in us being exposed to greater credit or fraud risk with respect to such Floating Rate Loans than we expected when initially purchasing the participation.

In addition, investing in middle-market companies involves a number of significant risks including:

companies may have limited financial resources and may be unable to meet their obligations under their debt securities that we hold, which may be accompanied by a deterioration in the value of any collateral and a reduction in the likelihood of us realizing any guarantees we may have obtained in connection with our investment:

they typically have shorter operating histories, narrower product lines and smaller market shares than larger businesses, which tend to render them more vulnerable to competitors actions and changing market conditions, as well as general economic downturns;

they are more likely to depend on the management talents and efforts of a small group of persons; therefore, the death, disability, resignation or termination of one or more of these persons could have a material adverse impact on our portfolio company and, in turn, on us;

they generally have less predictable operating results, may from time to time be parties to litigation, may be engaged in rapidly changing businesses with products subject to a substantial risk of obsolescence, and may require substantial additional capital to support their operations, finance expansion or maintain their competitive position. In addition, our executive officers, directors and our Investment Adviser may, in the ordinary course of business, be named as defendants in litigation arising from our investments in the portfolio companies; and

they may have difficulty accessing the capital markets to meet future capital needs, which may limit their ability to grow or to repay their outstanding indebtedness upon maturity.

Under the 1940 Act we may invest up to 30% of our assets in investments that are not qualifying assets for business development companies. If we do not invest a sufficient portion of our assets in qualifying assets, we could be precluded from investing in assets that we deem to be attractive.

As a BDC, we may not acquire any asset other than qualifying assets, as defined under the 1940 Act, unless at the time the acquisition is made such qualifying assets represent at least 70% of the value of our total assets. Qualifying assets include investments in U.S. operating companies whose securities are not listed on a national securities exchange subject to a maximum market capitalization of \$250 million. Qualifying assets also include cash, cash equivalents, government securities and high quality debt securities maturing in one year or less from the time of investment.

We believe that most of our debt and equity investments will constitute qualifying assets. However, we may be precluded from investing in what we believe are attractive investments if such investments are not qualifying assets for purposes of the 1940 Act. If we do not invest a sufficient portion of our assets in qualifying assets, we will be prohibited from making any additional investment that is not a qualifying asset and could be forced to forgo attractive investment opportunities. Similarly, these rules could prevent us from making follow-on investments in existing portfolio companies (which could result in the dilution of our position) or could require us to dispose of investments at inappropriate times in order to comply with the 1940 Act. If we need to dispose of such investments quickly, it would

be difficult to dispose of such investments on favorable terms. For example, we may have difficulty in finding a buyer and, even if we do find a buyer, we may have to sell the investments at a substantial loss.

16

We are a non-diversified investment company within the meaning of the 1940 Act, and therefore we generally are not limited with respect to the proportion of our assets that may be invested in securities of a single issuer.

We are classified as a non-diversified investment company within the meaning of the 1940 Act, which means that we are not limited by the 1940 Act with respect to the proportion of our assets that we may invest in securities of a single issuer, excluding limitations on investments, in other investment companies. To the extent that we assume large positions in the securities of a small number of issuers, our net asset value may fluctuate to a greater extent than that of a diversified investment company as a result of changes in the financial condition or the market s assessment of the issuer. We may also be more susceptible to any single economic or regulatory occurrence than a diversified investment company. Beyond our income tax diversification requirements, we do not have fixed guidelines for diversification, and our investments could be concentrated in relatively few portfolio companies.

Economic recessions or downturns could impair our portfolio companies and harm our operating results.

Many of our portfolio companies are susceptible to economic slowdowns or recessions and may be unable to repay our loans during these periods. Therefore, our non-performing assets are likely to increase, and the value of our portfolio is likely to decrease during these periods. Adverse economic conditions also may decrease the value of collateral securing some of our loans and the value of our equity investments. Economic slowdowns or recessions could lead to financial losses in our portfolio and a material decrease in revenues, net income and assets. Unfavorable economic conditions also could increase our funding costs, limit our access to the capital markets or result in a decision by lenders not to extend credit to us. These events could prevent us from increasing investments and materially harm our operating results.

A portfolio company s failure to satisfy financial or operating covenants imposed by us or other lenders could lead to defaults and potential termination of its loans and foreclosure on its secured assets, which could trigger cross-defaults under other agreements and jeopardize our portfolio company s ability to meet its obligations under the debt securities that we hold. We may incur expenses to the extent necessary to seek recovery upon default or to negotiate new terms with a defaulting portfolio company. Depending on the facts and circumstances of our investments and the extent of our involvement in the management of a portfolio company, upon the bankruptcy of a portfolio company, a bankruptcy court may recharacterize our debt investments as equity investments and subordinate all or a portion of our claim to that of other creditors. This could occur regardless of how we may have structured our investment.

If we fail to make follow-on investments in our portfolio companies, this could materially impair the value of our portfolio.

Following an initial investment in a portfolio company, we may make additional investments in that portfolio company as follow-on investments, in order to:

increase or maintain in whole or in part our equity ownership percentage;

exercise warrants, options or convertible securities that were acquired in the original or subsequent financing; or

attempt to preserve or enhance the value of our investment.

We have the discretion to make any follow-on investments, subject to the availability of capital resources. We may elect not to make follow-on investments or otherwise lack sufficient funds to make those investments. Any failure to make follow-on investments may, in some circumstances, jeopardize the continued viability of a portfolio company and our initial investment, or may result in a missed opportunity for us to increase our participation in a successful operation. Even if we have sufficient capital to make a desired follow-on investment, we may elect not to make a follow-on investment because we may not want to increase our concentration of risk, because we prefer other opportunities, or because we are inhibited by compliance with BDC requirements or the desire to maintain our tax status.

Because we do not generally hold controlling equity interests in our portfolio companies, we are not in a position to exercise control over our portfolio companies or to prevent decisions by management of our portfolio companies that could decrease the value of our investments.

Because we do not generally have controlling equity positions in our portfolio companies, we are subject to the risk that a portfolio company may make business decisions with which we disagree, and the stockholders and management of a portfolio company may take risks or otherwise act in ways that are adverse to our interests. Due to the lack of liquidity for the debt and equity investments that we typically hold in our portfolio companies, we may not be able to dispose of our investments in the event we disagree with the actions of a portfolio company, and may therefore suffer a decrease in the value of our investments.

An investment strategy focused primarily on privately held companies, including controlling equity interests, presents certain challenges, including the lack of available or comparable information about these companies, a dependence on the talents and efforts of only a few key portfolio company personnel and a greater vulnerability to economic downturns.

We have invested and intend to continue to invest primarily in privately held companies. Generally, little public information exists about these companies, and we rely on the ability of our Investment Adviser s investment professionals to obtain adequate information to evaluate the potential returns from investing in these companies. If they are unable to uncover all material information about these companies, we may not make a fully informed investment decision, and we may lose value on our investments. Also, privately held companies frequently have less diverse product lines and smaller market presence than larger competitors. These factors could have a material adverse impact on our investment returns as compared to companies investing primarily in the securities of public companies.

17

Our portfolio companies may incur debt that ranks equally with, or senior to, our investments in such companies.

We invest primarily in Floating Rate Loans issued by our portfolio companies. The portfolio companies usually may have, or may be permitted to incur, other debt that ranks equally with, or senior to, our investments. By their terms, such debt instruments may provide that the holders are entitled to receive payment of interest or principal on or before the dates on which we are entitled to receive payments in respect of the debt securities in which we invest. Also, in the event of insolvency, liquidation, dissolution, reorganization or bankruptcy of a portfolio company, holders of debt instruments ranking senior to our investment in that portfolio company would typically be entitled to receive payment in full before we receive any distribution in respect of our investment. After repaying such senior creditors, the portfolio company may not have any remaining assets to use for repaying its obligation to us. In the case of debt ranking equally with debt securities in which we invest, we would have to share on an equal basis any distributions with other creditors holding such debt in the event of an insolvency, liquidation, dissolution, reorganization or bankruptcy of the relevant portfolio company.

Our incentive fee may induce the Investment Adviser to make speculative investments.

The incentive fee payable by us to PennantPark Investment Advisers may create an incentive for PennantPark Investment Advisers to make investments on our behalf that are risky or more speculative than would be the case in the absence of such compensation arrangement. The incentive fee payable to our Investment Adviser is calculated based on a percentage of our return on invested capital. This may encourage our Investment Adviser to use leverage to increase the return on our investments. Under certain circumstances, the use of leverage may increase the likelihood of default, which would disfavor the holders of our common stock. In addition, our Investment Adviser will receive the incentive fee based, in part, upon net capital gains realized on our investments. Unlike that portion of the incentive fee based on income, there is no hurdle applicable to the portion of the incentive fee based on net capital gains. As a result, the Investment Adviser may have a tendency to invest more capital in investments that are likely to result in capital gains as compared to income producing securities. Such a practice could result in our investing in more speculative securities than would otherwise be the case, which could result in higher investment losses, particularly during economic downturns.

The part of our incentive fee payable by us to PennantPark Investment Advisers that relates to our investment income is computed and paid on income that may include interest that has been accrued but that has not been received in cash. PennantPark Investment Advisers is not obligated to reimburse us for any such incentive fees even if we subsequently incur losses or never receive in cash the deferred income that was previously accrued. As a result, there is a risk that we will pay incentive fees with respect to income that we never receive in cash.

We may make investments that cause our stockholders to bear investment advisory fees and other expenses on such investments in addition to our management fees and expenses.

We may invest, to the extent permitted by law, in the securities and instruments of other investment companies and companies that would be investment companies but are excluded from the definition of investment company provided in Section 3(c) of the 1940 Act. To the extent we so invest, we will bear our ratable share of any such investment company s expenses, including management and performance fees. We will also remain obligated to pay investment advisory fees, consisting of a base management fee and incentive fees, to PennantPark Investment Advisers with respect to investments in the securities and instruments of other investment companies under our Investment Management Agreement. With respect to any such investments, each of our stockholders will bear his or her share of the investment advisory fees of PennantPark Investment Advisers as well as indirectly bearing the investment advisory fees and other expenses of any investment companies in which we invest.

We may be obligated to pay our Investment Adviser incentive compensation even if we incur a loss.

Our Investment Adviser is entitled to incentive compensation for each fiscal quarter in an amount equal to a percentage of the excess of our investment income for that quarter (before deducting incentive compensation, net operating losses and certain other items) above a threshold return for that quarter. Our Pre-Incentive Fee Net Investment Income for incentive compensation purposes excludes realized and unrealized capital losses that we may incur in the fiscal quarter, even if such capital losses result in a net loss on our Consolidated Statement of Operations for that quarter. Thus, we may be required to pay the Investment Adviser incentive compensation for a fiscal quarter even if there is a decline in the value of our portfolio or we incur a net loss for that quarter.

The effect of global climate change may impact the operations of our portfolio companies.

There may be evidence of global climate change. Climate change creates physical and financial risk and some of our portfolio companies may be adversely affected by climate change. For example, the needs of customers of energy companies vary with weather conditions, primarily temperature and humidity. To the extent weather conditions are affected by climate change, energy use could increase or decrease depending on the duration and magnitude of any changes. Increases in the cost of energy could adversely affect the cost of operations of our portfolio companies if the use of energy products or services is material to their business. A decrease in energy use due to weather changes may affect some of our portfolio companies financial condition, through decreased revenues. Extreme weather conditions in general require more system backup, adding to costs, and can contribute to increased system stresses, including service interruptions.

Our investments in foreign securities may involve significant risks in addition to the risks inherent in U.S. investments.

Our investment strategy contemplates potential investments in securities of companies located outside of the United States. Investments in securities located outside the United States would not be qualifying assets under Section 55(a) of the 1940 Act. Investing in companies located outside of the United States may expose us to additional risks not typically associated with investing in U.S. companies. These risks include changes in exchange control regulations, political and

social instability, expropriation, imposition of foreign taxes, less liquid markets and less available information than is generally the case in the United States, higher transaction costs, less government supervision of exchanges, brokers and issuers, less developed bankruptcy laws, difficulty in enforcing contractual obligations, lack of uniform accounting and auditing standards and greater price volatility.

Although most of our investments will be U.S. dollar-denominated, any investments denominated in a foreign currency will be subject to the risk that the value of a particular currency will change in relation to one or more other currencies. Among the factors that may affect currency values are trade balances, the level of short-term interest rates, differences in relative values of similar assets in different currencies, long-term opportunities for investment and capital appreciation, and political developments. We may employ hedging techniques to minimize these risks, but we can offer no assurance that we will, in fact, hedge currency risk or, that if we do, such strategies will be effective.

18

We may expose ourselves to risks if we engage in hedging transactions.

If we engage in hedging transactions, we may expose ourselves to risks associated with such transactions. We may borrow under a credit facility in currencies selected to minimize our foreign currency exposure or, to the extent permitted by the 1940 Act and applicable commodities laws, use instruments such as forward contracts, currency options and interest rate swaps, caps, collars and floors to seek to hedge against fluctuations in the relative values of our portfolio positions from changes in currency exchange rates and market interest rates. Hedging against a decline in the values of our portfolio positions does not eliminate the possibility of fluctuations in the values of such positions or prevent losses if the values of such positions decline. However, such hedging can establish other positions designed to gain from those same developments, thereby offsetting the decline in the value of such portfolio positions. Such hedging transactions may also limit the opportunity for gain if the values of the underlying portfolio positions should increase. Moreover, it may not be possible to hedge against an exchange rate or interest rate fluctuation that is so generally anticipated that we are not able to enter into a hedging transaction at an acceptable price.

While we may enter into such transactions to seek to reduce currency exchange rate and interest rate risks, unanticipated changes in currency exchange rates or interest rates may result in poorer overall investment performance than if we had not engaged in any such hedging transactions. In addition, the degree of correlation between price movements of the instruments used in a hedging strategy and price movements in the portfolio positions being hedged may vary. Moreover, for a variety of reasons, we may not seek to establish a perfect correlation between such hedging instruments and the portfolio holdings being hedged. Any such imperfect correlation may prevent us from achieving the intended hedge and expose us to risk of loss. In addition, it may not be possible to hedge fully or perfectly against currency fluctuations affecting the value of securities denominated in non-U.S. currencies because the value of those securities is likely to fluctuate as a result of factors not related to currency fluctuations. Our ability to engage in hedging transactions may also be adversely affected by recent rules adopted by the Commodity Futures Trading Commission.

RISKS RELATING TO AN INVESTMENT IN OUR COMMON STOCK

There is a risk that our stockholders may not receive distributions or that our distributions may not grow over time.

We intend to make distributions on a monthly basis to our stockholders out of assets legally available for distribution. We cannot assure you that we will achieve investment results that will allow us to make a specified level of cash distributions or year-to-year increases in cash distributions. In addition, due to the asset coverage ratio applicable to us as a BDC, we may be limited in our ability to make distributions. Further, if more stockholders opt to receive cash dividends and other distributions rather than participate in our dividend reinvestment plan, we may be forced to liquidate some of our investments and raise cash in order to make distribution payments, which could materially harm our business. Finally, to the extent we make distributions to stockholders which include a return of capital, that portion of the distribution essentially constitutes a return of the stockholders investment. Although such return of capital may not be taxable, such distributions may increase an investor s tax liability for capital gains upon the future sale of our common stock.

Investing in our shares may involve an above average degree of risk.

The investments we make in accordance with our investment objectives may result in a higher amount of risk and volatility than alternative investment options or loss of principal. Our investments in portfolio companies may be highly speculative and aggressive and therefore, an investment in our shares may not be suitable for someone with lower risk tolerance.

We may allocate the net proceeds from any offering of our securities in ways with which you may not agree.

We have significant flexibility in investing the net proceeds of an offering and may use the net proceeds from an offering in ways with which you may not agree or for purposes other than those contemplated at the time of the offering.

Our shares may trade at discounts from net asset value or at premiums that are unsustainable over the long term.

Shares of BDC s may trade at a market price that is less than the net asset value that is attributable to those shares. Our shares may trade above and below our net asset value, or NAV. Our shares traded on the NASDAQ Global Select Market at \$14.14 and \$12.67 as of June 30, 2013 and September 30, 2012, respectively. Our NAV was \$13.98 and \$13.98 as of June 30, 2013 and September 30, 2012, respectively. The possibility that our shares of common stock will trade at a discount from NAV or at a premium that is unsustainable over the long term is separate and distinct from the risk that our NAV will decrease. It is not possible to predict whether our shares will trade at, above or below NAV in the future.

The market price of our common stock may fluctuate significantly.

The market price and liquidity of the market for shares of our common stock may be significantly affected by numerous factors, some of which are beyond our control and may not be directly related to our operating performance. These factors include:

significant volatility in the market price and trading volume of securities of BDCs or other companies in our sector, which are not necessarily related to the operating performance of these companies;

changes in regulatory policies or tax guidelines, particularly with respect to RICs or BDCs;

any loss of RIC status;

changes in earnings or variations in operating results;

changes in the value of our portfolio of investments;

any shortfall in revenue or net income or any increase in losses from levels expected by investors or securities analysts;

the inability of our Investment Adviser to employ additional experienced investment professionals or the departure of any of the Investment Adviser's key personnel;

operating performance of companies comparable to us;

general economic trends and other external factors;

conversion features of subscription rights, warrants or convertible debt; and

loss of a major funding source.

Since our initial listing on the NASDAQ Global Select Market, our shares of common stock have traded at a wide range of prices. We can offer no assurance that our shares of common stock will not display similar volatility in future periods.

We may be unable to invest the net proceeds raised from offerings on acceptable terms, which would harm our financial condition and operating results.

Until we identify new investment opportunities, we intend to either invest the net proceeds of future offerings in cash equivalents, U.S. government securities and other high-quality debt investments that mature in one year or less or use the net proceeds from such offerings to reduce then-outstanding obligations under our Credit Facility. We cannot assure you that we will be able to find enough appropriate investments that meet our investment criteria or that any investment we complete using the proceeds from an offering will produce a sufficient return.

Sales of substantial amounts of our securities may have an adverse effect on the market price of our securities.

Sales of substantial amounts of our securities, or the availability of such securities for sale, could adversely affect the prevailing market prices for our securities. If this occurs and continues it could impair our ability to raise additional capital through the sale of securities should we desire to do so.

You may have current tax liabilities on distributions you reinvest in our common stock.

Under the dividend reinvestment plan, if you own shares of our common stock registered in your own name, you will have all cash distributions automatically reinvested in additional shares of our common stock unless you opt out of the dividend reinvestment plan by delivering a written notice to the plan administrator prior to the record date of the next dividend or distribution. If you have not opted out of the dividend reinvestment plan, you will be deemed to have received, and for federal income tax purposes will be taxed on, the amount reinvested in our common stock to the extent the amount reinvested was not a tax-free return of capital. As a result, you may have to use funds from other sources to pay your federal income tax liability on the value of the common stock received. See

There is a risk that our common stockholders may receive our stock as dividends in which case they may be required to pay taxes in excess of the cash they receive.

We may distribute our common stock as a dividend of our taxable income and a stockholder could receive a portion of the dividends declared and distributed by us in shares of our common stock with the remaining amount in cash. A stockholder will be considered to have recognized dividend income equal to the fair market value of the stock paid by us plus cash received with respect to such dividend. We have not elected to distribute stock as a dividend but reserve the right to do so.

We may obtain the approval of our stockholders to issue shares of our common stock at prices below the then current net asset value per share of our common stock. If we receive such approval from stockholders, in the future, we may issue shares of our common stock at a price below the then current net asset value per share of common stock. Any such issuance could materially dilute your interest in our common stock and reduce our net asset value per share.

We intend to seek to obtain from our stockholders and they may approve a proposal that authorizes us to sell shares of our common stock below the then current net asset value per share of our common stock in one or more offerings for a 12-month period. Such approval will allow us to access the capital markets in a way that we were previously unable to as a result of restrictions that, absent stockholder approval, apply to BDCs under the 1940 Act.

Any sale or other issuance of shares of our common stock at a price below net asset value per share will result in an immediate dilution to your interest in our common stock and a reduction of our net asset value per share. This dilution would occur as a result of a proportionately greater decrease in a stockholder s interest in our earnings and assets and voting interest in us than the increase in our assets resulting from such issuance. Because the number of future shares of common stock that may be issued below our net asset value per share and the price and timing of such issuances are not currently known, we cannot predict the actual dilutive effect of any such issuance. We also cannot determine the resulting reduction in our net asset value per share of any such issuance at this time. We caution you that such effects may be material, and we undertake to describe all the material risks and dilutive effects of any offerings we make at a price below our then current net asset value in the future in a prospectus supplement issued in connection with any such offering.

20

We incur significant costs as a result of being a publicly traded company.

As a publicly traded company, we incur legal, accounting and other expenses, including costs associated with the periodic reporting requirements applicable to a company whose securities are registered under the Securities Exchange Act of 1934, as amended, or the Exchange Act, as well as additional corporate governance requirements, including requirements under the Sarbanes-Oxley Act of 2002, or the Sarbanes Oxley Act, and other rules implemented by the SEC and the listing standards of the NASDAQ Stock Market LLC.

Provisions of the Maryland General Corporation Law and of our charter and bylaws could deter takeover attempts and have an adverse impact on the price of our common stock.

The Maryland General Corporation Law, our charter and our bylaws contain provisions that may discourage, delay or make more difficult a change in control of us or the removal of our directors. We are subject to the Maryland Business Combination Act, the application of which is subject to any applicable requirements of the 1940 Act. Our board of directors has adopted a resolution exempting from the Business Combination Act any business combination between us and any other person, subject to prior approval of such business combination by our board, including approval by a majority of our disinterested directors. If the resolution exempting business combinations is repealed or our board does not approve a business combination, the Business Combination Act may discourage third parties from trying to acquire control of us and increase the difficulty of consummating such an offer.

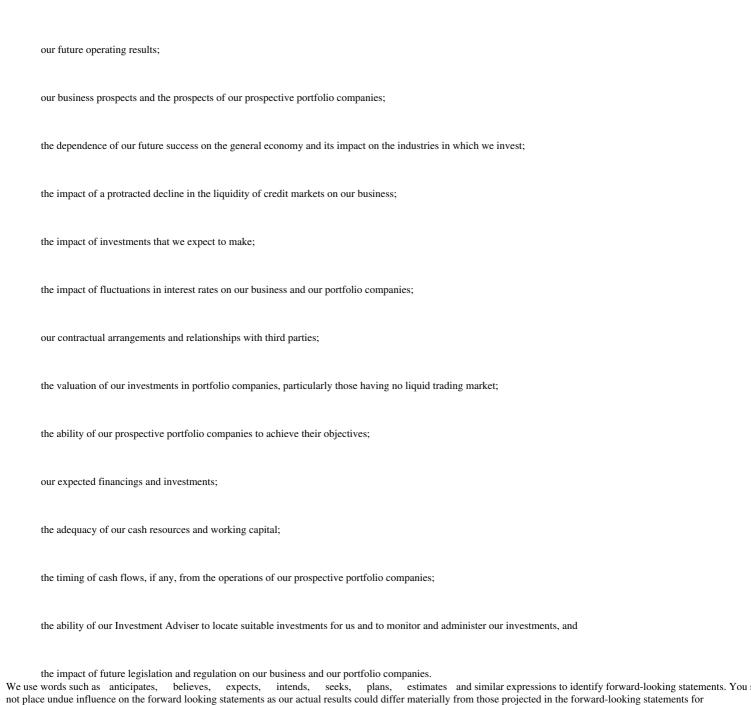
In addition, our bylaws exempt from the Maryland Control Share Acquisition Act acquisitions of our common stock by any person. If we amend our bylaws to repeal the exemption from such act, it may make it more difficult for a third party to obtain control of us and increase the difficulty of consummating such an offer. Also, our charter provides for classifying our board of directors in three classes serving staggered three-year terms, and provisions of our charter authorizes our board of directors to classify or reclassify shares of our stock in one or more classes or series, to cause the issuance of additional shares of our stock, and to amend our charter, without stockholder approval, to increase or decrease the number of shares of stock that we have authority to issue.

These anti-takeover provisions may inhibit a change of control in circumstances that could give our stockholders the opportunity to realize a premium over the market price for our common stock.

21

FORWARD-LOOKING STATEMENTS

This prospectus contains statements that constitute forward-looking statements, which relate to us and our consolidated subsidiary regarding future events or our future performance or financial condition. These forward-looking statements are not historical facts, but rather are based on current expectations, estimates and projections about our Company, our industry, our beliefs and our assumptions. The forward-looking statements contained in this prospectus involve risks and uncertainties, including statements as to:



43

any reason, including the factors set forth in Risk Factors and elsewhere in this prospectus.

Although we believe that the assumptions on which these forward-looking statements are based are reasonable, any of those assumptions could prove to be inaccurate, and as a result, the forward-looking statements based on those assumptions also could be inaccurate. Important assumptions include our ability to originate new loans and investments, certain margins and levels of profitability and the availability of additional capital. In light of these and other uncertainties, the inclusion of a projection or forward-looking statement in this prospectus should not be regarded as a representation by us that our plans and objectives will be achieved.

We have based the forward-looking statements included in this prospectus on information available to us on the date of this prospectus, and we assume no obligation to update any such forward-looking statements. Although we undertake no obligation to revise or update any forward-looking statements in this prospectus, whether as a result of new information, future events or otherwise, you are advised to consult any additional disclosures that we may make directly to you or through a supplemental prospectus that we in the future may file with SEC including annual and quarterly reports on Form 10-K/Q and current reports on Form 8-K.

You should understand that, under Sections 27A(b)(2)(B) of the Securities Act of 1933, as amended, or the Securities Act, and Section 21E(b)(2)(B) of the Exchange Act the safe harbor provisions of the Private Securities Litigation Reform Act of 1995, do not apply to forward-looking statements made in connection with any offering of securities pursuant to this prospectus or in periodic reports we file under the Exchange Act.

22

USE OF PROCEEDS

We may use the net proceeds from selling securities pursuant to this prospectus to reduce our then-outstanding obligations under our Credit Facility, to invest in new or existing portfolio companies, to form and capitalize a subsidiary or for other general corporate or strategic purposes. Any supplements to this prospectus relating to an offering may more fully identify the use of the proceeds from such offering.

As of June 30, 2013, we had \$85.6 million in borrowings outstanding under our \$125 million Credit Facility. Borrowings under our Credit Facility bear interest at LIBOR plus 200 basis points per annum during the revolving period, and the rate resets to LIBOR plus 425 basis points per annum for the remaining two years. At June 30, 2013, the interest rate was 2.20%. The Credit Facility is a revolving facility maturing in May 2018 and is secured by all of the assets held by Funding I. Amounts repaid under our Credit Facility remain available for future borrowings during the revolving period. See Management s Discussion and Analysis of Financial Condition and Results of Operations Liquidity and Capital Resources for more information.

We may invest the proceeds from an offering of securities in new or existing portfolio companies, and such investments may take up to a year from the closing of such offering, in part because privately negotiated investments in illiquid securities or private middle-market companies require substantial due diligence and structuring. During this period, we may use the net proceeds from our offering to reduce then-outstanding obligations under our Credit Facility, which may dilute our net asset value per share, or to invest such proceeds in cash equivalents, U.S. government securities and other high-quality debt investments that mature in one year or less. We expect to earn yields on such investments, if any, that are lower than the interest income that we anticipate receiving in respect of investments in non-temporary investments. As a result, any distributions we make during this investment period may be lower than the distributions that we would expect to pay when such proceeds are fully invested in non-temporary investments. The management fee payable by us will not be reduced while our assets are invested in any such temporary investments. See Regulation Temporary Investments for more information.

23

SELECTED FINANCIAL DATA

We have derived the financial information below from our audited and unaudited financial data and, in the opinion of management, such information reflects all adjustments (consisting of normal recurring adjustments) that are necessary to present fairly the results of such periods. The Consolidated Statement of Operations data, Per share data and Consolidated Statement of Assets and Liabilities data for the fiscal year ended September 30, 2012, and for the period from March 4, 2011 (commencement of operation) to September 30, 2011 are derived from our Consolidated Financial Statements, which have been audited by KPMG LLP, an independent registered public accounting firm. These selected financial data should be read in conjunction with our Consolidated Financial Statements and related notes thereto and Management s Discussion and Analysis of Financial Condition and Results of Operations. Interim results as of and for the nine months ended June 30, 2013, are not necessarily indicative of the results that may be expected for the year ending September 30, 2013. The unaudited selected financial data for the nine months ended June 30, 2013 and 2012, should be read in conjunction with our consolidated financial statements and related notes thereto and Management s Discussion and Analysis of Financial Condition and Results of Operations.

For the

				roi the
	Nine Mont June 2013 ⁽¹⁾		Year ended September 30, 2012	period March 4, 2011 (commencement of operations) to September 30, 2011
(Dollar amounts in thousands, except per share data)				
Consolidated Statement of Operations data:				
Total investment income	\$ 12,773	\$ 8,611	\$ 12,099	\$ 2,947
Total expenses after Credit Facility debt issuance and excise taxes	5,831	3,845	5,789	2,626(5)
Net investment income	6,942	4,766	6,310	320
Net realized and unrealized (loss) gain	(404)	3,251	5,651	(3,793)
Net increase (decrease) in net assets resulting from operations	6,538	8,017	11,961	(3,473)
Per share data:				
Net asset value (at period end)	13.98	13.94	13.98	13.44
Net investment income ⁽²⁾	0.86	0.70	0.92	0.05
Net realized and unrealized (loss) gain ⁽²⁾	(0.05)	0.47	0.83	(0.56)
Net increase (decrease) in net assets resulting from operations ⁽²⁾	0.81	1.17	1.75	(0.51)
Distributions declared ^{(2),(3)}	0.76	0.67	0.91	0.25
Statement of Assets and Liabilities data (at period end):				
Total assets	263,249	159,613	178,367	121,075
Total investment portfolio	250,514	154,979	171,834	110,724
Credit Facility payable, at fair value	85,600	54,128	75,123	24,650
Payable for investments purchased and unfunded investments	30,515	8,230	3,358	3,313
Total net asset value	144,093	95,500	95,744	92,072
Other data:				
Total return*(4)	17.94%	19.45%	29.43%	(28.13)%
Number of portfolio companies (at period end) ⁽¹⁾	78	58	61	38
Yield on debt portfolio (at period end) ⁽¹⁾	8.1%	8.6%	8.6%	8.0%

^{*} Not annualized for a period of less than a year.

⁽¹⁾ Unaudited.

⁽²⁾ Based on the basic weighted average shares outstanding for the respective periods.

⁽³⁾ Determined based on taxable income calculated in accordance with income tax regulations which may differ from amounts determined under GAAP.

⁽⁴⁾ Based on the change in market price per share during the periods and takes into account distributions, if any, reinvested in accordance with our dividend reinvestment plan.

⁽⁵⁾ Included start-up and organizational costs.

Selected Quarterly Data (Unaudited)

(dollar amounts in thousands, except per share data)

					2013		
			Q3		Q2		Q1
		\$	4,670	\$	4,140	\$	3,963
		\$	3,217	\$	1,666	\$	2,059
		\$	(1,650)	\$	1,540	\$	(294)
		\$	1,567	\$	3,206	\$	1,765
are							
		\$	0.15	\$	0.45	\$	0.26
		\$	13.98	\$	14.10	\$	13.99
		\$	14.14	\$	13.96	\$	12.70
			20	12			
	Q4		Q3		Q2		Q1
\$	3,487	\$	3,201	\$	2,944	\$	2,467
\$	1,544	\$	1,846	\$	1,545	\$	1,375
\$	2,400	\$	(1,459)	\$	2,980	\$	1,730
\$	3,944	\$	387	\$	4,525	\$	3,105
are \$	0.58	\$	0.06	\$	0.66	\$	0.45
\$	13.98	\$	13.94	\$	14.12	\$	13.68
\$	12.67	\$	11.90	\$	11.75	\$	10.30
	20	11					
	Q4		Q3*				
\$	2,048	\$	899				
\$	1,203	\$	(883)				
\$	(4,012)	\$	219				
\$	(2,809)	\$	(664)				
\$ \$	(0.41)	\$	(0.10)				
	\$ \$ \$ \$ \$ \$ \$ \$ \$ \$ \$ \$ \$ \$ \$ \$ \$ \$ \$	Q4 \$ 3,487 \$ 1,544 \$ 2,400 \$ 3,944 are \$ 0.58 \$ 13.98 \$ 12.67 Q4 \$ 2,048 \$ 1,203 \$ (4,012)	\$ \$ \$ \$ \$ \$ \$ \$ \$ \$ \$ \$ \$ \$ \$ \$ \$ \$ \$	\$ 4,670 \$ 3,217 \$ (1,650) \$ 1,567 are \$ 0.15 \$ 13.98 \$ 14.14 20 Q4 Q3 \$ 3,487 \$ 3,201 \$ 1,544 \$ 1,846 \$ 2,400 \$ (1,459) \$ 3,944 \$ 387 are \$ 0.58 \$ 0.06 \$ 13.98 \$ 13.94 \$ 12.67 \$ 11.90 2011 Q4 Q3* \$ 2,048 \$ 899 \$ 1,203 \$ (883) \$ (4,012) \$ 219	\$ 4,670 \$ \$ 3,217 \$ \$ (1,650) \$ \$ 1,567 \$ \$ are \$ 0.15 \$ 13.98 \$ 14.14 \$ \$ 2012 Q4 Q3 \$ 3,487 \$ 3,201 \$ 1,846 \$ 1,846 \$ \$ 1,846 \$ \$ 1,846 \$ \$ 1,846 \$ \$ 1,846 \$ \$ 1,846 \$ \$ 1,846 \$ \$ 1,846 \$ \$ 1,846 \$ \$ 1,846 \$ \$ 1,846 \$ \$ 1,846 \$ \$ 1,846 \$ 1,846 \$ \$ 1,846 \$ \$ 1,846 \$ \$ 1,846 \$ \$ 1,846 \$ \$ 1,846 \$ \$ 1,8	Q3 Q2 \$ 4,670 \$ 4,140 \$ 3,217 \$ 1,666 \$ (1,650) \$ 1,540 \$ 1,567 \$ 3,206 are \$ 0.15 \$ 0.45 \$ 13.98 \$ 14.10 \$ 14.14 \$ 13.96 Q4 Q3 Q2 \$ 3,487 \$ 3,201 \$ 2,944 \$ 1,544 \$ 1,846 \$ 1,545 \$ 2,400 \$ (1,459) \$ 2,980 \$ 3,944 \$ 387 \$ 4,525 are \$ 0.58 \$ 0.06 \$ 0.66 \$ 13.98 \$ 13.94 \$ 14.12 \$ 12.67 \$ 11.90 \$ 11.75 2011 Q4 Q3* \$ 2,048 \$ 899 \$ 1,203 \$ (883) \$ (4,012) \$ 219	Q3 Q2 \$ 4,670 \$ 4,140 \$ \$ 3,217 \$ 1,666 \$ \$ (1,650) \$ 1,540 \$ \$ 1,567 \$ 3,206 \$ are \$ 0.15 \$ 0.45 \$ \$ 13.98 \$ 14.10 \$ \$ 14.14 \$ 13.96 \$ Q4 Q3 Q2 \$ 3,487 \$ 3,201 \$ 2,944 \$ \$ 1,544 \$ 1,846 \$ 1,545 \$ \$ 2,400 \$ (1,459) \$ 2,980 \$ \$ 3,944 \$ 387 \$ 4,525 \$ \$ are \$ 0.58 \$ 0.06 \$ 0.66 \$ \$ 13.98 \$ 13.94 \$ 14.12 \$ \$ 12.67 \$ 11.90 \$ 11.75 \$ 2011 Q4 Q3* \$ 2,048 \$ 899 \$ 1,203 \$ (883) \$ (4,012) \$ 219

^{*} For the period March 4, 2011 (commencement of operations) to June 30, 2011.

Market value per share at the end of the quarter

10.55 \$

12.69

^{**} Based on the weighted average shares outstanding for the respective periods.

MANAGEMENT S DISCUSSION AND ANALYSIS OF FINANCIAL CONDITION

AND RESULTS OF OPERATIONS

The information contained in this section should be read in conjunction with the selected financial data and our consolidated financial statements and notes thereto appearing elsewhere in this prospectus.

Overview

PennantPark Floating Rate Capital Ltd. is a BDC whose objectives are to generate current income and capital appreciation by investing primarily in Floating Rate Loans and other investments made to U.S. middle-market private companies.

We believe that Floating Rate Loans to U.S. middle-market private companies offer attractive risk adjusted returns due to a limited amount of capital available for such companies and the potential for rising interest rates. We use the term middle-market to refer to companies with annual revenues between \$50 million and \$1 billion. We may also invest in U.S. middle-market public companies that are thinly traded or have a small market-capitalization. Our investments are typically rated below investment grade. Securities rated below investment grade are often referred to as leveraged loans or high yield securities or junk bonds and are often higher risk compared to debt instruments that are rated above investment grade and have speculative characteristics. However, when compared to junk bonds and other non-investment grade debt, senior secured Floating Rate Loans typically have more robust capital-preserving qualities, such as historically lower default rates, than junk bonds, represent the senior source of capital in a borrower s capital structure and often have certain of the borrower s assets pledged as collateral. Our investments may have terms of three to ten years and are made to U.S. and, to a limited extent, non-U.S. corporations, partnerships and other business entities which operate in various industries and geographical regions.

Under normal market conditions, we generally expect that at least 80% of the value of our managed assets will be invested in Floating Rate Loans and other investments bearing a variable rate of interest which may, from time to time, include variable-rate derivative instruments. We generally expect that senior secured loans will represent at least 65% of our overall portfolio. We also generally expect to invest up to 35% of our overall portfolio opportunistically in other types of investments, including second-lien, high yield, mezzanine and distressed debt securities and to a lesser extent equity investments. Our investment size may generally range between \$1 million and \$10 million, on average, although we expect that this investment size will vary proportionately with the size of our capital base.

Our investment activity depends on many factors, including the amount of debt and equity capital available to middle-market companies, the level of merger and acquisition activity for such companies, the general economic environment and the competitive environment for the types of investments we make. We have used, and expect to continue to use, our Credit Facility, proceeds from the rotation of our portfolio and proceeds from public and private offerings of securities to finance our investment objectives.

Organization and Structure of PennantPark Floating Rate Capital Ltd.

PennantPark Floating Rate Capital Ltd., a Maryland corporation organized in October 2010, is a closed-end, externally managed, non-diversified investment company that has elected to be treated as a BDC under the 1940 Act. As such, we are required to comply with certain regulatory requirements. For instance, we generally have to invest at least 70% of our total assets in qualifying assets, including securities of U.S. private companies or thinly traded public companies (public companies with a market capitalization of less than \$250 million), cash, cash equivalents, U.S. government securities and high quality debt investments that mature in one year or less. In addition, for federal income tax purposes we have elected to be treated, and intend to qualify annually, as a RIC under the Code.

Our investment activities are managed by PennantPark Investment Advisers. Under our Investment Management Agreement, we have agreed to pay our Investment Adviser an annual base management fee based on our average adjusted gross total assets as well as an incentive fee based on our investment performance. We have also entered into an Administration Agreement with PennantPark Investment Administration. Under our Administration Agreement, we have agreed to reimburse the Administrator for our allocable portion of overhead and other expenses incurred by the Administrator in performing its obligations under our Administration Agreement, including rent and our allocable portion of the costs of compensation and related expenses of our Chief Compliance Officer, Chief Financial Officer and their respective staffs. Our board of directors, a majority of whom are independent of us and the Investment Adviser, supervise our activities.

Revenues

We generate revenue in the form of interest income on the debt securities we hold. Capital gains, if any, are recorded on a trade date basis upon existing investments. Our debt investments, whether in the form of senior secured loans or mezzanine debt, typically have a term of three to ten years and bear interest at a fixed or floating rate. Interest on debt securities is generally payable quarterly or semiannually. In some cases, some of our investments provide for deferred interest payments or PIK interest. The principal amount of the debt securities and any accrued but unpaid interest generally becomes due at the maturity date. In addition, we may generate revenue in the form of OID, commitment, origination, structuring or diligence fees, fees for providing managerial assistance and possibly consulting fees.

Expenses

Our primary operating expenses include the payment of a management fee to our Investment Adviser, our allocable portion of overhead under our Administration Agreement and other operating costs as detailed below. Our management fee compensates our Investment Adviser for its work in identifying, evaluating, negotiating, consummating and monitoring our investments. Additionally, we pay interest expense on the outstanding debt and undrawn commitment fees under our Credit Facility. We bear all other direct or indirect costs and expenses of our operations and transactions, including:

the cost of calculating our net asset value, including the cost of any third-party valuation services;
the cost of effecting sales and repurchases of shares of our common stock and other securities;
fees payable to third parties relating to, or associated with, making investments, including fees and expenses associated with performing due diligence an reviews of prospective investments or complementary businesses;
expenses incurred by the Investment Adviser in performing due diligence and reviews of investments;
transfer agent and custodial fees;
fees and expenses associated with marketing efforts;
federal and state registration fees and any stock exchange listing fees;
fees and expenses associated with independent audits and outside legal costs;
federal, state and local taxes;
independent directors fees and expenses;
brokerage commissions;
fidelity bond, directors and officers/errors and omissions liability insurance and other insurance premiums

direct costs such as printing, mailing, long distance telephone and staff;

costs associated with our reporting and compliance obligations under the 1940 Act and applicable federal and state securities laws; and

all other expenses incurred by either the Administrator or us in connection with administering our business, including payments under our Administration Agreement that will be based upon our allocable portion of overhead, and other expenses incurred by the Administrator in performing its obligations under our Administration Agreement, including rent and our allocable portion of the costs of compensation and related expenses of our Chief Compliance Officer, Chief Financial Officer and their respective staffs.

During periods of asset growth, we expect our general and administrative expenses to be relatively stable or decline as a percentage of total assets and increase during periods of asset declines. Incentive fees, interest expense and costs relating to future offerings of securities would be additive to the expenses described above.

27

The SEC requires that Total Estimated Annual Expenses be calculated as a percentage of average net assets in the table on page 4 of this prospectus rather than as a percentage of average total assets. Total assets include assets that have been funded with borrowed money (leverage). For reference, the table below illustrates our Total Estimated Annual Expenses as a percentage of average total assets:

Estimated Annual Expenses (as a Percentage of Average Total Assets(1))

Base management fees	1.00 % (2)
Incentive fees	0.77 % (3)
Interest on borrowed funds	0.87 % (4)
Other expenses	0.80 % (5)
Total estimated annual expenses	3.44 % (6)

- (1) Gross assets attributable to common shares equals average gross assets as of June 30, 2013, adjusted for the net proceeds of \$64.4 million issued in connection with our July 2013 offering (including the underwriters over allotment that was exercised).
- (2) The contractual management fee is calculated at an annual rate of 1.00% of our average adjusted gross assets. See Certain Relationships and Transactions Investment Management Agreement for more information.
- (3) The portion of incentive fees paid with respect to net investment income is based on actual amounts incurred and payable under our Investment Management Agreement during the three months ended June 30, 2013, annualized for a full year. Such incentive fees are based on performance, vary from year to year and are not paid unless our performance exceeds specified thresholds. Incentive fees in respect of net investment income do not include incentive fees in respect of net capital gains. The portion of our incentive fee paid in respect of net capital gains is determined and payable in arrears as of the end of each calendar year (or upon termination of the Investment Management Agreement, as of the termination date) and equals 20.0% of our realized capital gains, if any, on a cumulative basis from inception through the end of each calendar year, computed net of all realized capital losses and unrealized capital depreciation on a cumulative basis, less the aggregate amount of any previously paid capital gain incentive fees. As of June 30, 2013, our cumulative realized gains exceeded our cumulative unrealized capital gains and losses, thus, we have an accrued payable for capital gains incentive fee of \$0.3 million in accordance with U.S. generally accepted accounting principles, or GAAP. Accordingly, presented above, Incentive fees include the capital gains incentive fee accrual under GAAP and does not include an accrual for capital gains incentive fee payable under our Investment Management Agreement as of June 30, 2013. As we cannot predict our future net investment income or capital gains, the incentive fee paid in future periods, if any, may be substantially different than the fee accrued as of June 30, 2013. For more detailed information about the incentive fee, please see Certain Relationships and Transactions Investment Management Agreement for more information.
- (4) As of June 30, 2013, we had \$85.6 million in borrowings outstanding under our \$125 million Credit Facility. We may use proceeds of an offering of securities under this registration statement to repay outstanding obligations under our Credit Facility. After completing any such offering, we may continue to borrow under our Credit Facility to finance our investment objectives. We have estimated the annual interest expense on borrowed funds, which includes actual (unannualized) amendment costs incurred in connection with amending our Credit Facility but does not annualize them, and caution you that our actual interest expense will depend on prevailing interest rates and our rate of borrowing, which may be substantially higher than the estimate provided in this table. See Risk Factors Risks Relating To Our Business and Structure We currently use borrowed funds to make investments and are exposed to the typical risks associated with leverage for more information.
- (5) Other expenses includes our general and administrative expenses, professional fees, directors fees, insurance costs, expenses of our dividend reinvestment plan and the expenses of the Investment Adviser reimbursable under our Investment Management Agreement and of the Administrator reimbursable under our Administration Agreement. Such expenses are based on actual other expenses for the three months ended June 30, 2013. See the Consolidated Statement of Operations in our Consolidated Financial Statements.
- (6) The table above is intended to assist you in understanding the various costs and expenses that an investor in shares of our common stock will bear as a percentage of our average gross assets as of June 30, 2013 as-adjusted for the net proceeds in connection with our July 2013 offering as more fully described in note 1 above. However, we caution you that these percentages are estimates and may vary with changes in the market value of our investments, the amount of equity capital raised and used to invest in portfolio companies and changes in the level of expenses as a percentage of our gross assets. We may borrow money to leverage our net assets and increase our total assets and such leverage will affect both the total annual expenses and gross assets used in deriving the

ratios in the above table. Thus, any differences in the estimated expenses and the corresponding level of average asset balances will affect the estimated percentages and those differences could be material.

28

Critical Accounting Policies

The discussion of our financial condition and results of operations are based upon our Consolidated Financial Statements, which have been prepared in accordance with GAAP. The preparation of these Consolidated Financial Statements requires management to make estimates and assumptions that affect the reported amounts of assets, liabilities, revenues and expenses during the reporting period. Actual results could differ from these estimates. We may reclassify certain prior period amounts to conform to the current period presentation. We have eliminated all intercompany balances and transactions. References to the ASC serve as a single source of literature. Subsequent events are evaluated and disclosed as appropriate for events occurring through the date the Consolidated Financial Statements are issued. Changes in the economic and regulatory environment, financial markets and any other parameters used in determining such estimates could cause actual results to differ. In addition to the discussion below, we describe our critical accounting policies in the notes to our Consolidated Financial Statements.

Valuation of Portfolio Investments

Our investments generally consist of illiquid securities including debt and equity investments. Our board of directors generally uses market quotations to assess the value of our investments for which market quotations are readily available. We obtain these market values from independent pricing services or at the bid prices obtained from at least two broker/dealers if available, or otherwise from a principal market maker or a primary market dealer. If our board of directors has a bona fide reason to believe any such market quote does not reflect the fair value of an investment, it may independently value such investments by using the valuation procedure that it uses with respect to assets for which market quotations are not readily available. Investments of sufficient credit quality purchased within 60 days of maturity are valued at cost plus accreted discount, or minus amortized premium, which approximates fair value.

We expect that there may not be readily available market values for many of our investments which are or will be in our portfolio, and we value such investments at fair value as determined in good faith by or under the direction of our board of directors using a documented valuation policy described in this prospectus and a consistently applied valuation process. With respect to investments for which there is no readily available market value, the factors that the board of directors may take into account in pricing our investments at fair value include, as relevant, the nature and realizable value of any collateral, the portfolio company is ability to make payments and its earnings and discounted cash flow, the markets in which the portfolio company does business, comparison to publicly traded securities and other relevant factors. When an external event such as a purchase transaction, public offering or subsequent equity sale occurs, we consider the pricing indicated by the external event to corroborate or revise our valuation. Due to the inherent uncertainty of determining the fair value of investments that do not have a readily available market value, the price used in an actual transaction may differ from our valuations and the differences may be material.

With respect to investments for which market quotations are not readily available, or for which market quotations are deemed not reflective of the fair value, our board of directors undertakes a multi-step valuation process each quarter, as described below:

- (1) Our quarterly valuation process begins with each portfolio company or investment being initially valued by the investment professionals of our Investment Adviser responsible for the portfolio investment;
- (2) Preliminary valuation conclusions are then documented and discussed with the management of our Investment Adviser;
- (3) Our board of directors also engages independent valuation firms to conduct independent appraisals of our investments for which market quotations are not readily available or are readily available but deemed not reflective of the fair value of the investment. The independent valuation firms review management s preliminary valuations in light of its own independent assessment and also in light of any market quotations obtained from an independent pricing service, broker, dealer or market maker;
- (4) The audit committee of our board of directors reviews the preliminary valuations of our Investment Adviser and that of the independent valuation firms and responds and supplements the valuation recommendations of the independent valuation firms to reflect any comments; and
- (5) Our board of directors discusses the valuations and determines the fair value of each investment in our portfolio in good faith, based on the input of our Investment Adviser, the respective independent valuation firms and the audit committee.

29

Table of Contents

Fair value, as defined under ASC 820, is the price that we would receive upon selling an investment or pay to transfer a liability in an orderly transaction to a market participant in the principal or most advantageous market for the investment or liability. ASC 820 emphasizes that valuation techniques maximize the use of observable market inputs and minimize the use of unobservable inputs. Inputs refer broadly to the assumptions that market participants would use in pricing an asset or liability, including assumptions about risk. Inputs may be observable or unobservable. Observable inputs reflect the assumptions market participants would use in pricing an asset or liability based on market data obtained from sources independent of us. Unobservable inputs reflect the assumptions market participants would use in pricing an asset or liability based on the best information available to us on the reporting period date.

ASC 820 classifies the inputs used to measure these fair values into the following hierarchies:

- Level 1: Inputs that are quoted prices (unadjusted) in active markets for identical assets or liabilities, accessible by us at the measurement date.
- Level 2: Inputs that are quoted prices for similar assets or liabilities in active markets, or that are quoted prices for identical or similar assets or liabilities in markets that are not active and inputs that are observable for the asset or liability, either directly or indirectly, for substantially the full term, if applicable, of the financial instrument.
- Level 3: Inputs that are unobservable for an asset or liability because they are based on our own assumptions about how market participants would price the asset or liability.

A financial instrument s categorization within the valuation hierarchy is based upon the lowest level of input that is significant to the fair value measurement. Generally, most of our investments and our Credit Facility are classified as Level 3. Due to the inherent uncertainty of determining the fair value of investments that do not have a readily available market value, the price used in an actual transaction may be different than our valuation and those differences may be material. A review of fair value hierarchy classifications is conducted on a quarterly basis.

In addition to using the above inputs in cash equivalents, investments and our Credit Facility valuations, we employ the valuation policy approved by our board of directors that is consistent with ASC 820. Consistent with our valuation policy, we evaluate the source of inputs, including any markets in which our investments are trading, in determining fair value.

We adopted ASC 825-10, which provides companies with an option to report selected financial assets and liabilities at fair value, and made an irrevocable election to apply ASC 825-10 to our long-term Credit Facility. We elected to use the fair value option for our Credit Facility to align the measurement attributes of both our assets and liabilities while mitigating volatility in earnings from using different measurement attributes. Due to that election and in accordance with GAAP, we incurred expenses of \$0.5 million relating to amendment fees on the Credit Facility in the nine months ended June 30, 2013. ASC 825-10 establishes presentation and disclosure requirements designed to facilitate comparisons between companies that choose different measurement attributes for similar types of assets and liabilities and to more easily understand the effect on earnings of a company s choice to use fair value. ASC 825-10 also requires entities to display the fair value of the selected assets and liabilities on the face of the Consolidated Statement of Assets and Liabilities and changes in fair value of the Credit Facility are reported in our Consolidated Statement of Operations. For the three and nine months ended June 30, 2013, we had a net change in unrealized appreciation of zero and \$0.4 million, respectively. For the three and nine months ended June 30, 2012, we had a net change in unrealized appreciation of less than \$0.1 million and \$0.3 million, respectively. As of June 30, 2013 and September 30, 2012, the Credit Facility had unrealized depreciation of zero and \$0.4 million, respectively. We use a nationally recognized independent valuation service to measure the fair value of the Credit Facility in a manner consistent with the valuation process that the board of directors uses to value our investments.

30

Revenue Recognition

We record interest income on an accrual basis to the extent that we expect to collect such amounts. For loans and debt investments with contractual PIK interest which represents contractual interest accrued and added to the loan balance that generally becomes due at maturity, we will generally not accrue PIK interest if the portfolio company valuation indicates that such PIK interest is not collectible. We do not accrue as a receivable interest on loans and debt investments if we determine that it is probable that we will not be able to collect such interest. Loan origination fees, OID, market discount or premium are capitalized, and we then amortize such amounts as interest income or expense, as applicable, using the effective interest method. We record contractual prepayment premiums on loans and debt investments as income. Dividend income, if any, is recognized on an accrual basis on the ex-dividend date to the extent that we expect to collect such amounts.

Net Realized Gains or Losses and Net Change in Unrealized Appreciation or Depreciation

We measure realized gains or losses by the difference between the net proceeds from the repayment or sale and the amortized cost basis of the investment, using the specific identification method, without regard to unrealized appreciation or depreciation previously recognized, but considering unamortized upfront fees and prepayment penalties. Net change in unrealized appreciation or depreciation reflects the change in portfolio investment values during the reporting period, including any reversal of previously recorded unrealized appreciation or depreciation, when gains or losses are realized.

Payment-in-Kind Interest or PIK

We have investments in our portfolio which contain a PIK interest provision. PIK interest is added to the principal balance of the investment and is recorded as income. For us to maintain our status as a RIC, substantially all of this income must be paid out to stockholders in the form of dividends, even though we have not collected any cash with respect to PIK securities.

Federal Income Taxes

We have elected to be taxed, and intend to qualify annually to maintain our election to be taxed, as a RIC under Subchapter M of the Code. To maintain our RIC election, we must, among other requirements, meet certain source-of-income and quarterly asset diversification requirements. We also must annually distribute dividends of at least 90% of the sum of our ordinary income and realized net short-term capital gains in excess of realized net long-term capital losses, if any, out of the assets legally available for distribution. Although not required for us to maintain our RIC tax status, in order to preclude the imposition of a 4% nondeductible federal excise tax imposed on RICs, we must distribute during each calendar year an amount at least equal to the sum of (1) 98% of our net ordinary income for the calendar year, (2) 98.2% of our capital gain net income (i.e., the excess, if any, of capital gains over capital losses) for the one-year period ending on October 31 of the calendar year and (3) the sum of any net ordinary income plus capital gain net income for preceding years that were not distributed during such years. In addition, although we may distribute realized net capital gains (i.e., net long-term capital gains in excess of short-term capital losses), if any, at least annually, out of the assets legally available for such distributions in the manner described above, we have retained and may continue to retain such net capital gains or net ordinary income to provide us with additional liquidity.

Because federal income tax regulations differ from GAAP, distributions in accordance with tax regulations may differ from net investment income and realized gains recognized for financial reporting purposes. Differences may be permanent or temporary. Permanent differences are reclassified among capital accounts in the Consolidated Financial Statements to reflect their tax character. Temporary differences arise when certain items of income, expense, gain or loss are recognized at some time in the future.

31

PORTFOLIO AND INVESTMENT ACTIVITY

As of June 30, 2013, our portfolio totaled \$250.5 million and consisted of \$228.5 million of senior secured loans, \$13.2 million of second lien secured debt and \$8.8 million of subordinated debt, preferred and common equity investments. Our debt portfolio consisted of 91% variable-rate investments (including 88% with a LIBOR or prime floor) and 9% fixed-rate investments. Overall, the portfolio had unrealized depreciation of \$3.0 million. Our overall portfolio consisted of 78 companies with an average investment size of \$3.2 million, had a weighted average yield on debt investments of 8.1%, and was invested 91% in senior secured loans, 5% in second lien secured debt and 4% in subordinated debt, preferred and common equity investments.

As of September 30, 2012, our portfolio totaled \$171.8 million and consisted of \$150.2 million of senior secured loans, \$12.0 million of second lien secured debt and \$9.6 million of subordinated debt, preferred and common equity investments. Our debt portfolio consisted of 85% variable-rate investments (including 81% with a LIBOR or prime floor) and 15% fixed-rate investments. Overall, the portfolio had net unrealized appreciation of \$0.3 million. Our overall portfolio consisted of 61 companies with an average investment size of \$2.8 million, had a weighted average yield on debt investments of 8.6%, and was invested 87% in senior secured loans, 7% in second lien secured debt and 6% in subordinated debt, preferred and common equity investments.

As of September 30, 2011, our portfolio totaled \$110.7 million and consisted of \$91.4 million of senior secured loans, \$12.2 million of second lien secured debt, \$7.1 million of subordinated debt, preferred and common equity investments. Our portfolio consisted of 84% variable-rate investments (including 78% with a LIBOR or prime floor) and 16% fixed-rate investments. Overall, the portfolio had an unrealized depreciation of \$4.1 million. Our overall portfolio consisted of 38 companies with an average investment size of \$2.9 million, a weighted average yield on debt investments of 8.0%, and was invested 85% in senior secured loans, 9% in second lien secured debt and 6% in subordinated debt, preferred and common equity investments.

For the three months ended June 30, 2013, we invested \$114.3 million in 26 new and five existing portfolio companies with a weighted average yield on debt investments of 7.5%. Sales and repayments of investments for the three months ended June 30, 2013 totaled \$46.4 million. For the nine months ended June 30, 2013, we invested \$198.3 million in 54 new and 11 existing portfolio companies with a weighted average yield on debt investments of 8.0%. Sales and repayments of investments for the nine months ended June 30, 2013 totaled \$120.7 million.

For the three months ended June 30, 2012, we invested \$27.7 million in 11 new and two existing portfolio companies with a weighted average yield on debt investments of 9.3%. Sales and repayments of investments for the three months ended June 30, 2012 totaled \$15.4 million. For the nine months ended June 30, 2012, we invested \$99.9 million in 36 new and four existing portfolio companies with a weighted average yield on debt investments of 9.2%. Sales and repayments of investments for the nine months ended June 30, 2012 totaled \$57.0 million.

For the fiscal year ended September 30, 2012, we purchased \$128.7 million of investments issued by 47 new and seven existing portfolio companies with a weighted average yield of 8.9% on debt investments. For the same period sales and repayments of investments generated proceeds of \$71.5 million.

For the period from March 4, 2011 (commencement of operations) to September 30, 2011, we purchased \$147.5 million of investments issued by 50 portfolio companies with a weighted average yield of 7.6% on debt investments. For the same period sales and repayments of investments generated proceeds of \$33.2 million.

RESULTS OF OPERATIONS

Set forth below are the results of operations for the three and nine months ended June 30, 2013 and 2012.

Investment Income

Investment income for the three and nine months ended June 30, 2013 was \$4.7 million and \$12.8 million, respectively, and was attributable to \$3.9 million and \$10.8 million from senior secured loans, \$0.5 million and \$1.0 million from second lien secured debt investments and \$0.3 million and \$1.0 million from subordinated debt investments, respectively. This compares to investment income for the three and nine months ended June 30, 2012, which was \$3.2 million and \$8.6 million, respectively, and was attributable to \$2.7 million and \$7.0 million from senior secured loans, \$0.2 million and \$0.8 million from second lien secured debt investments and \$0.3 million and \$0.5 million from subordinated debt investments, respectively. The increase in investment income compared with the same periods in the prior year is primarily the result of deploying our proceeds from our March 2013 equity offering.

Expenses

Expenses for the three and nine months ended June 30, 2013 totaled \$1.5 million and \$5.8 million, respectively. Base management fee for the same periods totaled \$0.5 million and \$1.5 million, incentive fee totaled less than \$0.1 million and \$1.0 million, Credit Facility expenses totaled \$0.4 million and \$1.8 million (including \$0.5 million of Credit Facility amendment expenses), general and administrative expenses totaled \$0.5 million and \$1.4 million and excise taxes were \$0.1 million, respectively. This compares to expenses for the three and nine months ended June 30, 2012, which totaled \$1.4 million and \$3.8 million, respectively. Base management fee for the same periods in the prior year totaled \$0.4 million and \$1.1 million, incentive fee totaled \$(0.1) million and \$0.1 million, Credit Facility expenses totaled \$0.7 million and \$1.3 million (including \$0.3 million of non-recurring expenses) and general and administrative expenses totaled \$0.4 million and \$1.4 million, respectively. The increase in management fee, incentive fee and Credit Facility expenses was due to the growth of our portfolio and expanding our borrowing capacity under our Credit Facility.

Net Investment Income

Net investment income totaled \$3.2 million and \$7.0 million, or \$0.31 and \$0.86 per share, for the three and nine months ended June 30, 2013, respectively. Net investment income totaled \$1.8 million and \$4.8 million, or \$0.27 and \$0.70 per share, for the three and nine months ended June 30, 2012, respectively. The increase in net investment income was due to a larger portfolio and higher yielding assets offset by higher Credit Facility expenses and management and incentive fees

32

Net Realized Gains or Losses

Sales and repayments of investments for the three and nine months ended June 30, 2013 totaled \$46.4 million and \$120.7 million and realized gains totaled \$1.7 million and \$3.2 million, respectively. Sales and repayments of investments for the three and nine months ended June 30, 2012 totaled \$15.4 million and \$57.0 million and realized gains totaled \$0.2 million and \$0.6 million, respectively. The increase in realized gains was driven by a higher volume of sales and early repayments than the comparable periods in the prior year.

Unrealized Appreciation or Depreciation on Investments and Credit Facility

For the three and nine months ended June 30, 2013, we reported unrealized depreciation on investments of \$3.3 million and \$3.2 million, respectively. For the three and nine months ended June 30, 2012, we reported unrealized (depreciation) appreciation on investments of \$(1.7) million and \$2.4 million, respectively. As of June 30, 2013 and September 30, 2012, net unrealized (depreciation) appreciation on investments totaled \$(3.0) million and \$0.3 million, respectively. The decrease in unrealized appreciation for current periods compared to prior periods was the result of the reversal of unrealized gains upon exiting our investments and changes in market values.

For the three and nine months ended June 30, 2013, our long-term Credit Facility had a change in unrealized appreciation of zero and \$0.4 million, respectively. For the three and nine months ended June 30, 2012, our long-term Credit Facility had a change in unrealized depreciation of less than \$0.1 million and \$0.3 million, respectively. As of June 30, 2013 and September 30, 2012, net unrealized depreciation on our long-term Credit Facility totaled zero and \$0.4 million, respectively. The change in unrealized appreciation for current periods compared to prior periods was the result of changes in the leveraged credit markets.

Net Increase in Net Assets Resulting from Operations

Net increase in net assets resulting from operations totaled \$1.6 million and \$6.5 million, or \$0.15 and \$0.81 per share, respectively, for the three and nine months ended June 30, 2013. This compares to a net increase in net assets resulting from operations which totaled \$0.4 million and \$8.0 million, or \$0.06 and \$1.17 per share, respectively, for the three and nine months ended June 30, 2012. The decrease in net assets resulting from operations compared to last year was due to changes in the market values of our investments.

RESULTS OF OPERATIONS

Set forth below are the results of operations for the year ended September 30, 2012 and the period from March 4, 2011 (commencement of operations) to September 30, 2011.

Investment Income

Investment income for the year ended September 30, 2012 was \$12.1 million and was primarily attributable to \$9.9 million from senior secured loans, \$1.0 million from second lien secured debt investments and \$1.2 million from subordinated debt investments. This compares to investment income for the period March 4, 2011 (commencement of operations) to September 30, 2011, which was \$2.9 million, and was attributable to \$2.3 million from senior secured loan investments, \$0.5 million from second lien secured debt investments, and \$0.1 million from subordinated debt investments. The increase in interest income over the prior year was due to both a full year of operation and the increased size of our portfolio.

Expenses

Expenses for the year ended September 30, 2012 totaled \$5.8 million. Base management fees for the same period totaled \$1.5 million, performance-based incentive fees totaled \$0.6 million (including \$0.3 million accrued but not to be paid under GAAP unless the net unrealized gains are realized), Credit Facility expenses totaled \$1.8 million (including \$0.3 million of amendment expenses) and general and administrative expenses totaled \$1.9 million. We expect our Credit Facility expenses and management fees to continue to increase as a result of growth in our portfolio. Additionally, general and administrative costs increased over the prior year due to a full year of operations.

Expenses for the period March 4, 2011 (commencement of operations) to September 30, 2011, totaled \$2.6 million. Base management fee for the same period totaled \$0.4 million, debt-issuance cost (non-recurring) totaled \$1.4 million, credit facility expenses totaled \$0.1 million and general and administrative expenses totaled \$0.7 million. Expenses include organizational cost associated with starting up our operations.

Net Investment Income

Net investment income totaled \$6.3 million, or \$0.92 per share, for the year ended September 30, 2012. This compares to net investment income which totaled \$0.3 million or \$0.05 per share for the period March 4, 2011 (commencement of operations) to September 30, 2011.

Net Realized Gains or Losses

Sales and repayments of investments for the year ended September 30, 2012 totaled \$71.5 million and realized gains totaled \$0.9 million, due to sales and repayments of our debt investments. This compares to sales and repayments of long-term investments for the period March 4, 2011 (commencement of operations) to September 30, 2011 which totaled \$33.2 million and net realized gains which totaled \$0.3 million. The increase in sales and repayments of investments was due to shorter-term investment opportunities.

Unrealized Appreciation or Depreciation on Investments and Credit Facility

For the year ended September 30, 2012 and for the period March 4, 2011 (commencement of operations) to September 30, 2011, we reported unrealized appreciation (depreciation) on investments of \$4.4 million and \$(4.1) million, respectively. As of September 30, 2012 and September 30, 2011, net unrealized appreciation (depreciation) on investments totaled \$0.3 million and \$(4.1) million, respectively. Net change in unrealized appreciation on investments over the prior year was the result of changes in the overall leveraged finance markets.

For the year ended September 30, 2012 and for the period March 4, 2011 (commencement of operations) to September 30, 2011, our long-term Credit Facility had a change in unrealized depreciation of \$0.4 million and zero, respectively. As of September 30, 2012 and September 30, 2011, net unrealized depreciation on our long-term Credit Facility totaled \$0.4 million and zero, respectively. The net change in unrealized appreciation on the Credit Facility over the prior year was due to amending the terms and changes in the leveraged finance markets.

Net Increase or Decrease in Net Assets Resulting from Operations

Net increase in net assets resulting from operations totaled \$12.0 million, or \$1.75 per share, respectively, for the year ended September 30, 2012. This increase in net assets from operations was due to the continued growth in net investment income and both realized and unrealized appreciation on investments. We continue to find both long-term and short-term investment opportunities to grow net assets from operations.

Net decrease in net assets resulting from operations totaled \$3.5 million, or \$0.51 per share for the period March 4, 2011 (commencement of operations) to September 30, 2011.

33

LIQUIDITY AND CAPITAL RESOURCES

Our liquidity and capital resources are derived from public offerings, our Credit Facility, cash flows from operations, including investment sales and repayments, and income earned. Our primary use of funds from operations includes investments in portfolio companies and payments of fees and other operating expenses we incur. We have used, and expect to continue to use, our Credit Facility, the rotation of our portfolio and proceeds from public and private offerings of securities to finance our investment objectives.

Funding I s Credit Facility with the Lender, is \$125 million, subject to satisfaction of certain conditions and the regulatory restrictions that the 1940 Act imposes on us as a BDC, has an interest rate spread above LIBOR of 200 basis points, a maturity date of May 2018 and a revolving period ending in May 2016. As of June 30, 2013 and September 30, 2012 and 2011, Funding I had \$85.6 million, \$75.5 million and \$24.7 million of outstanding borrowings under the Credit Facility, respectively, and carried an interest rate of 2.20%, 2.47% and 2.53%, respectively, excluding the 0.375%, 0.375% and 0.500% undrawn commitment fee, respectively.

Until May 2016, or the revolving period, the Credit Facility bears interest at LIBOR plus 200 basis points and, after the revolving period, the rate sets to LIBOR plus 425 basis points for the remaining two years, maturing in May 2018. The Credit Facility is secured by all of the assets of Funding I. Both PennantPark Floating Rate Capital Ltd. and Funding I have made customary representations and warranties and are required to comply with various covenants, reporting requirements and other customary requirements for similar credit facilities.

The Credit Facility, as amended, contains covenants including but not limited to restrictions of loan size, industry requirements, average life of loans, geographic and individual portfolio concentrations, minimum portfolio yield and loan payment frequency. Additionally, the Credit Facility requires the maintenance of a minimum equity investment in Funding I and income ratio as well as restrictions on certain payments and issuance of debt. For instance, we must maintain at least \$25 million in equity and must maintain an interest coverage ratio of at least 125%. The Credit Facility compliance reporting is prepared on a basis of accounting other than GAAP. For a complete list of such covenants see the amended and restated revolving credit and security agreement filed as an exhibit to Form 10-Q filed on August 9, 2012 and the third amendment thereto filed as an exhibit to Form 10-Q filed May 9, 2013. As of June 30, 2013, we were in compliance with the covenants relating to our Credit Facility.

We own 100% of the equity interest in Funding I and treat the indebtedness of Funding I as our leverage. In accordance with the 1940 Act, with certain limited exceptions, we are only allowed to borrow amounts such that we are in compliance with our asset coverage ratio after such borrowing. Our Investment Adviser serves as collateral manager to Funding I under the Credit Facility.

Our interest in Funding I (other than the management fee) is subordinate in priority of payment to every other obligation of Funding I and is subject to certain payment restrictions set forth in the Credit Facility. We may receive cash distributions on our equity interests in Funding I only after it has made (1) all required cash interest and, if applicable, principal payments to the Lender, (2) required administrative expenses and (3) claims of other unsecured creditors of Funding I. We cannot assure you that there will be sufficient funds available to make any distributions to us or that such distributions will meet our expectations from Funding I. The Investment Adviser has irrevocably directed that all management fee owed with respect to such services are to be paid to the Company so long as the Investment Adviser remains the collateral manager.

We may raise equity or debt capital through both registered offerings and private offerings of securities and by securitizing a portion of our investments among other considerations. Furthermore, our Credit Facility availability depends on various covenants and restrictions as discussed in the preceding paragraphs. The primary use of existing funds and any funds raised in the future is expected to be for repayment of indebtedness, investments in portfolio companies, cash distributions to our shareholders or for other general corporate purposes. In March 2013, we completed a follow-on public offering, including the underwriters exercise of the overallotment option, of 3,450,000 shares of common stock at a public offering price of \$14.00 per share for gross proceeds of \$48.3 million and net proceeds of \$47.9 million after offering expenses. Our Investment Adviser paid the entire sales load of \$1.4 million in connection with this offering.

At June 30, 2013 and September 30, 2012 and 2011, we had cash equivalents of \$6.9 million, \$3.8 million and \$7.0 million, respectively, available for investing and general corporate purposes. We believe our liquidity and capital resources are sufficient to take advantage of market opportunities.

Our operating activities used cash of \$47.1 million for the nine months ended June 30, 2013, and our financing activities provided cash of \$50.2 million for the same period. Our operating activities used cash primarily for our investment activity that was offset by our financing activities, which provided cash primarily from a public offering and net repayments under the Credit Facility.

Our operating activities used cash of \$28.9 million for the nine months ended June 30, 2012, and our financing activities provided cash of \$25.2 million for the same period. Our operating activities used cash primarily for our investment activity that was financed by net draws under the Credit Facility.

Our operating activities used cash of \$47.8 million for the year ended September 30, 2012, and our financing activities provided net cash proceeds of \$44.7 million for the same period. Our operating activities used cash primarily for our investment activity that was provided from net draws under the Credit Facility.

Our operating activities used cash of \$113.7 million for the period March 4, 2011 (commencement of operations) to September 30, 2011, and our financing activities provided net cash proceeds of \$120.7 million for the same period. Our operating activities used cash primarily for our investment activity that was provided from, primarily, proceeds from our initial public offering of common stock and draws under our Credit Facility.

34

CONTRACTUAL OBLIGATIONS

A summary of our significant contractual payment obligations as of June 30, 2013, including borrowings under our Credit Facility and other contractual obligations, is as follows:

			Payments du	s)			
			Less than 1-3		3-5	More than	
	Т	otal	1 voon	Moore	voon	g.	5 years
			1 year	years	year	•	5 years
Credit Facility	\$	85.6	\$	\$	\$	85.6	\$

We have entered into certain contracts under which we have material future commitments. Under our Investment Management Agreement, which was re-approved by our board of directors, including a majority of our independent directors, in February 2013, PennantPark Investment Advisers serves as our Investment Adviser. Payments under our Investment Management Agreement in each reporting period are equal to: (1) a management fee equal to a percentage of the value of our gross assets and (2) an incentive fee based on our performance.

Under our Administration Agreement, which was re-approved by the board of directors, including a majority of our independent directors, in February 2013, the Administrator furnishes us with office facilities and administrative services necessary to conduct our day-to-day operations. If requested to provide managerial assistance to our portfolio companies, we or the Administrator will be paid an additional amount based on the services provided. Payment under our Administration Agreement is based upon our allocable portion of the Administrator s overhead in performing its obligations under our Administration Agreement, including rent, technology systems, insurance and our allocable portion of the costs of our Chief Compliance Officer, Chief Financial Officer and their respective staffs.

If any of our contractual obligations discussed above are terminated, our costs under new agreements that we enter into may increase. In addition, we will likely incur significant time and expense in locating alternative parties to provide the services we expect to receive under our Investment Management Agreement and our Administration Agreement. Any new investment management agreement would also be subject to approval by our stockholders.

In connection with our initial public offering, the Investment Adviser paid to the underwriters 2% of the sales load, or approximately \$2.1 million in the aggregate, with respect to the offering of shares of our common stock. We (and indirectly our stockholders) agreed to repay this amount (a) if during any four consecutive calendar quarter-periods ending on or after April 13, 2012 our Pre-Incentive Fee Net Investment Income equaled or exceeded 1.75% (7.0% annualized) of our net assets at the beginning of such period (as adjusted for any issuances or repurchases of shares of our common stock) or (b) upon our liquidation. Based on actual returns, we met the conditions for repayment to the Investment Adviser at the end of the quarter ended December 31, 2012 and repaid approximately \$2.1 million to the Investment Adviser, which then used such amount to purchase shares of our common stock in the secondary market.

35

Off-Balance Sheet Arrangements

We currently engage in no off-balance sheet arrangements, including any risk management of commodity pricing or other hedging practices.

Distributions

In order to qualify as a RIC and to not be subject to corporate-level tax on income, we are required, under Subchapter M of the Code, to distribute annually dividends of at least 90% of the sum of our ordinary income and realized net short-term capital gains in excess of realized net long-term capital losses, if any, out of the assets legally available for distribution. Although not required for us to maintain our RIC tax status, in order to preclude the imposition of a 4% nondeductible federal excise tax imposed on RICs, we may distribute during each calendar year an amount at least equal to the sum of (1) 98% of our net ordinary income for the calendar year, (2) 98.2% of our capital gain net income (i.e., the excess, if any of capital gains over capital losses) for the one-year period ending on October 31 of the calendar year and (3) the sum of any net ordinary income and capital gain net income for preceding years that were not distributed during such years. In addition, although we may distribute realized net capital gains (i.e. net long-term capital gains in excess of short-term capital losses), if any, at least annually, out of the assets legally available for such distributions, we may retain such net capital gains or net ordinary income to provide us with additional liquidity.

During the three and nine months ended June 30, 2013, we declared to stockholders distributions of \$0.263 and \$0.765 per share, for total distributions of \$2.7 million and \$6.1 million, respectively. For the same periods in the prior year, we declared distributions of \$0.235 and \$0.670 per share, respectively, for total distributions of \$1.6 million and \$4.6 million, respectively. During the year ended September 30, 2012, we declared distributions of \$0.91 per share for total distributions of \$6.2 million. For the period March 4, 2011 (commencement of operations) to September 30, 2011, we declared distributions of \$0.25 per share for a total distribution of \$1.7 million. We monitor available net investment income to determine if a tax return of capital may occur for the fiscal year. To the extent our taxable earnings fall below the total amount of our distributions for any given fiscal year, a portion of those distributions may be deemed to be a tax return of capital to our common stockholders. Tax characteristics of all distributions will be reported to stockholders on Form 1099-DIV after the end of the calendar year and in our periodic reports filed with the SEC.

We intend to continue to distribute monthly distributions to our stockholders. Our monthly distributions, if any, are determined by our board of directors quarterly.

We maintain an opt out dividend reinvestment plan for our common stockholders. As a result, if we declare a dividend, then stockholders cash dividends will be automatically reinvested in additional shares of our common stock, unless they specifically opt out of the dividend reinvestment plan so as to receive cash dividends. We cannot assure stockholders that they will receive any dividends and distributions at a particular level.

We may not be able to achieve operating results that will allow us to make dividends and distributions at a specific level or to increase the amount of these dividends and distributions from time to time. In addition, we may be limited in our ability to make dividends and distributions due to the asset coverage test for borrowings applicable to us as a BDC under the 1940 Act and due to provisions in future credit facilities. If we do not distribute a certain percentage of our income annually, we will suffer adverse tax consequences, including possible loss of RIC status. We cannot assure stockholders that they will receive any dividends and distributions at a particular level.

Recent Developments

In connection with our July 2013 public offering, we issued approximately 4.6 million shares (including underwriters overallotment option) of common stock at a public offering price of \$14.20 per share, raising approximately \$65.1 million in gross proceeds.

Quantitative And Qualitative Disclosures About Market Risk

We are subject to financial market risks, including changes in interest rates. As of June 30, 2013, our debt portfolio consisted of 91% variable-rate investments (including 88% with a LIBOR or prime floor) and 9% fixed-rate investments. The variable-rate loans are usually based on a LIBOR rate and typically have durations of three months after which they reset to current market interest rates. Variable-rate investments subject to a floor generally reset by reference to the current market index after one to nine months only if the index exceeds the floor. In regards to variable-rate instruments with a floor, we do not benefit from increases in interest rates until such rates exceed the floor and thereafter benefit from market rates above any such floor. In contrast, our cost of funds, to the extent it is not fixed, will fluctuate with changes in interest rates.

Assuming that the most recent statement of assets and liabilities was to remain constant, and no actions were taken to alter the existing interest rate sensitivity, the following table shows the annualized impact of hypothetical base rate changes in interest rates.

 $\begin{array}{c|c} \textbf{Change In Interest} \\ \textbf{Income, Net Of} \\ \textbf{Change In Interest Rates} & \textbf{Interest Expense} \\ \textbf{Up } 1\% & (760,458) & \$ & (0.07) \\ \end{array}$

Up 2%	144,173	\$ 0.01
Up 3%	1,635,040	\$ 0.16
Up 4%	3.125,906	\$ 0.30

Although management believes that this measure is indicative of our sensitivity to interest rate changes, it does not adjust for potential changes in the credit market, credit quality, size and composition of the assets on the Consolidated Statement of Assets and Liabilities and other business developments that could affect net increase in net assets resulting from operations or net investment income. Accordingly, no assurances can be given that actual results would not differ materially from the statement above.

Because we borrow money to make investments, our net investment income is dependent upon the difference between the rate at which we borrow funds and the rate at which we invest these funds as well as our level of leverage. As a result, there can be no assurance that a significant change in market interest rates will not have a material adverse effect on our net investment income or net assets.

We may hedge against interest rate fluctuations by using standard hedging instruments such as futures, options and forward contracts subject to the requirements of the 1940 Act and applicable commodities laws. While hedging activities may insulate us against adverse changes in interest rates, they may also limit our ability to participate in benefits of lower interest rates with respect to our portfolio of investments with fixed interest rates. During the periods covered by this prospectus, we did not engage in interest rate hedging activities.

36

SENIOR SECURITIES

Information about our senior securities shown in the following table as of June 30, 2013 has been derived from our unaudited Consolidated Financial Statements. Information about our senior securities shown in the following table as of September 30, 2012 and 2011 has been derived from our Consolidated Financial Statements which have been audited by KPMG LLP, an independent registered public accounting firm. This information about our senior securities should be read in conjunction with our Consolidated Financial Statements and related notes thereto and Management s Discussion and Analysis of Financial Condition and Results of Operations for more information.

		Asset	Average
		Coverage	Market
	Total Amount	per Unit (2)	Value Per
Class and Year Credit Facility	Outstanding (1)	(unaudited)	Unit (3)
Fiscal 2013 (as of June 30, 2013)			
	\$85,600	\$2,683	N/A
Fiscal 2012			
	\$75,500	\$2,275	N/A
Fiscal 2011			
	\$24,650	\$4,735	N/A

- (1) Total cost of each class of senior securities outstanding at the end of the period presented in thousands (000s).
- (2) The asset coverage ratio for a class of senior securities representing indebtedness is calculated as our consolidated total assets, less all liabilities and indebtedness not represented by senior securities, divided by senior securities representing indebtedness. This asset coverage ratio is multiplied by \$1,000 to determine the Asset Coverage Per Unit.
- (3) Not applicable, as senior securities are not registered for public trading.

PRICE RANGE OF COMMON STOCK

Our common stock is traded on the NASDAQ Global Select Market under the symbol PFLT. The following table lists the high and low closing sale price for our common stock, the closing sale price as a percentage of net asset value, or NAV, and monthly distributions per share since April 8, 2011 (initial public offering). On August 8, 2013, the last reported closing price of our common stock was \$14.02 per share.

				Premium/ (Discount) of (Discount) of		
Period	NAV ⁽¹⁾	Closin; High	g Price Low	High Closing Price to NAV (2)	Low Closing Price to NAV (2)	Distributions Declared
Fiscal year ending September 30, 2013						
Fourth quarter (through August 8, 2013)	\$ N/A	\$ 14.60	\$ 13.81	N/A%	N/A%	\$ 0.1750(3)
Third quarter	13.98	14.90	13.82	7	(1)	0.2625
Second quarter	14.10	14.43	12.94	2	(8)	0.2550
First quarter	13.99	13.30	12.35	(5)	(12)	0.2475
Fiscal year ended September 30, 2012						
Fourth quarter	13.98	13.03	11.85	(7)	(15)	0.2400
Third quarter	13.94	11.93	11.46	(14)	(18)	0.2350
Second quarter	14.12	12.10	10.52	(14)	(25)	0.2250
First quarter	13.68	11.03	10.01	(19)	(27)	0.2100
Fiscal year ended September 30, 2011						
Fourth quarter	13.44	12.85	10.34	(4)	(23)	0.2000
Third quarter*	14.06	13.70	12.27	(3)	(13)	0.0500

⁽¹⁾ NAV per share is determined as of the last day in the relevant quarter and therefore may not reflect the NAV per share on the date of the high and low sales prices. The NAVs shown are based on outstanding shares at the end of each period. See Determination of Net Asset Value for more information.

(2) Calculated as of the respective high or low closing sales price divided by the quarter-end NAV.

Shares of BDCs may trade at a market price that is less than the NAV that is attributable to those shares. Our shares have traded above and below our NAV. Our shares traded on the NASDAQ Global Select Market at \$14.14 and \$12.67 as of June 30, 2013 and September 30, 2012, respectively. Our NAV was \$13.98 and \$13.98 per share, as of June 30, 2013 and September 30, 2012, respectively. The possibility that our shares of common stock will trade at a discount from NAV or at a premium that is unsustainable over the long term is separate and distinct from the risk that our NAV will decrease. It is not possible to predict whether our shares will trade at, above or below NAV in the future.

⁽³⁾ Includes dividend of \$0.0875 per share payable September 3, 2013 to shareholders of record as of August 21, 2013.

^{*} From April 8, 2011 (initial public offering) to June 30, 2011.

SALES OF COMMON STOCK BELOW NET ASSET VALUE

Our stockholders may approve our ability to sell shares of our common stock below our then current NAV per share in one or more public offerings of our common stock. In making a determination that an offering below NAV per share is in our and our stockholders best interests, our board of directors, a majority of our directors who have no financial interest in the sale and a majority of our independent directors considered a variety of factors, including:

The effect that an offering below NAV per share would have on our stockholders, including the potential dilution they would experience as a result of the offering;

The amount per share by which the offering price per share and the net proceeds per share are less than the most recently determined NAV per share;

The relationship of recent market prices of our common stock to NAV per share and the potential impact of the offering on the market price per share of our common stock;

Whether the estimated offering price would closely approximate the market value of our shares, less distributing commissions or discounts, and would not be below current market price;

The potential market impact of being able to raise capital in the current financial market;

The nature of any new investors anticipated to acquire shares in the offering;

 $The \ anticipated \ rate \ of \ return \ on \ and \ quality, \ type \ and \ availability \ of \ investments;$

The leverage available to us both before and after the offering and other borrowing terms; and

The potential investment opportunities available relative to the potential dilutive effect of additional capital at the time of the offering. Our board of directors will also consider the fact that a sale of shares of common stock at a discount will benefit our Investment Adviser, as the Investment Adviser will earn additional investment management fees on the proceeds of such offerings, as it would from the offering of any other securities of us or from the offering of common stock at a premium to NAV per share.

Sales by us of our common stock at a discount from NAV pose potential risks for our existing stockholders whether or not they participate in the offering, as well as for new investors who participate in the offering.

We will not seek to sell shares under a prospectus supplement to the registration statement, or a post-effective amendment to the registration statement, of which this prospectus forms a part (the current registration statement) if the cumulative dilution to our NAV per share arising from offerings from the effective date of the current registration statement through and including any follow-on offering would exceed 15% based on the anticipated pricing of such follow-on offering. This limit would be measured separately for each offering pursuant to the current registration statement by calculating the percentage dilution or accretion to aggregate NAV from that offering and then summing the anticipated percentage dilution from each subsequent offering. For example, if our most recently determined NAV per share at the time of the first offering is \$10.00, and we have 100 million shares outstanding, the sale of an additional 25 million shares at net proceeds to us of \$5.00 per share (a 50% discount) would produce dilution of 10.0%. If we subsequently determined that our NAV per share increased to \$11.00 on the then outstanding 125 million shares and contemplated an additional offering, we could, for example, propose to sell approximately 31.25 million additional shares at a price that would be expected to yield net proceeds to us of \$8.25 per share, resulting in incremental dilution of 5.0%, before we would reach the aggregate 15% limit. If we file a new post-effective amendment, the threshold would reset.

The following three headings and accompanying tables explain and provide hypothetical examples assuming proceeds are temporarily invested in cash equivalents on the impact of an offering at a price less than NAV per share on three different sets of investors:

existing stockholders who do not purchase any shares in the offering;

existing stockholders who purchase a relatively small amount of shares in the offering or a relatively large amount of shares in the offering; and

new investors who become stockholders by purchasing shares in the offering.

39

Impact on Existing Stockholders who do not Participate in the Offering

Our existing stockholders who do not participate, or who are not given the opportunity to participate in an offering below NAV per share or who do not buy additional shares in the secondary market at the same or lower price we obtain in the offering (after expenses and commissions) face the greatest potential risks. All stockholders will experience an immediate decrease (often called dilution) in the NAV of the shares they hold. Stockholders who do not participate in the offering will also experience a disproportionately greater decrease in their participation in our earnings and assets and their voting power than stockholders who do participate in the offering. All stockholders may also experience a decline in the market price of their shares, which often reflects, to some degree, announced or potential increases and decreases in NAV per share. This decrease could be more pronounced as the size of the offering and level of discounts increase.

The following examples illustrate the level of NAV dilution that would be experienced by a nonparticipating stockholder in three different hypothetical common stock offerings of different sizes and levels of discount from NAV per share, although it is not possible to predict the level of market price decline that may occur. Actual sales prices and discounts may differ from the presentation below.

The examples assume that Company XYZ has 1,000,000 shares of common stock outstanding, \$15,000,000 in total assets and \$5,000,000 in total liabilities. The current NAV and NAV per share are thus \$10,000,000 and \$10.00, respectively. The table below illustrates the dilutive effect on nonparticipating Stockholder A of (1) an offering of 50,000 shares (5% of the outstanding shares) at \$9.50 per share after offering expenses and commission (a 5% discount from NAV); (2) an offering of 100,000 shares (10% of the outstanding shares) at \$9.00 per share after offering expenses and commissions (a 10% discount from NAV); and (3) an offering of 200,000 shares (20% of the outstanding shares) at \$8.00 per share after offering expenses and commissions (a 20% discount from NAV).

	D.	Example 1 5% Offering at 5% Discount		Examp 10% Off at 10% Di	ering scount	Example 3 20% Offering at 20% Discount		
	Prior to Sale Below NAV	Following Sale	% Change	Following Sale	% Change	Following Sale	% Change	
Offering Price	DOLOW IVITY	Saic	Change	Suic	Ciminge	guie	Change	
Price per share to public								
Net offering proceeds per share to issuer		\$ 10.05		\$ 9.52		\$ 8.47		
Decrease to NAV		\$ 9.50		\$ 9.00		\$ 8.00		
Total shares outstanding	1,000,000	1,050,000	5.00 %	1,100,000	10.00%	1,200,000	20.00 %	
NAV per share	\$ 10.00	\$ 9.98	(0.20)%	\$ 9.91	(0.90)%	\$ 9.67	(3.30)%	
Dilution to Stockholder A								
Shares held by stockholder A	10,000	10,000		10,000		10,000		
Percentage held by stockholder A	22,000	,		,		,,		
	1.0%	0.95%	(5.00)%	0.91%	(9.00)%	0.83%	(17.00)%	
Total Asset Values								

Total NAV held by stockholder A								
	\$ 100,000	\$ 99,800	(0.20)%	\$	99,100	(0.90)%	\$ 96,700	(3.30)%
Total investment by stockholder A (assumed to be \$10.00 per share)	,	,,,,,,,,,,	(2.23)		,,,,,,,,	(0,2),1	, ,,, , ,	(0.00)//
	\$ 100,000	\$ 100,000		\$	100,000		\$ 100,000	
Total dilution to stockholder A (total NAV less total investment)	·	·			,		·	
		\$ (200)		\$	(900)		\$ (3,300)	
Per Share Amounts								
NAV per share held by stockholder A				_				
Investment per share held by stockholder A (assumed to be \$10.00 per share on shares held prior to sale)		\$ 9.98		\$	9.91		\$ 9.67	
	\$ 10.00	\$ 10.00		\$	10.00		\$ 10.00	
Dilution per share held by stockholder A (NAV per share less investment per share)								
		\$ (0.02)		\$	(0.09)		\$ (0.33)	
Percentage dilution to stockholder A (dilution per share divided by investment per share)								
			(0.20)%			(0.90)%		(3.30)%

40

Impact on Existing Stockholders who Participate in the Offering

Our existing stockholders who participate in an offering below NAV per share or who buy additional shares in the secondary market at the same or lower price as we obtain in the offering (after expenses and commissions) will experience the same types of NAV dilution as the nonparticipating stockholders, albeit at a lower level, to the extent they purchase less than the same percentage of the discounted offering as their interest in our shares immediately prior to the offering. The level of NAV dilution on an aggregate basis will decrease as the number of shares such stockholders purchase increases. Existing stockholders who buy more than such percentage will experience NAV dilution but will, in contrast to existing stockholders who purchase less than their proportionate share of the offering, experience an increase (often called accretion) in NAV per share over their investment per share and will also experience a disproportionately greater increase in their participation in our earnings and assets and their voting power than our increase in assets, potential earning power and voting interests due to the offering. The level of accretion will increase as the excess number of shares such stockholder purchases increases. Even a stockholder who over-participates will, however, be subject to the risk that we may make additional discounted offerings in which such stockholder does not participate, in which case such a stockholder will experience NAV dilution as described above in such subsequent offerings. These stockholders may also experience a decline in the market price of their shares, which often reflects to some degree announced or potential increases and decreases in NAV per share. This decrease could be more pronounced as the size of the offering and level of discount to NAV increases.

The examples assume that Company XYZ has 1,000,000 shares of common stock outstanding, \$15,000,000 in total assets and \$5,000,000 in total liabilities. The current NAV and NAV per share are thus \$10,000,000 and \$10.00, respectively. The table below illustrates the (dilutive) and accretive effect in the hypothetical 20% discount offering from the prior chart for stockholder A that acquires shares equal to (1) 50% of their proportionate share of the offering (i.e. 1,000 shares which is 0.50% of the offering of 200,000 shares rather than their 1.00% proportionate share) and (2) 150% of their proportionate share of the offering (i.e. 3,000 shares which is 1.50% of the offering of 200,000 shares rather than their 1.00% proportionate share). The prospectus supplement pursuant to which any discounted offering is made will include a chart for this example based on the actual number of shares in such offering and the actual discount from the most recently determined NAV per share.

		50% Partici	pation	150% Participation			
	Prior to Sale	Following	%	Following	%		
Offician Duice	Below NAV	Sale	Change	Sale	Change		
Offering Price							
Price per share to public							
		\$ 8.47		\$ 8.47			
Net proceeds per share to issuer							
		\$ 8.00		\$ 8.00			
Increases in Shares and Decrease to NAV							
Total shares outstanding							
Total shares outstanding							
	1,000,000	1,200,000	20.00%	1,200,000	20.00%		
NAV per share	2,000,000	2,20,000		2,200,000			
	\$ 10.00	\$ 9.67	(3.30)%	\$ 9.67	(3.30)%		
(Dilution)/Accretion to Participating Stockholder A							
Shares held by stockholder A							
Shares held by stockholder A							
	10,000	11,000	10.00%	13,000	30.00%		
Percentage held by stockholder A	10,000	11,000	10.00 /6	15,000	30.00 /0		
	1.0%	0.92%	(8.00)%	1.08%	8.00%		
Total Asset Values							

Total NAV held by stockholder A					
	\$ 100,000	\$ 106,370	6.37%	\$ 125,710	25.71%
Total investment by stockholder A (assumed to be \$10.00 per share on shares held prior to sale)					
	\$ 100,000	\$ 108,470	8.47%	\$ 125,410	25.41%
Total (dilution)/accretion to stockholder A (total NAV less total investment)	·	·		ŕ	
		(2,100)		\$ 300	
Per Share Amounts					
NAV per share held by stockholder A					
		\$ 9.67		\$ 9.67	
Investment per share held by stockholder A (assumed to be \$10.00 per share on shares held prior to sale)					
	\$ 10.00	\$ 9.86	(1.40)%	\$ 9.65	(3.50)%
(Dilution)/accretion per share held by stockholder A (NAV per share less investment per share)			` '		
		\$ (0.19)		\$ 0.02	
Percentage (dilution)/accretion to stockholder A (dilution/accretion per share divided by investment per share)					
			(1.93)%		0.21%

41

Impact on New Investors

The following examples illustrate the level of NAV dilution or accretion that would be experienced by a new stockholder in three different hypothetical common stock offerings of different sizes and levels of discount from NAV per share, although it is not possible to predict the level of market price decline that may occur. Actual sales prices and discounts may differ from the presentation below.

Investors who are not currently stockholders, but who participate in an offering below NAV and whose investment per share is greater than the resulting NAV per share due to selling compensation and expenses paid by us will experience an immediate decrease, albeit small, in the NAV of their shares and their NAV per share compared to the price they pay for their shares. Investors who are not currently stockholders and who participate in an offering below NAV per share and whose investment per share is also less than the resulting NAV per share due to selling compensation and expenses paid by us being significantly less than the discount per share, will experience an immediate increase in the NAV of their shares and their NAV per share compared to the price they pay for their shares. All these investors will experience a disproportionately greater participation in our earnings and assets and their voting power than our increase in assets, potential earning power and voting interests. These investors will, however, be subject to the risk that we may make additional discounted offerings in which such new stockholder does not participate, in which case such new stockholder will experience dilution as described above in such subsequent offerings. These investors may also experience a decline in the market price of their shares, which often reflects to some degree announced or potential increases and decreases in NAV per share. This decrease could be more pronounced as the size of the offering and level of discounts increases.

The following examples illustrate the level of NAV dilution or accretion that would be experienced by a new stockholder who purchases the same percentage (1.00%) of the shares in the three different hypothetical offerings of common stock of different sizes and levels of discount from NAV per share. The examples assume that Company XYZ has 1,000,000 shares of common stock outstanding, \$15,000,000 in total assets and \$5,000,000 in total liabilities. The current NAV and NAV per share are thus \$10,000,000 and \$10.00, respectively. The table below illustrates the dilutive and accretive effects on a stockholder A at (1) an offering of 50,000 shares (5% of the outstanding shares) at \$9.50 per share after offering expenses and commission (a 5% discount from NAV); (2) an offering of 100,000 shares (10% of the outstanding shares) at \$9.00 per share after offering expenses and commissions (a 10% discount from NAV); and (3) an offering of 200,000 shares (20% of the outstanding shares) at \$8.00 per share after offering expenses and commissions (a 20% discount from NAV).

	Di i Gl	Example 1 5% Offering at 5% Discount		Example 2 10% Offering at 10% Discount		Example 3 20% Offering at 20% Discount		fering		
	Prior to Sale Below NAV		llowing Sale	% Change	Fo	llowing Sale	% Change	F	ollowing Sale	% Change
Offering Price				Ü			Ŭ			Ū
Price per share to public										
Net offering proceeds per share to issuer		\$	10.05		\$	9.52		\$	8.47	
Decrease to NAV		\$	9.50		\$	9.00		\$	8.00	
Total shares outstanding										
NAV per share		1,0	50,000	5.00 %	1,	100,000	10.00 %	1	,200,000	20.00 %
Dilution to Stockholder A		\$	9.98	(0.20)%	\$	9.91	(0.90)%	\$	9.67	(3.30)%
Shares held by stockholder A			500			1,000			2,000	

Percentage held by stockholder A							
	0.05%		0.09%			0.17%	
Total Asset Values							
Total NAV held by stockholder A							
	\$ 4,990		\$ 9,910		\$	19,340	
Total investment by stockholder A	, , , ,				·		
	\$ 5,025		\$ 9,952		\$	16,940	
Total dilution to stockholder A (total NAV less total investment)							
	\$ (35)		\$ 390		\$	2,400	
Per Share Amounts							
NAV per share held by stockholder A							
	\$ 9.98		\$ 9.91		\$	9.67	
Investment per share held by stockholder A							
	\$ 10.05		\$ 9.52		\$	8.47	
Dilution per share held by stockholder A (NAV per share less investment per share)							
Description distribution as an although A (1917)	\$ (0.07)		\$ 0.39		\$	1.20	
Percentage dilution to stockholder A (dilution per share divided by investment per share)							
		(0.70)%		4.10 %			14.17 %

42

DISTRIBUTIONS

We intend to continue making monthly distributions to our stockholders. The timing and amount of our monthly distributions, if any, is determined by our board of directors. Any distributions to our stockholders are declared out of assets legally available for distribution. We monitor available net investment income to determine if a tax return of capital may occur for the fiscal year. To the extent our taxable earnings fall below the total amount of our distributions for any given fiscal year, a portion of those distributions may be deemed to be a tax return of capital to our common stockholders. The following table reflects the cash distributions, including dividends and returns of capital per share that we have declared on our common stock since our inception.

Record Dates	Payment Dates		ributions eclared
Fiscal year ending September 30, 2013			
August 21, 2013	September 3, 2013	\$	0.0875
July 19, 2013	August 1, 2013		0.0875
June 21, 2013	July 1, 2013		0.0875
May 20, 2013	June 3, 2013		0.0875
April 19, 2013	May 1, 2013		0.0875
March 22, 2013	April 1, 2013		0.0875
February 19, 2013	March 1, 2013		0.0850
January 22, 2013	February 1, 2013		0.0825
December 21, 2012	January 2, 2013		0.0825
November 20, 2012	December 3, 2012		0.0825
October 19, 2012	November 1, 2012		0.0825
		\$	0.9400
Fiscal year ended September 30, 2012		φ	0.5400
September 20, 2012	October 1, 2012	\$	0.0800
August 20, 2012	September 4, 2012	φ	0.0800
July 20, 2012	August 1, 2012		0.0800
June 21, 2012	July 2, 2012		0.0800
May 22, 2012	June 1, 2012		0.0800
April 20, 2012	May 1, 2012		0.0750
March 22, 2012	April 2, 2012		0.0750
February 20, 2012	March 1, 2012		0.0750
January 20, 2012	February 1, 2012		0.0750
December 23, 2011	January 3, 2012		0.0700
November 21, 2011	December 1, 2011		0.0700
October 21, 2011	November 1, 2011		0.0700
00000121,2011	11010111001 1, 2011		0.0700
Total		\$	0.9100
Fiscal year ended September 30, 2011			
September 23, 2011	October 3, 2011	\$	0.0700
August 22, 2011	September 1, 2011		0.0700
July 22, 2011	August 1, 2011		0.0600
June 24, 2011	July 1, 2011		0.0500
Total		\$	0.2500

In January 2014, a Form 1099-DIV will be sent to stockholders that will state the amount and composition of distributions and provide information with respect to appropriate tax treatment of our distributions.

We maintain an opt out dividend reinvestment plan for our common stockholders. As a result, if we declare a dividend or other distribution, then stockholders cash distributions will be automatically reinvested in additional shares of our common stock, unless they specifically opt out of the dividend reinvestment plan so as to receive cash distributions.

We may not be able to achieve operating results that will allow us to make dividends and distributions at a specific level or to increase the amount of these dividends and distributions from time to time. In addition, we may be limited in our ability to make dividends and distributions due to the asset coverage test for borrowings when applicable to us as a BDC under the 1940 Act and due to provisions in future credit facilities. If we do not distribute a certain percentage of our income annually, we will suffer adverse tax consequences, including possible loss of our RIC status. We cannot assure stockholders that they will receive any dividends and distributions at a particular level.

43

BUSINESS

Pennant Park Floating Rate Capital Ltd.

PennantPark Floating Rate Capital Ltd. is a BDC whose objectives are to generate current income and capital appreciation by investing primarily in Floating Rate Loans and other investments made to U.S. middle-market private companies.

We believe that Floating Rate Loans to U.S. middle-market private companies offer attractive risk adjusted returns due to a limited amount of capital available for such companies and the potential for rising interest rates. We use the term middle-market to refer to companies with annual revenues between \$50 million and \$1 billion. We may also invest in U.S. middle-market public companies that are thinly traded or have a small market-capitalization. Our investments are typically rated below investment grade. Securities rated below investment grade are often referred to as leveraged loans or high yield securities or junk bonds and are often higher risk compared to debt instruments that are rated above investment grade and have speculative characteristics. However, when compared to junk bonds and other non-investment grade debt, senior secured Floating Rate Loans typically have more robust capital-preserving qualities, such as historically lower default rates than junk bonds, represent the most senior source of capital in a borrower s capital structure and often have certain of the borrower s assets pledged as collateral. Our investments may have terms of three to ten years and are made to U.S. and, to a limited extent, non-U.S. corporations, partnerships and other business entities which operate in various industries and geographical regions.

Under normal market conditions, we generally expect that at least 80% of the value of our Managed Assets, which means our net assets plus any borrowings for investment purposes, will be invested in Floating Rate Loans and other instruments bearing a variable-rate of interest which may, from time to time, include variable rate derivative instruments. We generally expect that senior secured loans will represent at least 65% of our overall portfolio. We also generally expect to invest up to 35% of our overall portfolio opportunistically in other types of investments, including second-lien, high yield, mezzanine and distressed debt securities and to lesser extent equity investments. Our investment size may generally range between \$1 million and \$10 million, on average, although we expect that this investment size will vary proportionately with the size of our capital base.

Our investment activity depends on many factors, including the amount of debt and equity capital available to middle-market companies, the level of merger and acquisition activity for such companies, the general economic environment and the competitive environment for the types of investments we make. We have used, and expect to continue to use, our Credit Facility, proceeds from the rotation of our portfolio and proceeds from public and private offerings of securities to finance our investment objectives.

Organization and Structure of PennantPark Floating Rate Capital Ltd.

PennantPark Floating Rate Capital Ltd., a Maryland corporation organized in October 2010, is a closed-end, externally managed, non-diversified investment company that has elected to be treated as a BDC under the 1940 Act. As such, we are required to comply with certain regulatory requirements. For instance, we generally have to hold at least 70% of our total assets in qualifying assets, including securities of U.S. private companies or thinly traded public companies (public companies with a market capitalization of less than \$250 million), cash, cash equivalents, U.S. government securities and high quality debt investments that mature in one year or less. In addition, for federal income tax purposes we elected to be treated, and intend to qualify annually, as a RIC under the Code.

Our Investment Adviser and Administrator

We utilize the investing experience and contacts of PennantPark Investment Advisers in developing what we belive is an attractive and diversified portfolio. The senior investment professionals of the Investment Adviser have worked together for many years and average over 20 years of experience in the mezzanine lending, leveraged finance, distressed debt and private equity businesses. In addition, our senior investment professionals have been involved in originating, structuring, negotiating, managing and monitoring investments in each of these businesses across economic and market cycles. We believe this experience and history has resulted in a strong reputation with financial sponsors, management teams, investment bankers, attorneys and accountants, which provides us with access to substantial investment opportunities across the capital markets. Our Investment Adviser has a rigorous investment approach, which is based upon intensive financial analysis with a focus on capital preservation, diversification and active management. Since our Investment Adviser s inception in 2007, it has raised approximately \$1.8 billion in debt and equity capital and has invested approximately \$2.7 billion in 270 companies with approximately 120 different financial sponsors through its managed funds.

Our Administrator has experienced professionals with substantial backgrounds in finance and administration of registered investment companies. In addition to furnishing us with clerical, bookkeeping and record keeping services, the Administrator also oversees our financial records as well as the preparation of our reports to stockholders and reports filed with the SEC. The Administrator assists in the determination and publication of our net asset value, oversees the preparation and filing of our tax returns, monitors the payment of our expenses as well as the performance of administrative and professional services rendered to us by others. Furthermore, our Administrator provides, on our behalf, managerial assistance to those portfolio companies to which we are required to offer such assistance. See Risk Factors Risks Relating to our Business and Structure There are significant potential conflicts of interest which could impact our investment returns for more information.

Market Opportunity

We believe that the limited amount of capital available to middle-market companies, coupled with the desire of these companies for flexible sources of capital, creates an attractive investment environment for us.

We believe middle-market companies have faced increasing difficulty in raising debt through the capital markets. While many middle-market companies formerly were able to raise funds by issuing high-yield bonds, we believe this approach to financing has become more difficult as institutional investors have sought to invest in larger, more liquid offerings. We believe this has made it harder for middle-market companies to raise funds by issuing high-yield securities.

We believe middle-market companies have faced difficulty raising debt in private markets. Banks, finance companies, hedge funds and CLO funds have withdrawn capital from the middle-market resulting in opportunities for alternative funding sources.

We believe that the current credit market dislocation for middle-market companies improves the risk-adjusted returns of our investments. In the current credit environment, market participants have reduced lending to middle-market and non-investment grade borrowers. As a result, there is less competition in our market, more conservative capital structures, higher yields and stronger covenants.

We believe there is a large pool of uninvested private equity capital likely to seek to combine their capital with sources of debt capital to complete private investments. We expect that private equity firms will continue to be active investors in middle-market companies. These private equity funds generally seek to leverage their investments by combining their capital with senior secured loans and/or mezzanine debt provided by other sources, and we believe that our capital is well-positioned to partner with such equity investors. We expect such activity to be funded by the substantial amounts of private equity capital that have been raised in recent years.

We believe there is a substantial supply of opportunities. A high volume of financings will come due in the next few years. Additionally, we believe that demand for debt financing from middle-market companies will remain strong because these companies will continue to require credit to refinance existing debt, to support growth initiatives and to finance acquisitions. We believe the combination of strong demand by middle-market companies and the reduced supply of credit described above should increase lending opportunities for us. We believe this supply of opportunities coupled with lack of demand offers attractive risk-adjusted returns to investors.

Competitive Advantages

We believe that we have the following competitive advantages over other capital providers in middle-market companies:

a) Experienced Management Team

The senior investment professionals of our Investment Adviser have worked together for many years and average over 20 years of experience in mezzanine lending, leveraged finance, distressed debt and private equity businesses. These senior investment professionals have been involved in originating, structuring, negotiating, managing and monitoring investments in each of these businesses across economic and market cycles. We believe this extensive experience and history has resulted in a strong reputation across the capital markets.

Lending to middle-market companies requires in depth diligence, credit expertise, restructuring experience and active portfolio management. For example, lending to middle-market companies in the United States is generally more labor intensive than lending to larger companies due to the smaller size of each investment and the fragmented nature of the information available with respect to such companies. Specialized due diligence and underwriting capabilities, and more extensive ongoing monitoring are required by the lender.

b) Disciplined Investment Approach with Strong Value Orientation

We employ a disciplined approach in selecting investments that meet the long-standing, consistent value-oriented investment criteria employed by the Investment Adviser. Our value-oriented investment philosophy focuses on preserving capital and ensuring that our investments have an appropriate return profile in relation to risk. When market conditions make it difficult for us to invest according to our criteria, we are highly selective in deploying our capital. We believe our approach has and will continue to enable us to build an attractive investment portfolio that meets our return and value criteria over the long-term.

We believe it is critical to conduct extensive due diligence on investment targets. In evaluating new investments we, through our Investment Adviser, conduct a rigorous due diligence process that draws from our Investment Adviser s experience, industry expertise and network of contacts. Among other things, our due diligence is designed to ensure that each prospective portfolio company will be able to meet its debt service obligations. See Investment Objectives and Policies Investment Selection Criteria for more information.

In addition to engaging in extensive due diligence, our Investment Adviser seeks to reduce risk by focusing on businesses with:

strong competitive positions;	
positive cash flow that is steady and stable;	
experienced management teams with strong track records;	
potential for growth and viable exit strategies; and	
capital structures offering appropriate risk-adjusted terms and covenants.	

45

c) Ability to Source and Evaluate Transactions through our Investment Adviser s Research Capability and Established Network

The management team of the Investment Adviser has long-term relationships with financial sponsors, management consultants and management teams that we believe enable us to evaluate investment opportunities effectively in numerous industries, as well as provide us access to substantial information concerning those industries. We identify potential investments both through active origination and through dialogue with numerous financial sponsors, management teams, members of the financial community and corporate partners with whom the senior investment professionals of our Investment Adviser have long-term relationships.

d) Flexible Transaction Structuring

We are flexible in structuring investments and tailor investments to meet the needs of a portfolio company while also generating attractive risk-adjusted returns. We can invest in any part of a capital structure and our Investment Adviser has extensive experience in a wide variety of securities for leveraged companies throughout economic and market cycles.

Our Investment Adviser seeks to minimize the risk of capital loss without foregoing potential for capital appreciation. In making investment decisions, we seek to invest in companies that we believe can generate positive risk-adjusted returns.

We believe that the in-depth coverage and experience of our Investment Adviser will enable us to invest throughout various stages of the economic and market cycles and to provide us with ongoing market insights in addition to a significant investment sourcing engine.

Competition

Our primary competitors provide financing to middle-market companies and include other BDCs, commercial and investment banks, commercial finance companies, CLOs and, to the extent they provide an alternative form of financing, private equity funds. Additionally, alternative investment vehicles, such as hedge funds, frequently invest in middle-market companies. As a result, competition for investment opportunities at middle-market companies can be intense. However, we believe that there has been a reduction in the amount of debt capital available to middle-market companies since the downturn in the credit markets, which began in mid-2007. We believe this has resulted in a less competitive environment for making new investments.

Many of our competitors are substantially larger and have considerably greater financial, technical and marketing resources than we do. For example, we believe some competitors have a lower cost of funds and access to funding sources that are not available to us. In addition, some of our competitors have higher risk tolerances or different risk assessments, which could allow them to consider a wider variety of investments and establish more relationships than us. Furthermore, many of our competitors are not subject to the regulatory restrictions that the 1940 Act imposes on us as a BDC. See Risk Factors Risks Relating to our Business and Structure We operate in a highly competitive market for investment opportunities for more information.

Leverage

We maintain a \$125 million Credit Facility, which matures in May 2018, with the Lender. During the Credit Facility s revolving period, it bears interest at LIBOR plus 200 basis points, and after the revolving period, the rate sets to LIBOR plus 425 basis points for the remaining two years. The Credit Facility is secured by all of the assets held by Funding I, under which we had \$85.6 million outstanding with a weighted average interest rate of 2.20%, excluding the undrawn commitment fee of 0.375%, as of June 30, 2013. We believe that our capital resources provide us with the flexibility to take advantage of market opportunities when they arise.

46

INVESTMENT OBJECTIVES AND POLICIES

Investment Policy Overview

We seek to create a diversified portfolio primarily of Floating Rate Loans by generally targeting an investment size of \$1 million to \$10 million in securities, on average, of U.S. middle-market private companies. We expect this investment size to vary proportionately with the size of our capital base. The companies in which we invest are typically highly leveraged, and, in most cases, are not rated by national rating agencies. If such companies were rated, we believe that they would typically receive a rating below investment grade (between BB and CCC under the Standard & Poor s system) from the national rating agencies. In addition, we expect our debt investments to range in maturity from three to ten years.

Over time, we expect that our portfolio will continue to consist primarily of Floating Rate Loans in qualifying assets such as private or thinly traded or small market-capitalization, U.S. middle-market public companies. In addition, we may invest up to 30% of our portfolio in non-qualifying assets. See Regulation Qualifying Assets for more information. These non-qualifying assets may include investments in public companies whose securities are not thinly traded or do not have a market capitalization of less than \$250 million, securities of middle-market companies located outside of the United States and investment companies as defined in the 1940 Act. Moreover, we may acquire investments in the secondary market. See Investment Objectives and Policies Investment Selection Criteria for more information.

Our board of directors has the authority to modify or waive certain of our operating policies and strategies without prior notice and without stockholder approval (except as required by the 1940 Act). However, absent stockholder approval, under the 1940 Act we may not change the nature of our business so as to cease to be, or withdraw our election as, a BDC. We cannot predict the effect any changes to our current operating policies and strategies would have on our business, operating results and value of our stock. Nevertheless, the effects may adversely affect our business and impact our ability to make distributions.

Investment Selection Criteria

We are committed to a value oriented philosophy used by the senior investment professionals who manage our portfolio and seek to minimize the risk of capital loss without foregoing potential for capital appreciation.

We have identified several criteria, discussed below, that we believe are important in identifying and investing in prospective portfolio companies. These criteria provide general guidelines for our investment decisions. However, we caution that not all of these criteria will be met by each prospective portfolio company in which we choose to invest. Generally, we seek to use our experience and access to market information to identify investment candidates and to structure investments quickly and effectively.

Leading and defensible competitive market positions

The Investment Adviser invests in portfolio companies that it believes have developed strong positions within their markets and exhibit the potential to maintain sufficient cash flows and profitability to service their obligations in a range of economic environments. The Investment Adviser will seek portfolio companies that it believes possess advantages in scale, scope, customer loyalty, product pricing or product quality as compared to their competitors.

Investing in stable borrowers with positive cash flow

The Investment Adviser invests in portfolio companies it believes to be stable and well established, with strong cash flows and profitability. The Investment Adviser believes these attributes indicate portfolio companies that may be well-positioned to maintain consistent cash flow to service and repay their liabilities and maintain growth in their businesses or their relative market share. The Investment Adviser currently does not expect to invest significantly in start-up companies, companies in turnaround situations or companies with speculative business plans, although we are permitted to do so.

Proven management teams

The Investment Adviser focuses on investments in which the portfolio company has an experienced management team with an established track record of success. The Investment Adviser typically requires that portfolio companies have in place proper incentives to align management s goals with our goals.

Private equity sponsorship

The Investment Adviser may seek to cause us to participate in transactions sponsored by what it believes to be high-quality private equity firms. The Investment Adviser believes that a private equity sponsor s willingness to invest significant equity capital in a company is an implicit endorsement of the quality of that company. Further, private equity sponsors of portfolio companies with significant investments at risk may have an ability, and a strong incentive, to contribute additional capital in difficult economic times should financial or operational issues arise so as to maintain their ownership position.

Investments in different borrowers and industries

The Investment Adviser seeks to invest our assets broadly among portfolio companies and across industries. The Investment Adviser believes that this diversified approach may reduce the risk that a downturn in any one company or industry will have a disproportionate impact on the value of our portfolio.

47

Viable exit strategy

We seek to invest in portfolio companies that we believe will provide a steady stream of cash flow to repay our loans and reinvest in their respective businesses. We expect that such internally generated cash flow, leading to the payment of interest on, and the repayment of the principal of, our investments in portfolio companies to be a key means by which we will exit from our investments over time. In addition, we seek to invest in portfolio companies whose business models and expected future cash flows offer attractive exit possibilities. These companies include candidates for strategic acquisition by other industry participants and companies that may repay our investments through an initial public offering of common stock or other capital markets transaction.

Due Diligence

Our due diligence typically includes:

We believe it is critical to conduct extensive due diligence on investment targets and in evaluating new investments. Our Investment Adviser conducts a rigorous due diligence process that is applied to prospective portfolio companies and draws from our Investment Adviser s experience, industry expertise and network of contacts. In conducting due diligence, our Investment Adviser uses information provided by companies, financial sponsors and publicly available information as well as information from relationships with former and current management teams, consultants, competitors and investment bankers.

review of historical and prospective financial information;
on-site visits;
interviews with management, employees, customers and vendors of the potential portfolio company;
review of loan documents;
background checks; and

research relating to the company s management, industry, markets, products and services and competitors.

Upon the completion of due diligence and a decision to proceed with an investment in a company, the team leading the investment presents the investment opportunity to our Investment Adviser s investment committee. This committee determines whether to pursue the potential investment. All new investments are required to be reviewed by the investment committee of our Investment Adviser. The members of the investment committee receive no compensation from us. These members are employees of our Investment Adviser and receive compensation from our Investment Adviser.

Additional due diligence with respect to any investment may be conducted on our behalf by attorneys and independent auditors prior to the closing of the investment, as well as other outside advisers, as appropriate.

The Investment Adviser monitors credit risk of each portfolio company regularly and periodically with a goal toward identifying early, and when able and appropriate selling, Floating Rate Loans and other investments with potential credit problems. This monitoring process may include reviewing: (1) a portfolio company s financial resources and operating history; (2) comparing a portfolio company s current operating results with the Investment Adviser s initial thesis for the investment and its expectations for the performance of the investment; (3) a portfolio company s sensitivity to economic conditions; (4) the performance of a portfolio company s management; (5) a portfolio company s debt maturities and borrowing requirements; (6) a portfolio company s interest and asset coverage; and (7) the relative value of an investment based on a portfolio company s anticipated cash flow.

Under normal market conditions, we expect that at least 80% of our Managed Assets will be invested in Floating Rate Loans and other instruments bearing a variable rate of interest which may, from time to time, include variable rate derivative instruments. This policy is not fundamental and may be changed by our board of directors with at least 60 days prior written notice provided to stockholders.

The Investment Adviser seeks to achieve our investment objectives through a disciplined approach to the selection of credit investments and its evaluation of portfolio companies. The Investment Adviser also gains exposure to portfolio companies across a broad range of industries and of varying operating and financial characteristics and return profiles, as well as active management of such investments in light of economic developments and trends. However, we are classified as non-diversified under the 1940 Act, and our investment portfolio may be more concentrated than the portfolios of other issuers. We may take certain actions if

short-term interest rates increase or market conditions otherwise change (or if we anticipate such an increase or change) and our use of leverage, if any, begins (or is expected) to adversely affect our common stockholders. To offset any potentially negative impact of leverage on common stockholders, we may shorten the average maturity of our investment portfolio (by investing in short-term securities) or may reduce our indebtedness or unwind other leveraged transactions. We may also attempt to reduce our use of leverage by redeeming or otherwise purchasing outstanding preferred stock or debt securities, if any.

While our investment objectives are to seek high current income and capital appreciation through investments in Floating Rate Loans, we may invest up to 35% of the portfolio in opportunistic investments. These investments may include investments in high-yield bonds, distressed debt, private equity or securities of public companies and securities of companies located outside of the United States. We expect that these public foreign companies generally will have debt securities that are non-investment grade.

Investment Structure

Once we determine that a prospective portfolio company is suitable for investment, we work with the management of that company and its other capital providers, including senior, junior and equity capital providers, to structure an investment. We negotiate among these parties to agree on how our investment is structured relative to the other capital in the portfolio company s capital structure.

We expect our Floating Rate Loans to have terms of three to ten years. We may obtain security interests in the assets of our portfolio companies that will serve as collateral in support of the repayment of these loans. This collateral may take the form of first or second priority liens on the assets of a portfolio company.

48

Certain Floating Rate Loans may have interest-only payments in the early years, cash or PIK payments with amortization of principal deferred to the later years. In some cases, we may enter into mezzanine debt that, by its terms, converts into equity or additional debt securities or defers payments of interest for the first few years after our investment. Also, in some cases our mezzanine debt may be collateralized by a subordinated lien on some or all of the assets of the borrower. Typically, our mezzanine debt has maturities of three to ten years.

In the case of our Floating Rate Loans, we seek to tailor the terms of the investment to the facts and circumstances of the transaction and the prospective portfolio company, negotiating a structure that protects our rights and manages our risk while creating incentives for the portfolio company to achieve its business plan and improve its profitability. For example, in addition to seeking a senior position in the capital structure of our portfolio companies, we seek to limit the downside potential of our investments by:

requiring a total return on our investments (including both interest and potential equity appreciation) that compensates us for credit risk;

incorporating put rights and call protection into the investment structure; and

negotiating covenants in connection with our investments that afford our portfolio companies as much flexibility in managing their businesses as possible, consistent with preservation of our capital. Such restrictions may include affirmative and negative covenants, default penalties, lien protection, change of control provisions and board rights, including either observation or participation rights.

Our investments may include equity features, such as direct investments in the equity securities of borrowers or warrants or options to buy a minority interest in a portfolio company. Any warrants we may receive with our debt securities generally require only a nominal cost to exercise, so as a portfolio company appreciates in value, we may achieve additional investment return from these equity investments. We may structure the warrants to provide provisions protecting our rights as a minority-interest holder, as well as puts, or rights to sell such securities back to the company, upon the occurrence of specified events. In many cases, we may also obtain registration rights in connection with these equity investments, which may include demand and piggyback registration rights.

We expect to hold most of our investments to maturity or repayment, but may sell certain investments earlier if a liquidity event takes place, such as the sale or refinancing of a portfolio company. We also may turn over investments to better position the portfolio in light of market conditions.

Ongoing Relationships with Portfolio Companies

Monitoring

The Investment Adviser monitors our portfolio companies on an ongoing basis. The Investment Adviser monitors the financial trends of each portfolio company to determine if they are meeting their respective business plans and to assess the appropriate course of action for each company.

The Investment Adviser has several methods of evaluating and monitoring the performance and fair value of our investments, which may include the following:

Assessment of success in adhering to portfolio company s business plan and compliance with covenants;

Periodic or regular contact with portfolio company management and, if appropriate, the financial or strategic sponsor, to discuss financial position, requirement and accomplishments;

Comparisons to other portfolio companies in the industry, if any;

Attendance at and participation in board meetings or presentations by portfolio companies; and

Review of monthly and quarterly financial statements and financial projections of portfolio companies. *Managerial assistance*

We offer managerial assistance to our portfolio companies. As a BDC, we are required to make available such managerial assistance within the meaning of section 55 of the 1940 Act. See Regulation for more information.

Staffing

We do not currently have any employees. Our Investment Adviser and Administrator have hired and expect to continue to hire professionals with skills applicable to our business plan, including experience in middle-market investing, leveraged finance and capital markets.

49

Our Consolidated Portfolio

Our principal investment focus is to invest in Floating Rate Loans to U.S. middle-market companies in a variety of industries. We generally seek to target companies that generate positive cash flows from the broad variety of industries in which our Investment Adviser has direct expertise. The following is an illustrative list of the industries in which the Investment Adviser has invested:

Aerospace and Defense
Auto Sector
Beverage, Food and Tobacco
Broadcasting and Entertainment
Buildings and Real Estate
Business Services
Cable Television
Cargo Transportation
Chemicals, Plastics and Rubber
Communications
Consumer Goods: Durable
Consumer Goods: Non-Durable
Containers Packaging & Glass
Distribution
Diversified/Conglomerate Manufacturing

Diversified/Conglomerate Services Education Energy / Utilities **Environmental Services** Financial Services Grocery Healthcare, Education and Childcare High Tech Industries Home & Office Furnishings, Housewares & Durable Consumer Products Hotels, Motels, Inns and Gaming Insurance Leisure, Amusement, Motion Picture, Entertainment Logistics Manufacturing / Basic Industries Media; Broadcasting and Subscription Mining, Steel, Iron and Non-Precious Metals Oil and Gas Other Media Personal, Food and Miscellaneous Services Printing and Publishing

Retail Stores

Telecommunications

50

Listed below are our top ten portfolio companies and industries represented as a percentage of our consolidated portfolio assets (excluding cash equivalents) as of:

Portfolio Company	June 30, 2013	Portfolio Company	September 30, 2012
• •	ŕ	Healogics Inc. (f/k/a National Healing Corp.)	3%
iEnergizer Limited and Aptara, Inc.	4%		
Energizer Emineu and Aptara, inc.	4 /0	Instant Web, Inc.	3
	_		
ALG USA Holdings, LLC	3	K2 Pure Solutions NoCal, L.P.	3
AMF Bowling Centers, Inc.	3	KIK Custom Products Inc.	3
BBTS Borrower LP	3	Mood Media Corporation	3
		Wood Wedia Corporation	3
Polyconcept Finance B.V.	3		
		Penton Media, Inc.	3
K2 Pure Solutions NoCal, L.P.	2		
		Trusthouse Services Group, Inc.	3
LifeCare Holdings LLC	2		
	_	Yonkers Racing Corporation	3
Ponton Madia Ing. (2.00) Cook / 2.00/ DIV	2		
Penton Media, Inc. (3.0% Cash / 2.0% PIK)	Δ	DS Waters of America, Inc.	2
_ ,			
Travelport LLC	2	Viamedia Services Corp.	2
YP LLC	2		
Industry	June 30, 2013	Industry	September 30, 2012
		High Tech Industries	11%
	40%		
Hotel, Gaming and Leisure	12%		
		Business Services	10
Healthcare and Pharmaceuticals	10		
		Healthcare and Pharmaceuticals	8

Media: Advertising, Printing and Publishing	9		
and I donoming		Hotel, Gaming and Leisure	8
Consumer Services	8		
		Beverage, Food and Tobacco	6
Business Services	7		
		Chemicals, Plastics and Rubber	6
Consumer Goods: Non-Durable	7		
		Consumer Goods: Non-Durable	6
High Tech Industries	7		
		Media: Diversified and Production	6
Retail	6		
		Media: Advertising, Printing and Publishing	5
Energy: Oil and Gas	5		
		Telecommunications	5
Beverage, Food and Tobacco	4		

Table of Contents 91

51

Table of Contents

Our executive officers and directors, as well as the senior investment professionals of the Investment Adviser and Administrator, may serve as officers, directors or principals of entities that operate in the same or a related line of business as we do. Currently, the executive officers and directors, as well as the current senior investment professionals of the Investment Adviser and Administrator, serve as officers and directors of PennantPark Investment Corporation, a publicly traded BDC, and other managed funds. Accordingly they may have obligations to investors the fulfillment of which obligations might not be in the best interest of us or our stockholders. In addition, we note that any affiliated investment vehicle currently existing, or formed in the future, and managed by the Investment Adviser and or its affiliates may, notwithstanding different stated investment objectives, have overlapping investment objectives with our own and, accordingly, may invest in asset classes similar to those targeted by us. As a result, the Investment Adviser may face conflicts in allocating investment opportunities among us and such other entities. Although the Investment Adviser will endeavor to allocate investment opportunities in a fair and equitable manner, it is possible that, in the future, we may not be given the opportunity to participate in investments made by investment funds managed by the Investment Adviser or its affiliates. In any such case, when the Investment Adviser identifies an investment, it will choose which investment fund should receive the allocation. See Risk Factors Risks Relating to our Business and Structure There are significant potential conflicts of interest which could impact our investment returns for more information.

We may invest, to the extent permitted by law, in the securities and instruments of other investment companies and companies that would be investment companies but are excluded from the definition of an investment company provided in Section 3(c) of the 1940 Act. We may also co-invest in the future on a concurrent basis with affiliates of ours, subject to compliance with applicable regulations and our trade allocation procedures. Some types of negotiated co-investments may be made only if we receive an order from the SEC permitting us to do so. We have sought, and there can be no assurance that we will obtain, such order.

As of June 30, 2013, our portfolio consisted of 78 companies and was invested 91% in senior secured loans, 5% in second lien secured debt and 4% in subordinated debt and preferred and common equity investments.

As of June 30, 2013, there was no portfolio company in which we have made an investment that represents greater than 5% of our total assets.

52

Mechanicsville, VA 23111

PORTFOLIO COMPANIES

The following is a listing of each portfolio company or its affiliate, together referred to as portfolio companies, in which we had an investment at June 30, 2013. Percentages shown for class of investment securities held by us represent percentage of voting ownership and not economic ownership. Percentages shown for equity securities, other than warrants or options held, if any, represent the actual percentage of the class of security held before dilution. For additional information see our Consolidated Schedule of Investments in our June 30, 2013 Consolidated Financial Statements included elsewhere in this prospectus.

The portfolio companies are presented in three categories: Companies less than 5% owned which represent portfolio companies where we directly or indirectly own less than 5% of the outstanding voting securities of such portfolio company and where we have no other affiliations with such portfolio company; Companies 5% to 24% owned which represent portfolio companies where we directly or indirectly own 5% or more but less than 25% of the outstanding voting securities of such portfolio company or where we hold one or more seats on the portfolio company s board of directors and, therefore, are deemed to be an affiliated person under the 1940 Act; and Companies 25% or more owned which represent portfolio companies where we directly or indirectly own 25% or more of the outstanding voting securities of such portfolio company and, therefore, are presumed to be controlled by us under the 1940 Act. We make available significant managerial assistance to our portfolio companies. Certain assets are pledged as collateral under our Credit Facility as disclosed in our Consolidated Schedule of Investments. Unless otherwise noted, we held no voting board membership on any of our portfolio companies.

Name and Address of Portfolio Company	Nature of Business	Type of Investment	Voting Percentage Ownership (1)
Companies less than 5% owned			
AKA Diversified Holdings, Inc.	Retail	First Lien Secured Debt	
3109 West 41st Street, # 113			
Sioux Falls, SD 57105			
Affinion Group Holdings, Inc.	Consumer Goods: Non-Durable	Subordinated Debt	
100 Connecticut Avenue			
Norwalk, CT 06850			
ALG USA Holdings, LLC	Hotel, Gaming and Leisure	First Lien Secured Debt	
7 Campus Boulevard			
Newtown Square, PA 19073			
Alvogen Pharma US, Inc.	Healthcare and Pharmaceuticals	First Lien Secured Debt	
10 Bloomfield Avenue, Building B,			
Pine Brook, NJ 07058			
AMF Bowling Centers, Inc.	Retail	First Lien Secured Debt	
7313 Bell Creek Rd.			

American Gilsonite Company Metals and Mining Second Lien Secured Debt 1717 St. James Place Houston, TX 77056 ARC Automotive Group, Inc. Automotive First Lien Secured Debt 855 Main Street, 10th Floor Bridgeport, CT 06604 Aspen Dental Management, Inc. Consumer Services First Lien Secured Debt 281 Sanders Creek Parkway East Syracuse, NY 13057 First Lien Secured Debt ATI Holdings, Inc. Healthcare and Pharmaceuticals 790 Remington Boulevard Bolingbrook, IL 60440 High Tech Industries First Lien Secured Debt Attachmate Corporation 1500 Dexter Avenue N. Seattle, WA 98109 First Lien Secured Debt Autoparts Holdings Limited Automotive 39 Old Ridgebury Road Danbury, CT 06810 BBB Industries, LLC Automotive First Lien Secured Debt 5640 Commerce Blvd. East Mobile, AL 36619 BBTS Borrower LP Energy: Oil and Gas First Lien Secured Debt 18615 Tuscany Stone, Suite 300

Table of Contents 94

San Antonio, TX 78258

53

Table of Contents			
Name and Address of Portfolio Company	Nature of Business	Type of Investment	Voting Percentage Ownership (1)
Brand Energy and Infrastructure Services, Inc	Energy: Oil and Gas	Second Lien Secured Debt	o whership
600 Travis Street, Suite 600			
Houston, TX 77002			
Cannery Casino Resorts, LLC	Hotel, Gaming and Leisure	Second Lien Secured Debt	
2121 E Craig Road North			
Las Vegas, NV 89030			
CBAC Borrower, LLC	Hotel, Gaming and Leisure	First Lien Secured Debt	
One Caesars Palace Drive			
Las Vegas, NV 89109-8969			
Charlotte Russe, Inc.	Retail	First Lien Secured Debt	
575 Florida Street			
San Francisco, CA 94010			
Credit Infonet, Inc.	High Tech Industries	Subordinated Debt	
4540 Honeywell Court			
Dayton, OH 45424			
DCS Business Services, Inc.	Business Services	First Lien Secured Debt	
333 North Canyon Parkway, Suite 100			
Livermore, CA 94551			
Document Technologies, Inc.	Business Services	First Lien Secured Debt	
Two Ravinia Dr., Suite 850			
Atlanta, GA 30346			
DS Waters Of America, Inc.	Beverage, Food and Tobacco	First Lien Secured Debt	

5660 New Northside Drive, Suite 500

Atlanta, GA 30328

EAG, Inc. Business Services First Lien Secured Debt

810 Kifer Road

Sunnyvale, CA 94086

Edmenturn, Inc. Media: Broadcasting and First Lien Secured Debt

Subscription

Bloomington, MN 55437

5600 West 83rd Street, Suite 300, 8200 Tower

EIG Investors Corp. High Tech Industries First Lien Secured Debt

10 Corporate Drive

Burlington, MA 01803

Emerald Performance Materials, LLC Chemicals, Plastics and Rubber First Lien Secured Debt

2020 Front Street, Suite 100

Cuyahoga Falls, OH 44221

eResearchtechnology, Inc. Healthcare and Pharmaceuticals First Lien Secured Debt

1818 Market Street

Philandelphia, PA 19103

Fishnet Security, Inc. High Tech Industries First Lien Secured Debt

6130 Sprint Parkway, Suite 400

Overland Park, KS 66211

54

		T	Voting Percentage
Name and Address of Portfolio Company	Nature of Business	Type of Investment	Ownership (1)
Gastar Exploration USA, Inc.	Energy: Oil and Gas	Second Lien Secured Debt	
1331 Lamar Street, Suite 650			
Houston, TX 77010			
GFA Brands, Inc.	Beverage, Food and Tobacco	First Lien Secured Debt	
115 West Century Road, Suite 260			
Paramus, NJ 07652			
Granite Broadcasting Corporation	Media: Broadcasting and Subscription	First Lien Secured Debt	
767 Third Avenue - 34th Floor	Subscription		
New York, NY 10017			
Graton Economic Development Authority	Hotel, Gaming and Leisure	First Lien Secured Debt	
Federated Indians of Graton Rancheria			
6400 Redwood Drive, Suite 300			
Rohnert Park, CA 94928			
GSE Environmental, Inc.	Environmental Industries	First Lien Secured Debt	
19103 Gundle Road			
Houston, TX 77073			
Help/Systems Holdings, Inc.	High Tech Industries	First Lien Secured Debt	
6455 City West Parkway			
Eden Prairie, MN 55344			
HMK Intermediate Holding LLC	Retail	First Lien Secured Debt	
1000 South Oyster Bay Road			
Hicksville, NY 11801			

Howard Berger Co. LLC Wholesale First Lien Secured Debt

324A Half Acre Road

Cranbury, NJ 08512

IDQ Holdings, Inc. Automotive First Lien Secured Debt

2901 West Kingsley Road

Garland, TX 75041

iEnergizer Limited and Aptara, Inc. Business Services First Lien Secured Debt

Mont Crevelt House, Bulwer Avenue

St Sampson, Guernsey GY2 4LH

Ikaria Acquisition Inc. Healthcare and Pharmaceuticals First Lien Secured Debt

Perryville III Corporate Park

53 Frontage Road, 3rd FL.

PO BOX 9001

Hampton, NJ 08827

InfuSystem Holdings, Inc. Healthcare and Pharmaceuticals First Lien Secured Debt

31700 Reseach Park Drive

Madison Heights, MI 48071

Instant Web, Inc.

Media: Advertising, Printing
and Publishing

First Lien Secured Debt

7951 Powers Boulevard

Chanhassen, MN 55317

55

Table of Contents			
			Voting Percentage
Name and Address of Doutfalls Comments	Natura of Durings	Type of Investment	O (1)
Name and Address of Portfolio Company Jackson Hewitt Tax Service Inc.	Nature of Business Consumer Services	First Lien Secured Debt	Ownership (1)
2.5.1 W			
3 Sylvan Way			
Parsippany, NJ 07054			
K2 Pure Solutions NoCal, L.P.	Chemicals, Plastics and Rubber	First Lien Secured Debt	
Soho Centre			
260 Queen St.			
W. Toronto, Canada			
Language Line, LLC	Consumer Services	Second Lien Secured Debt	
1 Lower Ragsdale Drive, Building 2			
Monterey CA, 93940			
LifeCare Holdings LLC	Healthcare and Pharmaceuticals	First Lien Secured Debt	
5340 Legacy Drive			
Suita 150 Puilding 4			
Suite 150 - Building 4			
Plano, TX 75024			
Lineage Logistics, LLC	Beverage, Food and Tobacco	First Lien Secured Debt	
21700 Barton Road			
Colton, CA 92324			
Meritas Schools Holdings, LLC	Consumer Services	First Lien Secured Debt	
630 Dundee Road, Suite 400,			
Northbrook, IL 60062			
7.0			
Milk Specialties Company	Consumer Goods: Non-Durable	First Lien Secured Debt	
wink Speciations Company	Consumer Goods: Non-Durable	That Lich Secured Debt	
7500 Flying Cloud Drive, Suite 500			
Eden Prairie, MN 55344			

Mood Media Corporation Media: Diversified and First Lien Secured Debt Production

20 York Mills Road, 6th Floor

Toronto, ON M2P 2C2

Canada

MX USA, Inc. Healthcare and Pharmaceuticals First Lien Secured Debt

930 Ridgebrook Rd, 3rd FL

Sparks, MD 21152

NAB Holdings, LLC

Banking, Finance, Insurance and

Real Estate

First Lien Secured Debt

250 Stephenson Highway

Troy, MI 48083

Northfield Park Associates LLC Hotel, Gaming and Leisure First Lien Secured Debt

10705 Northfield Road

Northfield, OH 44067

Orbitz Worldwide, Inc. Transportation: Consumer First Lien Secured Debt

500 W. Madison Street, Suite 1000

Chicago, IL 60661

56

8300 NW 33 rd Street, Suite 308

			W. 11 . 15
		Type of Investment	Voting Percentage
Name and Address of Portfolio Company	Nature of Business		Ownership (1)
Packaging Coordinators, Inc.	Containers, Packaging and Glass	First Lien Secured Debt	
3001 Red Lion Road			
Philadelphia, PA 19114			
Pelican Products, Inc.	Containers, Packaging and Glass	First Lien Secured Debt	
23215 Early Avenue			
Torrance, CA 90505			
Penton Media, Inc.	Media: Diversified and Production	First Lien Secured Debt	
249 W. 17 th Street, 4 th Floor	Froduction		
New York, NY 10011			
Polyconcept Finance B.V.	Consumer Goods: Non-Durable	First Lien Secured Debt	
400 Hunt Valley Road			
New Kensington, PA 15068			
Premier Dental Services, Inc.	Consumer Services	First Lien Secured Debt	
530 S Main Street, 6th FL			
Orange, CA 92868			
RiverBoat Corporation of Mississippi	Hotel, Gaming and Leisure	First Lien Secured Debt	
1510 West Loop South			
Houston, TX 77027			
Sabre Industries, Inc.	Construction and Building	First Lien Secured Debt	
8653 East Highway 67			
Alvarado, TX 76009			
Seven Seas Cruises	Hotel, Gaming and Leisure	Second Lien Secured Debt	

Miami, FL 33122

Securus Technologies Holdings, Inc.

Telecommunications

First Lien Secured Debt

14651 Dallas Parkway Suite 600

Dallas, TX 75254

Sotera Defense Solutions, Inc.

Aerospace and Defense

First Lien Secured Debt

1501 Farm Credit Drive, Suite 2300

McLean, VA 22102

St. George s University Scholastic Services, LLC Consumer Services First Lien Secured Debt

3500 Sunrise Highway, Bldg. 300

Great River, NY 11739

Steward Health Care System LLC Healthcare and Pharmaceuticals First Lien Secured Debt

500 Boylston Street

Boston, MA 02116

Sutherland Global Services, Inc.

Business Services First Lien Secured Debt

1160 Pittsford Victor Road

Pittsford, NY 14534

The National Underwriter Company

Media: Advertising, Printing and Publishing

First Lien Secured Debt

475 Park Avenue South

New York, NY 10016

57

Name and Address of Portfolio Company Therakos, Inc. 1001 US Route 202 Raritan, NJ 08869	Nature of Business Healthcare and Pharmaceuticals	Type of Investment First Lien Secured Debt	Voting Percentage Ownership (1)
Travelport LLC 300 Galleria Pkwy Atlanta, GA 30339	Transportation: Consumer	First Lien Secured Debt	
TriNet HR Corporation 1100 San Leandro Boulevard, Suite 400 San Leandro, CA 94577	High Tech Industries	First Lien Secured Debt	
UniTek Global Services, Inc. 1777 Sentry Parkway West Gwynedd Hall Suite 202 Blue Bell, PA 19422	Telecommunications	First Lien Secured Debt	
Univita Health, Inc. 8601 North Scottsdale Road, Suite 335 Scottsdale, AZ 85253	Consumer Services	First Lien Secured Debt	
Varel International Energy Mezzanine Funding Corp. 1625W. Crossby Road, Suite 124 Carrollton Dallas County, TX 75006	Energy: Oil and Gas	Subordinated Debt	
Vestcom International, Inc. 7302 Kanis Road Little Rock, AR 72204	Media: Advertising, Printing and Publishing	Subordinated Debt Common Equity	0.2%

Viamedia Services Corp. Media: Advertising, Printing and First Lien Secured Debt Publishing 220 Lexington Green Circle, Suite 300 Lexington, KY 40503 Virtual Radiologic Corporation **Business Services** First Lien Secured Debt 11995 Singletree Lane, Suite 500 Eden Prairie, MN 55344 Water Pik, Inc. Consumer Goods: Durable First Lien Secured Debt 1730 East Prospect Road Fort Collins, CO 80553 Wilton Brands, LLC Consumer Goods: Non-Durable First Lien Secured Debt 2240 W. 75th Street Woodridge, IL 60517 YP LLC First Lien Secured Debt Media: Advertising, Printing and

2247 Northlake Parkway

Tucker, GA 30084

(1) Voting ownership percentage refers only to common equity, preferred equity and warrants held, if any, were we have voting rights.

58

Publishing

The table below describes investments by industry classification and enumerates the percentage, by fair value, of the total portfolio assets (excluding cash equivalents) in such industries as of June 30, 2013 and September 30, 2012.

Industry Classification	June 30, 2013	September 30, 2012
Hotel, Gaming and Leisure	12%	8%
Healthcare and Pharmaceuticals	10	8
Media: Advertising, Printing and Publishing	9	5
Consumer Services	8	3
Business Services	7	10
Consumer Goods: Non-Durable	7	6
High Tech Industries	7	11
Retail	6	2
Energy: Oil and Gas	5	1
Beverage, Food and Tobacco	4	6
Transportation: Consumer	4	-
Automotive	3	2
Chemicals, Plastics and Rubber	3	6
Media: Diversified and Production	3	6
Containers, Packaging and Glass	2	2
Media: Broadcasting and Subscription	2	2
Telecommunications	2	5
Aerospace and Defense	1	2
Construction and Building	1	2
Consumer Goods: Durable	1	4
Environmental Industries	1	2
Metals and Mining	1	2
All Other	1	5
Total	100%	100%

59

MANAGEMENT

Our business and affairs are managed under the direction of our board of directors. The board of directors currently consists of five members, four of whom are not interested persons of the Company as defined in Section 2(a)(19) of the 1940 Act. We refer to these individuals as our Independent Directors. Our board of directors elects our officers, who serve at the discretion of the board of directors.

Board of Directors

Under our charter, our directors are divided into three classes. Each class of directors holds office for a three-year term. At each annual meeting of our stockholders, the successors to the class of directors whose terms expire at such meeting will be elected to hold office for a term expiring at the annual meeting of stockholders held in the third year following the year of their election. Each director holds office for the term to which he or she is elected and until his or her successor is duly elected and qualifies.

Information regarding the board of directors is as follows:

				Expiration
Name	Age	Position	Director Since	of Term
Independent Directors				
Adam K. Bernstein	49	Director	2010	2016
Marshall Brozost	45	Director	2010	2015
Jeffrey Flug	50	Director	2010	2016
Samuel L. Katz	47	Director	2010	2015
Interested director				
Arthur H. Penn	49	Chairman of the Board and Chief Executive Officer	2010	2014

Executive Officer Who is Not a Director

The following information pertains to our executive officer who is not a director of PennantPark Floating Rate Capital Ltd.

Name Address	Age	Position
Aviv Efrat	49	Chief Financial Officer and Treasurer

Officer Who is Not a Director

The following information pertains to our officer who is not a director of PennantPark Floating Rate Capital Ltd.

Name Address	Age	Position
Guy F. Talarico	57	Chief Compliance Officer

Our executive offices are located at 590 Madison Avenue, 15th Floor, New York, New York 10022.

Board of Directors Composition and Leadership Structure

The 1940 Act requires that at least a majority of our directors not be interested persons (as defined in the 1940 Act) of the Company. Currently, four of our five directors are Independent Directors. The Chairman of our board of directors is our Chief Executive Officer and therefore an interested person of us. The Independent Directors believe that the combined positions of our Chief Executive Officer and Chairman of the board of directors results in efficiencies in managing us by eliminating the need to transfer substantial information quickly and repeatedly between the Chief Executive Officer and the Chairman and by offering the ability to capitalize on the specialized knowledge acquired from the duties of the roles. The board of directors has not identified a lead Independent Director; however, it has determined that its leadership structure, in which 80% of the directors are Independent Directors and, as such, are not affiliated with the Investment Adviser or Administrator, is appropriate in light of the services that the Investment Adviser and the Administrator provides us and the potential conflicts of interest that could arise from these relationships.

Board of Directors Risk Oversight Role

The board of directors performs its risk oversight function primarily through (1) its two standing committees, described more fully below, which report to the entire board of directors and are comprised solely of Independent Directors and (2) monitoring by our Chief Compliance Officer in accordance with our compliance policies and procedures.

As described below in more detail under Audit Committee and Nominating and Corporate Governance Committee, the board of directors Audit Committee and Nominating and Corporate Governance Committee assist the board of directors in fulfilling its risk oversight responsibilities. The Audit Committee's risk oversight responsibilities include overseeing our accounting and financial reporting processes, including the annual audit of our financial statements and systems of internal controls regarding finance and accounting, pre-approving the independent accountants engagement to render audit and/or permissible non-audit services; and evaluating the qualifications, performance and independence of the independent accountants. The Nominating and Corporate Governance Committee's risk oversight responsibilities include selecting, researching and nominating directors for election by our stockholders, developing and recommending to the board of directors a set of corporate governance principles and overseeing the evaluation of the directors and our management. Both the Audit Committee and the Nominating and Corporate Governance Committee consist solely of Independent Directors.

60

The board of directors also performs its risk oversight responsibilities with the assistance of the Chief Compliance Officer. Our Chief Compliance Officer prepares a written report annually discussing the adequacy and effectiveness of our compliance policies and procedures and certain of our service providers. The Chief Compliance Officer is report, which is reviewed by the board of directors, addresses at a minimum (1) the operation of our compliance policies and procedures and certain of our service providers since the last report; (2) any material changes to such policies and procedures since the last report; (3) any recommendations for material changes to such policies and procedures as a result of the Chief Compliance Officer is annual review; and (4) any compliance matter that has occurred since the date of the last report about which the board of directors would reasonably need to know to oversee our compliance activities and risks. In addition, the Chief Compliance Officer meets separately in executive session with the Independent Directors at least once each year.

We believe that the board of directors role in risk oversight is effective and appropriate given the extensive regulation to which it is already subject as a BDC. Specifically, as a BDC, we must comply with certain regulatory requirements that control the levels of risk in its business and operations. For example, our ability to incur indebtedness is limited such that we are in compliance with our asset coverage ratio, as set forth in the 1940 Act, and we generally must invest at least 70% of our total assets in qualifying assets. In addition, we elected to be treated as a RIC under the Code. As a RIC we must, among other things, meet certain income source and asset diversification requirements.

We believe that the extent of the board of directors and its committees roles in risk oversight complements the board of directors leadership structure. Because they are comprised solely of Independent Directors, the Audit Committee and the Nominating and Corporate Governance Committee are able to exercise their oversight responsibilities without any conflict of interest that might discourage critical questioning and review. Through regular executive session meetings with the independent auditors, Chief Compliance Officer and Chief Executive Officer, the Independent Directors have similarly established direct communication and oversight channels that the board of directors believes foster open communication and early detection of issues of concern.

We believe that board of directors role in risk oversight must be evaluated on a case by case basis and that the current configuration and allocation of responsibilities among the board of directors and its committees with respect to the oversight of risk is appropriate. However, the board of directors and its committees continually re-examine the manner in which they administers their respective risk oversight functions, including through formal annual assessments, to ensure that they meet our needs.

Biographical Information

The board of directors believes that, collectively, the directors have balanced and diverse experience, qualifications, attributes and skills, which allow the board of directors to operate effectively in governing us and protecting the interests of our stockholders. Below is a description of the various experiences, qualifications, attributes and/or skills with respect to each director considered by the board of directors. Our directors have been divided into two groups-interested directors and Independent Directors. Interested directors are interested persons as defined in the 1940 Act.

Independent Directors

Adam K. Bernstein (49), Director. Mr. Bernstein became a Director of PennantPark Floating Rate Capital Ltd. and PennantPark Investment Corporation in October 2010 and February 2007, respectively. Mr. Bernstein is currently President of The Bernstein Companies, a Washington, D.C.-based real estate firm which he joined in 1986. Mr. Bernstein also serves as the President and Chief Executive Officer of Consortium Atlantic Realty Trust, Inc., a private real estate investment trust operating in the Mid-Atlantic region since its formation in 2000. Mr. Bernstein is the President of the Mid-Atlantic Regional Advisory Board of the University of Pennsylvania.

Marshall Brozost (45), Director. Mr. Brozost became a Director of PennantPark Floating Rate Capital Ltd. and PennantPark Investment Corporation in October 2010 and February 2007, respectively. Since May 2012, Mr. Brozost has been a Partner at Schulte Roth & Zabel, LLP, where he practices in the real estate and private equity groups. Prior to Schulte Roth & Zabel, Mr. Brozost practiced law at O Melveny & Myers LLP from 2001 to 2004 and Solomon & Weinberg LLP from 2004 to 2005 and Dewey & LeBoeuf LLP from 2005 to 2012. Mr. Brozost also served as a Vice President of Nomura Asset Capital Corporation from 1997 through 2000.

Jeffrey Flug (50), Director. Mr. Flug became a Director of PennantPark Floating Rate Capital Ltd. and PennantPark Investment Corporation in October 2010 and February 2007, respectively. Since October 2012, Mr. Flug has been a director of Sears Hometown and outlet store. Since 2009, Mr. Flug has been the President of Union Square Hospitality Group, LLC, an exclusive chain of restaurants. Mr. Flug was Chief Executive Officer and Executive Director of Millennium Promise Alliance, Inc. from 2006 to 2008. Millennium Promise is a non-profit organization whose mission is to eradicate extreme global poverty. Mr. Flug was Managing Director and Head of North American Institutional Sales at JP Morgan s Investment Bank from 2000 to 2006. From 1988 to 2000, Mr. Flug was Managing Director for Goldman Sachs & Co. in its Fixed Income Division.

Samuel L. Katz (47), Director. Mr. Katz became a Director of PennantPark Floating Rate Capital Ltd. and PennantPark Investment Corporation in October 2010 and February 2007, respectively. Since 2007, Mr. Katz has been the Managing Partner of TZP Group LLC, a private equity fund. He served as Chief Executive Officer of MacAndrews & Forbes Acquisition Holdings, Inc. from 2006 to 2007. From 1996 to 2006, Mr. Katz held a variety of senior positions at Cendant Corporation including, most recently, Chairman and Chief Executive Officer of the Cendant Travel Distribution Services Division from 2001 to 2005. Mr. Katz was also Co-Chairman of Cendant s Marketing Services Division as well as Chief Strategic Officer.

61

Interested Director

Arthur H. Penn (49), Founder, Chief Executive Officer and Chairman of the board of directors. Mr. Penn became the Chief Executive Officer and a Director of PennantPark Floating Rate Capital Ltd. and PennantPark Investment Corporation at their inception in October 2010 and January 2007, respectively. He also founded and became Managing Member of PennantPark Investment Advisers in January 2007. Mr. Penn co-founded Apollo Investment Management in 2004, where he was a Managing Partner from 2004 to 2006. He also served as Chief Operating Officer of Apollo Investment Corporation from its inception in 2004 to 2006 and served as President and Chief Operating Officer of that company in 2006. Mr. Penn was formerly a Managing Partner of Apollo Value Fund L.P. (formerly Apollo Distressed Investment Fund, L.P.) from 2003 to 2006. From 2002 to 2003, prior to joining Apollo, Mr. Penn was a Managing Director of CDC-IXIS Capital Markets. Mr. Penn previously served as Global Head of Leveraged Finance at UBS Warburg LLC (now UBS Investment Bank) from 1999 through 2001. Prior to joining UBS Warburg, Mr. Penn was Global Head of Fixed Income Capital markets for BT Securities and BT Alex. Brown Incorporated from 1994 to 1999. From 1992 to 1994, Mr. Penn served as Head of High-Yield Capital Markets at Lehman Brothers.

Executive Officer and Officer who are not Directors

Aviv Efrat (49), Chief Financial Officer and Treasurer. Mr. Efrat became the Chief Financial Officer and Treasurer of PennantPark Floating Rate Capital Ltd. and PennantPark Investment Corporation in October 2010 and February 2007, respectively. Mr. Efrat is also a Managing Director of PennantPark Investment Administration, LLC. Mr. Efrat was a Director at BlackRock, Inc., where he was responsible for a variety of administrative, operational, and financial aspects of closed-end and open-end registered investment companies, from 1997 to 2007. From 1994 to 1997, Mr. Efrat was in the Investment Companies Business Unit at Deloitte & Touche LLP. He is a member of the American Institute of Certified Public Accountants and the New York State Society of Certified Public Accountants.

Guy F. Talarico (57), Chief Compliance Officer. Mr. Talarico became the Chief Compliance Officer of PennantPark Floating Rate Capital Ltd. and PennantPark Investment Corporation in March 2011 and May 2008, respectively. Mr. Talarico has served as Chief Compliance Officer for investment advisers, private funds and investment companies since 2004. From 2001 to 2004, Mr. Talarico was Senior Director at Investors Bank & Trust Company where he was servicing investment advisers, mutual funds and institutions. From 1986 to 2001, Mr. Talarico was a division executive with JPMorgan Chase Bank, N.A., servicing equity and fixed-income portfolio management, money market trading and custody functions, as well as overseeing compliance. Mr. Talarico has been admitted to practice law in the States of New Jersey and New York.

Committees of the Board of Directors

For the fiscal year ended September 30, 2012, we held four board of directors meetings, four Audit Committee meetings and one Nominating and Corporate Governance Committee Meeting. All directors attended at least 75% of the aggregate number of meetings of the board of directors and of the respective committees on which they served. We require each director to make a diligent effort to attend all board of directors and committee meetings and encourage directors to attend annual stockholder meetings.

Audit Committee

The members of the Audit Committee are Messrs. Bernstein, Brozost, Flug and Katz, each of whom is independent for purposes of the 1940 Act and the NASDAQ corporate governance rules. Messrs. Flug and Katz serve as Co-Chairman of the Audit Committee. The Audit Committee operates pursuant to an Audit Committee Charter approved by the board of directors. The charter sets forth the responsibilities of the Audit Committee, which include selecting or retaining each year an independent registered public accounting firm (the auditors) to audit our accounts and records; reviewing and discussing with management and our auditors the annual audited financial statements, including disclosures made in management is discussion and analysis of financial condition and results of operations, and recommending to the board of directors whether the audited financial statements should be included in our annual report on Form 10-K; reviewing and discussing with management and the auditors our quarterly financial statements prior to the filings of our quarterly reports on Form 10-Q; pre-approving the auditors engagement to render audit and/or permissible non-audit services; and evaluating the qualifications, performance and independence of the auditors. The Audit Committee is also responsible for aiding our board of directors in fair value pricing of debt and equity securities. The board of directors and Audit Committee use the services of nationally recognized independent valuation firms to help them determine the fair value of certain securities. The Company is board of directors has determined that each of Messrs. Flug and Katz is an audit committee financial expert as that term is defined under Item 407 of Regulation S-K under the Exchange Act. The Audit Committee Charter is available on our website www.pennantpark.com.

62

Nominating and Corporate Governance Committee

The members of the Nominating and Corporate Governance Committee are Messrs. Bernstein, Brozost, Flug and Katz, each of whom is independent for purposes of the 1940 Act and the NASDAQ corporate governance rules. Messrs. Bernstein and Brozost serve as co-chairmen of the Nominating and Corporate Governance Committee. The Nominating and Corporate Governance Committee is responsible for selecting, researching and nominating directors for election by our stockholders, selecting nominees to fill vacancies on the board of directors or a committee of the board of directors, developing and recommending to the board of directors a set of corporate governance principles and overseeing the evaluation of the board and our management. The Nominating and Corporate Governance Committee has adopted a written Nominating and Corporate Governance Committee Charter that is available on our website www.pennantpark.com.

The Nominating and Corporate Governance Committee will consider stockholder recommendations for possible nominees for election as directors when such recommendations are submitted in accordance with the Company s bylaws, the Nominating and Corporate Governance Committee Charter and any applicable law, rule or regulation regarding director nominations. Nominations should be sent to Thomas Friedmann, Secretary, c/o PennantPark Floating Rate Capital Ltd., 590 Madison Avenue, 15th Floor, New York, New York 10022. When submitting a nomination to the Company for consideration, a stockholder must provide all information that would be required under applicable SEC rules to be disclosed in connection with election of a director, including the following minimum information for each director nominee: full name, age and address; principal occupation during the past five years; directorships on publicly held companies and investment companies during the past five years; number of shares of our common stock owned, if any; and a written consent of the individual to stand for election if nominated by the board of directors and to serve if elected by the stockholders.

Criteria considered by the Nominating and Corporate Governance Committee in evaluating the qualifications of individuals for election as director of the board of directors include compliance with the independence and other applicable requirements of the NASDAQ corporate governance rules and the 1940 Act, and all other applicable laws, rules, regulations and listing standards; the criteria, policies and principles set forth in our Nominating and Corporate Governance Committee Charters; and the ability to contribute to our effective management, taking into account our needs and such factors as the individual s experience, perspective, skills and knowledge of the industry in which we operate. The Nominating and Corporate Governance Committee has not adopted a formal policy with regard to the consideration of diversity in identifying individuals for election as members of the board of directors, but the Committee will consider such factors as they may deem are in the best interests of us and our stockholders. Those factors may include a person s differences of viewpoint, professional experience, education and skills, as well as his or her race, gender and national origin. In addition, as part of the board of directors s annual-self assessment, the members of the Nominating and Corporate Governance Committee evaluate the membership of the board of directors and whether the board of directors maintains satisfactory policies regarding membership selection.

Compensation Committee

We do not have a compensation committee because our executive officers do not receive compensation from us. Our board of directors, as a whole, participates in the consideration of director compensation and decisions are based on a review of data of companies, amongst other factors.

Compensation of Directors

The following table shows information regarding the compensation paid by us to our directors for the fiscal year ended September 30, 2012. No compensation is paid directly by us to any interested director or executive officer of the Company.

	PennantPark Floating Rate Capital Ltd.			PennantPark Investment Corporation				
Name	Aggregate compensation from the Company	Pension or retirement benefits accrued as part of our expense ⁽¹⁾		al paid to ctor/officer	Aggregate compensation from the Company	Pension or retirement benefits accrued as part of our expense ⁽¹⁾		tal paid to ctor/officer
Independent directors								
Adam K. Bernstein	\$ 56,250	None	\$	56,250	\$ 102,500	None	\$	102,500
Marshall Brozost	\$ 56,250	None	\$	56,250	\$ 102,500	None	\$	102,500
Jeffrey Flug	\$ 58,750	None	\$	58,750	\$ 112,500	None	\$	112,500
Samuel L. Katz	\$ 58,750	None	\$	58,750	\$ 112,500	None	\$	112,500
Interested director								
Arthur H. Penn	None	None		None	None	None		None
Executive officer								
Aviv Efrat ⁽²⁾	None	None		None	None	None		None

- (1) We do not have a profit sharing or retirement plan, and directors do not receive any pension or retirement benefits from us.
- (2) Mr. Efrat is an employee of the Administrator.

Each Independent Director receives an annual payment of \$50,000 for services performed on behalf of us as a director. The Independent Directors also receive \$1,250 plus reimbursement of reasonable out-of-pocket expenses incurred in connection with attending each board of directors meeting and receive \$500 plus reimbursement of reasonable out-of-pocket expenses incurred in connection with attending each committee meeting (unless combined with a board of directors meeting). In addition, each Co-Chairman of the Audit Committee receives an annual fee of \$3,750 and each Co-Chairman of any other committee receives an annual fee of \$1,250 for his additional services in these capacities. Also, we have purchased directors and officers liability insurance on behalf of our directors and officers. Independent Directors have the option to receive their directors fees paid in shares of our common stock, issued at a price per share equal to the greater of net asset value or the market price at the time of payment. No compensation is paid to directors who are interested persons (as defined in the 1940 Act).

63

Portfolio Managers, or Senior Investment Professionals, Biographical Information.

Our Investment Adviser has three experienced senior investment professionals in addition to Mr. Penn. These senior investment professionals of the Investment Adviser have worked together for many years, and average over 20 years of experience in the mezzanine lending, leveraged finance, distressed debt and private equity businesses. In addition, our senior investment professionals have been involved in originating, structuring, negotiating, managing and monitoring investments in each of these businesses across economic and market cycles. We believe this experience and history has resulted in a strong reputation with financial sponsors, management teams, investment bankers, attorneys and accountants, which provides us with access to substantial investment opportunities across the capital markets. Below is a summary of their biographical information. Our investment professionals receive no compensation from us. The compensation of these individuals is paid by our Investment Adviser and compensation includes a base salary and a bonus contingent upon past and future performance.

Jose A. Briones joined PennantPark Investment Advisers in December 2009. Previously, Mr. Briones was a Partner of Apollo Investment Management, L.P. and a member of its investment committee since 2006. He was a Managing Director with UBS Securities LLC in the Financial Sponsors and Leveraged Finance Group from 2001 to 2006. Prior to joining UBS he was a Vice President with JP Morgan in the Global Leveraged Finance Group from 1999 to 2001. From 1992 to 1999, Mr. Briones was a Vice President at BT Securities and BT Alex Brown Inc. in the Corporate Finance Department.

Salvatore Giannetti III joined PennantPark Investment Advisers in February 2007. Previously, Mr. Giannetti was a Partner in the private equity firm Wilton Ivy Partners since 2004. He was a Managing Director at UBS Securities LLC in its Financial Sponsors and Leveraged Finance Group from 2000 to 2001. From 1997 to 2000, Mr. Giannetti was a Managing Director in the Investment Banking Division at Deutsche Bank (joining BT Securities and BT Alex Brown Inc.). From 1986 to 1997, Mr. Giannetti worked in the Investment Banking, Syndicated Loan & Private Equity groups at Chase Securities Inc. and its predecessor firms, Chemical Securities and Manufacturers Hanover.

P. Whitridge Williams, Jr. joined PennantPark Investment Advisers in March 2007. Previously, Mr. Williams was a Managing Director in the Financial Sponsors and Leveraged Finance Group at UBS Securities LLC. Mr. Williams worked at UBS and predecessor firms, including Dillon Read and Co. Inc. from 1996 to 2007. During Mr. Williams tenure at UBS, he spent four years as a senior member of the Telecom, Media and Technology Group.

In addition to managing our investments, as of June 30, 2013 our portfolio managers also managed investments on behalf of the following entities:

Name	Entity	Investment Focus	
			Gross Assets (\$ in millions)
PennantPark Investment Corporation(1)	Business development	, i	\$1,102
Other Managed Fund ⁽¹⁾	Private Investment Fund	loans, mezzanine debt and equity investments. Other credit opportunities	33

(1) The management and incentive fees are based on gross assets and performance, respectively.

64

CONTROL PERSONS AND PRINCIPAL STOCKHOLDERS

The following table sets forth, as of August 8, 2013, certain ownership information with respect to our common stock for those persons who directly own, control or hold with the power to vote, 5 percent or more of our outstanding common stock and all officers and directors, as a group.

Name and address $^{(1)}$	Type of ownership ⁽²⁾	Shares	Percentage of Common Stock Outstanding
Independent Directors			
Adam K. Bernstein	Record/Beneficial	5,000	*
Marshall Brozost	Record/Beneficial		
Jeffrey Flug	Record/Beneficial		
Samuel L. Katz	Record/Beneficial	59,500	*
Interested director			
Arthur H. Penn ⁽³⁾	Record/Beneficial	149,209	1.0%
Executive officer			
Aviv Efrat	Record/Beneficial	13,750	*
All directors and executive officer as a group (6 persons)	Record/Beneficial	219,459	1.5%

⁽¹⁾ The address for each officer and director is c/o PennantPark Floating Rate Capital Ltd., 590 Madison Avenue, 15th Floor, New York, New York 10022.

⁽²⁾ Sole Voting Power.

(3) Mr. Penn is the Managing Member of PennantPark Investment Advisers, LLC and may therefore be deemed to own beneficially the 149,209 shares held by PennantPark Investment Advisers, LLC.

* Less than 1 percent.

65

Dollar Range of Securities Beneficially Owned by Directors, Officers and Senior Investment Professionals

The following table sets forth the dollar range of our common stock beneficially owned by each of our directors, officers and senior investment professionals as of August 8, 2013. Information as to the beneficial ownerships is based on information furnished to us by such persons. We are not part of a family of investment companies, as that term is defined in the 1940 Act.

Directors	Dollar Ra	Dollar Range of the Common Stock of each Company ⁽¹⁾		
	PennantPark Floating	PennantPark Investment		
Independent Directors	Rate Capital Ltd.	Corporation	Total	
Adam K. Bernstein	\$ 50,001 - \$100,000	Over \$1,000,000 ⁽²⁾	Over \$1,000,000	
Marshall Brozost	None	\$100,001 - \$ 500,000	\$100,001 - \$ 500,000	
Jeffrey Flug	None	Over \$1,000,000	Over \$1,000,000	
Samuel L. Katz	\$ 500,001 - \$1,000,000	Over \$1,000,000	Over \$1,000,000	
Interested director				
Arthur H. Penn ⁽³⁾	Over \$1,000,000	Over \$1,000,000	Over \$1,000,000	
Executive Officer				
Aviv Efrat	\$ 100,001 - \$ 500,000	\$500,000 - \$ 1,000,000	\$500,001 - \$ 1,000,000	
Senior Investment Professionals				
Jose A. Briones	\$500,001 - \$ 1,000,000	\$500,001 - \$ 1,000,000	Over \$1,000,000	
Salvatore Giannetti III	\$500,001 - \$ 1,000,000	\$100,001 - \$ 500,000	\$500,001 - \$ 1,000,000	
P. Whitridge Williams, Jr.	\$500,001 - \$ 1,000,000	\$500,001 - \$ 1,000,000	Over \$1,000,000	

66

⁽¹⁾ Dollar ranges are as follows: None; \$1-\$10,000; \$10,001-\$50,000; \$50,001-\$100,000; \$100,001-\$500,000; \$500,001-\$1,000,000; or over \$1,000,000.

⁽²⁾ Also reflects holdings of JAM Investments, LLC.

⁽³⁾ Also reflects holdings of PennantPark Investment Advisers, LLC.

CERTAIN RELATIONSHIPS AND TRANSACTIONS

Investment Management Agreement

PennantPark Floating Rate Capital Ltd. has entered into the Investment Management Agreement with the Investment Adviser under which the Investment Adviser, subject to the overall supervision of Company s board of directors, manages the day-to-day operations of and provides investment advisory services to the Company. Mr. Penn, our Chairman and Chief Executive Officer, is the managing member and a senior investment professional of, and has a financial and controlling interests in PennantPark Investment Advisers. The Company, through the Investment Adviser, manages day-to-day operations of and provides investment advisory services to Funding I under its collateral management agreement. Funding I s collateral management agreement does not affect the management or incentive fees that we pay to the Investment Adviser on a consolidated basis. Under the terms of our Investment Management Agreement, PennantPark Investment Advisers:

determines the composition of our portfolio, the nature and timing of the changes to our portfolio and the manner of implementing such changes;

identifies, evaluates and negotiates the structure of the investments we make (including performing due diligence on our prospective portfolio companies);

closes and monitors the investments we make.

PennantPark Investment Advisers services under our Investment Management Agreement are not exclusive, and it is free to furnish similar services, without the prior approval of our stockholders or our board of directors, to other entities so long as its services to us are not impaired. Our board of directors would monitor any potential conflicts that may arise upon such a development. For providing these services, the Investment Adviser receives a fee from us, consisting of two components a base management fee and an incentive fee, collectively, Management Fees.

Investment Advisory Fees

The base management fee is calculated at an annual rate of 1.00% of our gross assets (net of U.S. Treasury Bills, temporary draws under any Credit Facility and/or repurchase agreements or other balance sheet transactions undertaken at the end of a fiscal quarter for purposes of preserving investment flexibility for the next quarter, or average adjusted gross assets, if any (see example below)) and is payable quarterly in arrears. The base management fee is calculated based on the average value of our average adjusted gross total assets at the end of the two most recently completed calendar quarters, and appropriately adjusted for any share issuances or repurchases during the current calendar quarter. For example, if we sold shares on the 45th day of a quarter and did not use the proceeds from the sale to repay outstanding indebtedness, our gross assets for such quarter would give effect to the net proceeds of the issuance for only 45 days of the quarter during which the additional shares were outstanding. Base management fees for any partial month or quarter are appropriately pro-rated. PennantPark Investment Advisers, however, has waived the portion of the base management fee payable on any net proceeds of the initial public offering that were not invested in portfolio investments, inclusive of any temporary investments in cash, cash equivalents, U.S. government securities and other high-quality investment grade debt investments that mature in 12 months or less from the date of investment. For the three and nine months ended June 30, 2013, the Investment Adviser earned base management fee of \$0.5 million and \$1.5 million, respectively, from us. For the fiscal year ended September 30, 2012, and for the period March 4, 2011 (commencement of operations) to September 30, 2011, the Investment Adviser earned base management fees of \$1.5 million and \$0.4 million, respectively, from us.

The following is a hypothetical example of the calculation of average adjusted gross assets:

Gross assets as of December 31, 20XX = \$160 million

U.S. Treasury bills and temporary draws on credit facilities as of December 31, 20XX = \$10 million

Adjusted gross assets as of December 31, 20XX = \$150 million

Gross assets as of March 31, 20XX = \$200 million

U.S. Treasury bills and temporary draws on credit facilities as of March 31, 20XX = \$20 million

Adjusted gross assets as of March 31, 20XX = \$180 million

Average value of adjusted gross assets as of March 31, 20XX at the end of the two most recently completed calendar quarters, and appropriately adjusted for any share issuances or repurchases during the current calendar quarter = (\$150 million) / 2 = \$165 million

The incentive fee has two parts, as follows:

One part is calculated and payable quarterly in arrears based on our Pre-Incentive Fee Net Investment Income for the immediately preceding calendar quarter. For this purpose, Pre-Incentive Fee Net Investment Income means interest income, dividend income and any other income, including any other fees other than fees for providing managerial assistance, such as amendment, commitment, origination, structuring, diligence and consulting fees or other fees that we receive from portfolio companies accrued during the calendar quarter, minus our operating expenses for the quarter (including the base management fee, any expenses payable under the Administration Agreement, and any interest expense and distribution paid on any issued and outstanding preferred stock, but excluding the incentive fee). Pre-Incentive Fee Net Investment Income includes, in the case of investments with a deferred interest feature (such as OID, debt instruments with PIK interest and zero coupon securities), accrued income not yet received in cash. Pre-Incentive Fee Net Investment Income does not include any realized capital gains, computed net of all realized capital losses or unrealized capital appreciation or depreciation. Pre-Incentive Fee Net Investment Income, expressed as a percentage of the value of our net assets at the end of the immediately preceding calendar quarter, is compared to the hurdle rate of 1.75% per quarter (7.00% annualized). We pay the Investment Adviser an incentive fee with respect to our Pre-Incentive Fee Net Investment Income in each calendar quarter as follows: (1) no incentive fee in any calendar quarter in which our Pre-Incentive Fee Net Investment Income does not exceed the hurdle rate of 1.75%, (2) 50% of our Pre-Incentive Fee Net Investment Income with respect to that portion of such Pre-Incentive Fee Net Investment Income, if any, that exceeds the hurdle rate but is less than 2.9167% in any calendar quarter (11.67% annualized), and (3) 20% of the amount of our Pre-Incentive Fee Net Investment Income, if any, that exceeds 2.9167% in any calendar quarter. These calculations are pro-rated for any share issuances or repurchases during the relevant quarter. For the three and nine months ended June 30, 2013, the Investment Adviser earned a performance based incentive fee on net investment income as calculated under the Investment Management Agreement of \$0.4 million and \$1.0 million, respectively. For the three and nine months ended June 30, 2012, the Investment Adviser earned a performance based incentive fee on net investment income as calculated under the Investment Management Agreement, which resulted in an accrual of less than \$0.1 million. The performance based incentive fee on net investment income due to our Investment Adviser as calculated under the Investment Management Agreement (as described above) for the year ended September 30, 2012 resulted in an accrual of \$0.3 million. For the period March 4, 2011 (commencement of operations) to September 30, 2011, the Investment Adviser earned no performance based incentive fee on net investment income from us.

The following is a graphical representation of the calculation of quarterly incentive fee based on Pre-Incentive Fee Net Investment Income

Pre-Incentive Fee Net Investment Income

(expressed as a percentage of the value of net assets)

Percentage of Pre-Incentive Fee Net Investment Income

allocated to income-related portion of incentive fee

The second part of the incentive fee is determined and payable in arrears as of the end of each calendar year commencing on December 31, 2011 (or upon termination of the Investment Management Agreement, as of the termination date) and equals 20.0% of our realized capital gains, if any, on a cumulative basis from commencement of operations through the end of each calendar year, computed net of all realized capital losses and unrealized capital depreciation on a cumulative basis, less the aggregate amount of any previously paid capital gain incentive fees. For the three and nine months ended June 30, 2013 and 2012, the Investment Adviser did not earn a performance based incentive fee on capital gains as calculated under the Investment Management Agreement. The performance-based incentive fee on capital gains due to our Investment Adviser as calculated under the Investment Management Agreement (as described above) for the year ended September 30, 2012, and for the period March 4, 2011 (commencement of operations) to September 30, 2011, resulted in no accruals.

Under GAAP, we are required to accrue a capital gains incentive fee based upon net realized capital gains and net unrealized capital appreciation and depreciation on investments held at the end of each period. In calculating the capital gains incentive fee accrual, we considered the cumulative aggregate unrealized capital appreciation in the calculation, as a capital gains incentive fee would be payable if such unrealized capital appreciation were realized, even though such unrealized capital appreciation is not permitted to be considered in calculating the fee actually payable under the Investment Management Agreement. This accrual is calculated using the aggregate cumulative realized capital gains and losses and aggregate cumulative unrealized capital appreciation or depreciation. If such amount is positive at the end of a period, then we record a capital gains incentive fee equal to 20% of such amount, less the aggregate amount of actual capital gains related incentive fees paid in all prior years. If such amount is negative, then there is no accrual for such year. There can be no assurance that such unrealized capital appreciation will be realized in the future. For the three and nine months ended June 30, 2013, the Investment Adviser s performance based incentive fee on unrealized and realized capital gains as calculated under GAAP was approximately \$(0.3) million representing an expense reversal, and zero, respectively. For the three and nine months ended June 30, 2012, the Investment Adviser earned a performance based incentive fee on unrealized and realized capital gains as calculated under GAAP, which resulted in \$(0.1) million and no accrual, respectively. The performance based incentive fee on our unrealized and realized capital gains due to our Investment Adviser for the year ended September 30, 2012 resulted in an accrual of \$0.3 million. For the period March 4, 2011 (commencement of operations) to September 30, 2011, our unrealized and realized capital gains did not exceed our cumulative realized

Examples of Quarterly Incentive Fee Calculation

Example 1: Income Related Portion of Incentive Fee (*):

Alternative 1

Assumptions

Investment income (including interest, distributions, fees, etc.) = 1.25%

 $Hurdle^{(1)} = 1.75\%$

Base management $fee^{(2)} = 0.25\%$

Other expenses (legal, accounting, custodian, transfer agent, etc.) $^{(3)} = 0.20\%$

Pre-Incentive Fee Net Investment Income

(investment income (base management fee + other expenses)) = 0.80%

Pre-incentive net investment income does not exceed hurdle; therefore there is no incentive fee.

Alternative 2

Assumptions

Investment income (including interest, distributions, fees, etc.) = 2.70%

 $Hurdle^{(1)} = 1.75\%$

Base management $fee^{(2)} = 0.25\%$

Other expenses (legal, accounting, custodian, transfer agent, etc.) $^{(3)} = 0.20\%$

Pre-Incentive Fee Net Investment Income

(investment income (base management fee + other expenses)) = 2.25%

Incentive fee = 50% X Pre-Incentive Fee Net Investment Income, subject to catch-up

= 50% X (2.25% - 1.75%)

= 0.25%

68

Alternative 3

Assumptions

Investment income (including interest, distributions, fees, etc.) = 4.00%

 $Hurdle^{(1)} = 1.75\%$

Base management $fee^{(2)} = 0.25\%$

Other expenses (legal, accounting, custodian, transfer agent, etc.) $^{(3)} = 0.20\%$

Pre-Incentive Fee Net Investment Income

(investment income (base management fee + other expenses)) = 3.55%

- * The hypothetical amount of Pre-Incentive Fee Net Investment Income shown is based on a percentage of total net assets.
- (1) Represents 7.0% annualized Hurdle.
- (2) Represents 1.0% annualized base management fee.

=0.71%

- (3) Excludes organizational and offering expenses.
- (4) The catch-up provision is intended to provide the Investment Adviser with an incentive fee of approximately 20% on all of our Pre-Incentive Fee Net Investment Income as if a hurdle rate did not apply when our net investment income exceeds 2.9167% in any calendar quarter.

Example 2: Capital Gains Portion of Incentive Fee:

Alternative 1:

Assumptions

Year 1: \$20 million investment made in Company A (Investment A), and \$30 million investment made in Company B (Investment B)

Year 2: Investment A sold for \$50 million and fair market value (FMV) of Investment B determined to be \$32 million

Year 3: FMV of Investment B determined to be \$25 million

Year 4: Investment B sold for \$31 million

The capital gains portion of the incentive fee, if any, would be:

Year 1: None

Year 2: \$6 million capital gains incentive fee

\$30 million realized capital gains on sale of Investment A multiplied by 20%

Year 3: None

\$5 million cumulative fee (20% multiplied by \$25 million (\$30 million cumulative capital gains less \$5 million cumulative capital depreciation)) less \$6 million (previous capital gains fee paid in Year 2)

Year 4: \$200,000 capital gains incentive fee

\$6.2 million cumulative fee (\$31 million cumulative realized capital gains multiplied by 20%) less \$6 million (previous capital gains fee paid in Year 2)

69

Alternative 2

Assumptions

Year 1: \$20 million investment made in Company A (Investment A), \$30 million investment made in Company B (Investment B) and \$25 million investment made in Company C (Investment C)

Year 2: Investment A sold for \$50 million, FMV of Investment B determined to be \$25 million and FMV of Investment C determined to be \$25 million

Year 3: FMV of Investment B determined to be \$27 million and Investment C sold for \$30 million

Year 4: FMV of Investment B determined to be \$35 million

Year 5: Investment B sold for \$20 million

The capital gains portion of the incentive fee, if any, would be:

Year 1: None

Year 2: \$5 million capital gains incentive fee

20% multiplied by \$25 million (\$30 million realized capital gains on sale of Investment A less \$5 million unrealized capital depreciation on Investment B)

Year 3: \$1.4 million capital gains incentive fee⁽¹⁾

\$6.4 million cumulative fee (20% multiplied by \$32 million (\$35 million cumulative realized capital gains less \$3 million unrealized capital depreciation)) less \$5 million (previous capital gains fee paid in Year 2)

Year 4: None

Year 5: None

\$5 million cumulative fee (20% multiplied by \$25 million (\$35 million cumulative realized capital gains less \$10 million realized capital losses)) less \$6.4 million (previous cumulative capital gains fee paid in Year 2 and Year 3)

(1) As illustrated in Year 3 of Alternative 1 above, if PennantPark Floating Rate Capital Ltd. were to be wound up on a date other than December 31 of any year, PennantPark Floating Rate Capital Ltd. may have paid aggregate capital gain incentive fees that are more than the amount of such fees that would be payable if PennantPark Floating Rate Capital Ltd. had been wound up on December 31 of such year.

70

Duration and Termination

The Investment Management Agreement was re-approved by our board of directors, including a majority of our directors who are not interested persons of us or the Investment Adviser, in February 2013. Unless terminated earlier as described below, the Investment Management Agreement will continue in effect for a period of one year through February 2014. It will remain in effect if approved annually by our board of directors, or by the affirmative vote of the holders of a majority of our outstanding voting securities, including, in either case, approval by a majority of our directors who are not interested persons. In determining to re-approve the Investment Management Agreement, our board of directors requested information from the Investment Adviser that enabled it to evaluate a number of factors relevant to its determination. These factors included the nature, quality and extent of services performed by the Investment Adviser, our ability to manage conflicts of interest effectively, our short and long-term performance, our costs, including as compared to comparable externally and internally managed publicly traded BDCs that engage in similar investing activities, our profitability and any economies of scale. Based on the information reviewed and the considerations detailed above, our board of directors, including all of our directors who are not interested persons of the Investment Adviser, concluded that the investment advisory fee rates and terms are fair and reasonable in relation to the services provided and re-approved the Investment Management Agreement as being in the best interests of our stockholders.

The Investment Management Agreement will automatically terminate in the event of its assignment. The Investment Management Agreement may be terminated by either party without penalty upon 60 days written notice to the other. See Risk Factors Risks relating to our business and structure We are dependent upon our Investment Adviser s key personnel for our future success, and if we are or our Investment Adviser is unable to hire and retain qualified personnel or if we lose any member of our management team, our ability to achieve our investment objectives could be significantly harmed.

Organization of the Investment Adviser

PennantPark Investment Advisers is a registered investment adviser under the Investment Advisers Act of 1940, as amended, or the Advisers Act. The principal executive office of PennantPark Investment Advisers is located at 590 Madison Avenue, 15th Floor, New York, NY 10022.

Administration Agreement

Pursuant to the Administration Agreement, the Administrator furnishes us with office facilities, equipment and clerical, bookkeeping and record keeping services at such facilities. Under our Administration Agreement, the Administrator performs, or oversees the performance of, our required administrative services, which include, among other things, being responsible for the financial records which we are required to maintain and preparing reports to our stockholders and reports filed with the SEC. In addition, the Administrator assists us in determining and publishing our net asset value, oversees the preparation and filing of our tax returns and the printing and dissemination of reports to our stockholders, and generally oversees the payment of our expenses and the performance of administrative and professional services rendered to us by others. Payments under our Administration Agreement are equal to an amount based upon our allocable portion of the Administrator s overhead in performing its obligations under our Administration Agreement, including rent and our allocable portion of the cost of compensation and related expenses of our Chief Compliance Officer and Chief Financial Officer and their respective staffs. Under our Administration Agreement, the Administrator offers, on our behalf, managerial assistance to those portfolio companies to which we are required to offer such assistance. To the extent that our Administrator outsources any of its functions, we will pay the fees associated with such functions on a direct basis without profit to the Administrator. For the three and nine months ended June 30, 2013, the Investment Adviser and Administrator, collectively, were reimbursed approximately \$0.1 million and \$0.3 million, respectively, from us, including expenses it incurred on behalf of the Administrator, for services described above. For the three and nine months ended June 30, 2012, the Investment Adviser was reimbursed approximately less than \$0.1 million and \$0.2 million, respectively in total from us, including expenses it incurred on behalf of the Administrator, for services described above. For the year ended September 30, 2012, the Investment Adviser and Administrator, collectively, were reimbursed approximately \$0.2 million, from us, including expenses incurred by the Investment Adviser on behalf of the Administrator, for the services described above. For the period March 4, 2011 (commencement of operations) to September 30, 2011, the Investment Adviser and Administrator, collectively, were reimbursed approximately \$0.1 million from us, including expenses the Investment Adviser incurred on behalf of the Administrator, for the services described

Duration and Termination

The Administration Agreement was re-approved by our board of directors, including a majority of our directors who are not interested persons of us, in February 2013. Unless terminated earlier as described below, our Administration Agreement will continue in effect for a period of one year through February 2014. It will remain in effect if approved annually by our board of directors, or by the affirmative vote of the holders of a majority of our outstanding voting securities, including, in either case, approval by a majority of our directors who are not interested persons. The Administration Agreement may not be assigned by either party without the consent of the other party. The Administration Agreement may be terminated by either party without penalty upon not more than 60 days written notice to the other. See Risk Factors Risks Relating to our Business and Structure We are dependent upon our Investment Adviser s key personnel for our future success, and if we or our Investment Adviser is unable to hire and retain qualified personnel or if we lose any member of our management team, our ability to achieve our investment objectives could be significantly harmed for more information.

Indemnification

Our Investment Management Agreement and Administration Agreement provide that, absent willful misfeasance, bad faith or gross negligence in the performance of their duties or by reason of the reckless disregard of their duties and obligations, PennantPark Investment Advisers and PennantPark Investment Administration and their officers, manager, partners, agents, employees, controlling persons, members and any other person or entity affiliated with them are entitled to indemnification from us for any damages, liabilities, costs and expenses (including reasonable attorneys fees and amounts reasonably paid in settlement) arising

from the rendering of PennantPark Investment Advisers and PennantPark Investment Administration s services under our Investment Management Agreement or Administration Agreement or otherwise as Investment Adviser or Administrator for us.

License Agreement

We have entered into the License Agreement with PennantPark Investment Advisers pursuant to which PennantPark Investment Advisers has granted us a royalty-free, non-exclusive license to use the name PennantPark. Under this agreement, we have a right to use the PennantPark name, for so long as PennantPark Investment Advisers or one of its affiliates remains our Investment Adviser. Other than with respect to this limited license, we have no legal right to the PennantPark name.

71

Sales Load Repayment

In connection with our initial public offering, the Investment Adviser paid to the underwriters 2% of the sales load, or approximately \$2.1 million in the aggregate, with respect to the offering of shares of our common stock. We (and indirectly our stockholders) agreed to repay this amount (a) if during any four consecutive calendar quarter-periods ending on or after April 13, 2012 our Pre-Incentive Fee Net Investment Income equaled or exceeded 1.75% (7.0% annualized) of our net assets at the beginning of such period (as adjusted for any issuances or repurchases of shares of our common stock) or (b) upon our liquidation. Based on actual returns, we met the conditions for repayment to the Investment Adviser at the end of the quarter ended December 31, 2012 and repaid approximately \$2.1 million to the Investment Adviser, which then used such amounts to purchase shares of our common stock in the secondary market.

72

DETERMINATION OF NET ASSET VALUE

The net asset value per share of our outstanding shares of common stock is determined quarterly by dividing the value of total assets minus liabilities by the total number of shares outstanding.

As a BDC, we generally invest in illiquid securities including debt and equity investments of middle-market companies. Our board of directors generally uses market quotations to assess the value of our investments for which market quotations are readily available. We obtain these market values from independent pricing services or at the bid prices obtained from at least two broker/dealers if available, otherwise by a principal market maker or a primary market dealer. If the board of directors has a bona fide reason to believe any such market quote does not reflect the fair value of an investment, it may independently value such investments by using the valuation procedure that it uses with respect to assets for which market quotations are not readily available. Investments, of sufficient credit quality, purchased within 60 days of maturity are valued at cost plus accreted discount, or minus amortized premium, which approximates value.

We expect that there will not be readily available market values for most, if not all, of the investments which are or will be in our portfolio, and we value such investments at fair value as determined in good faith by or under the direction of our board of directors using a documented valuation policy, described herein, and a consistently applied valuation process. With respect to investments for which there is no readily available market value, the factors that the board of directors may take into account in pricing our investments at fair value include, as relevant, the nature and realizable value of any collateral, the portfolio company s ability to make payments and its earnings and discounted cash flow, the markets in which the portfolio company does business, comparison to publicly traded securities and other relevant factors. When an external event such as a purchase transaction, public offering or subsequent equity sale occurs, we consider the pricing indicated by the external event to corroborate or revise our valuation. Due to the inherent uncertainty of determining the fair value of investments that do not have a readily available market value, the price used in an actual transaction may be different than our valuation and the differences may be material.

With respect to investments for which market quotations are not readily available, or for which market quotations are deemed not reflective of the fair value, our board of directors undertakes a multi-step valuation process each quarter, as described below:

- (1) Our quarterly valuation process begins with each portfolio company or investment being initially valued by the investment professionals of the Investment Adviser responsible for the portfolio investment;
- (2) Preliminary valuation conclusions are then documented and discussed with the management of our Investment Adviser;
- (3) Our board of directors also engages independent valuation firms to conduct independent appraisals of our investments for which market quotations are not readily available or are readily available but deemed not reflective of the fair value of an investment. The independent valuation firms review management s preliminary valuations in light of their own independent assessment and also in light of any market quotations obtained from an independent pricing service, broker, dealer or market maker;
- (4) The audit committee of our board of directors reviews the preliminary valuations of the Investment Adviser and that of the independent valuation firms and responds and supplements the valuation recommendations of the independent valuation firms to reflect any comments; and
- (5) The board of directors discusses these valuations and determines the fair value of each investment in our portfolio in good faith, based on the input of our Investment Adviser, the independent valuation firms and the audit committee.

To the extent we invest in derivative instruments in the future, such instruments would be valued at fair value in accordance with our valuation policy.

Fair value, as defined under ASC 820, is the price that we would receive upon selling an investment or pay to transfer a liability in an orderly transaction to a market participant in the principal or most advantageous market for the investment or liability. ASC 820 emphasizes that valuation techniques maximize the use of observable market inputs and minimize the use of unobservable inputs. Inputs refer broadly to the assumptions that market participants would use in pricing an asset or liability, including assumptions about risk. Inputs may be observable or unobservable inputs reflect the assumptions market participants would use in pricing an asset or liability based on market data obtained from sources independent of us. Unobservable inputs reflect the assumptions market participants would use in pricing an asset or liability based on the best information available to us at the reporting period date.

Determinations In Connection With Offerings

In connection with each offering of shares of our common stock, our board of directors or a committee thereof is required to make the determination that we are not selling shares of our common stock at a price below net asset value of our common stock at the time at which the sale is made unless we receive the consent of the majority of our common stockholders to do so, and the board of directors decides that such an offering is in the best interests of our common stockholders. Our

board of directors will consider the following factors, among others, in making such determination:

the net asset value of our common stock disclosed in the most recent periodic report that we filed with the SEC;

our management s assessment of whether any change in the net asset value of our common stock has occurred (including through the realization of gains on the sale of our portfolio securities) during the period beginning on the date of the most recent public filing with the SEC that discloses the net asset value of our common stock and ending two days prior to the date of the sale of our common stock; and

the magnitude of the difference between the offering price of the shares of our common stock in the proposed offering and management s assessment of any change in the net asset value of our common stock during the period discussed above.

73

Table of Contents

Importantly, this determination will not necessarily require that we calculate the net asset value of our common stock in connection with each offering of shares of our common stock, but instead it will involve the determination by our board of directors or a committee thereof that we are not selling shares of our common stock at a price below the then current net asset value of our common stock at the time at which the sale is made or otherwise in violation of the 1940 Act. However, if we receive the consent of a majority of our common stockholders to issue shares of our common stock at a price below our then current NAV and our board of directors decides that such an offering is in the best interest of our common stockholders, then we may undertake such an offering. See Sales Of Common Stock Below Net Asset Value for more information.

To the extent that the above procedures result in even a remote possibility that we may (i) in the absence of stockholder approval issue shares of our common stock at a price below the then current net asset value of our common stock at the time at which the sale is made or (ii) trigger our undertaking to suspend the offering of shares of our common stock pursuant to this prospectus if the net asset value fluctuates by certain amounts in certain circumstances until the prospectus is amended, the board of directors or a committee thereof will elect, in the case of clause (i) above, either to postpone the offering until such time that there is no longer the possibility of the occurrence of such event or to undertake to determine net asset value within two days prior to any such sale to ensure that such sale will not be below our then current net asset value, and, in the case of clause (ii) above, to comply with such undertaking or to undertake to determine net asset value to ensure that such undertaking has not been triggered.

We may, however, subject to the requirements of the 1940 Act, issue subscription rights to acquire our common stock at a price below the current net asset value of the common stock if our board of directors determines that such sale is in our best interests and the best interests of our common stockholders. In any such case, the price at which our securities are to be issued and sold may not be less than a price, that in the determination of our board of directors, closely approximates the market value of such securities. We will not offer transferable subscription rights to our stockholders at a price equivalent to less than the then current net asset value per share of common stock, excluding underwriting commissions, unless we first file a post-effective amendment that is declared effective by the SEC with respect to such issuance and the common stock to be purchased in connection with the rights represents no more than one-third of our outstanding common stock at the time such rights are issued. In addition, we note that for us to file a post-effective amendment to this registration statement on Form N-2, we must then be qualified to register our securities on Form N-2. If we raise additional funds by issuing more common stock or warrants or senior securities convertible into, or exchangeable for, our common stock, the percentage ownership of our common stockholders at that time would decrease, and our common stockholders may experience dilution.

These processes and procedures are part of our compliance policies and procedures. Records will be made contemporaneously with all determinations of the board of directors described in this section, and we will maintain these records with other records that we are required to maintain under the 1940 Act.

74

DIVIDEND REINVESTMENT PLAN

We have adopted a dividend reinvestment plan that provides for reinvestment of our dividends and other distributions on behalf of our stockholders, unless a stockholder elects to receive cash as provided below. As a result, if our board of directors authorizes, and we declare, a cash dividend or other distribution, then our stockholders who have not opted out of our dividend reinvestment plan will have their cash distribution automatically reinvested in additional shares of our common stock, rather than receiving the cash distribution.

No action is required on the part of registered stockholders to have their cash dividend or other distribution reinvested in shares of our common stock. A registered stockholder may elect to receive an entire distribution in cash by notifying American Stock Transfer & Trust Company, LLC the plan administrator and our transfer agent and registrar, in writing so that such notice is received by the plan administrator no later than the record date for distributions to stockholders. The plan administrator will set up an account for shares acquired through the plan for each stockholder who has not elected to receive dividends or other distributions in cash and hold such shares in non-certificated form. Upon request by a stockholder participating in the plan, received in writing not less than 10 days prior to the record date, the plan administrator will, instead of crediting shares to the participant s account, issue a certificate registered in the participant s name for the number of whole shares of our common stock and a check for any fractional share.

Those stockholders whose shares are held by a broker or other financial intermediary may receive dividends and other distributions in cash by notifying their broker or other financial intermediary of their election.

Generally, we intend to issue shares to implement the plan, when our shares are trading at a premium to our net asset value per share. However, we reserve the right to purchase shares in the open market in connection with our implementation of the plan. The number of shares to be issued to a stockholder is determined by dividing the total dollar amount of the distribution payable to such stockholder by the market price per share of our common stock at the close of regular trading on the NASDAQ Global Select Market on the valuation date for such distribution. Market price per share on that date will be the closing price for such shares on the NASDAQ Global Select Market or, if no sale is reported for such day, at the average of their reported bid and asked prices. The number of shares of our common stock to be outstanding after giving effect to payment of the dividend or other distribution cannot be established until the value per share at which additional shares will be issued has been determined and elections of our stockholders have been tabulated.

Except as described below, the plan administrator s fees will be paid by us. If a participant elects by written notice to the plan administrator to have the plan administrator sell part or all of the shares held by the plan administrator in the participant s account and remit the proceeds to the participant, the plan administrator is authorized to deduct a \$15.00 transaction fee plus a \$0.10 per share brokerage commissions from the proceeds. Additionally, there are brokerage commissions, currently \$0.03 per share, incurred in connection with open market purchases.

Stockholders who receive dividends and other distributions in the form of stock are subject to the same federal, state and local tax consequences as are stockholders who elect to receive their distributions in cash. A stockholder s basis for determining gain or loss upon the sale of stock received in a dividend or other distribution from us will be equal to the total dollar amount of the distribution payable to the stockholder. Any stock received in a dividend or other distribution will have a new holding period for tax purposes commencing on the day following the day on which the shares are credited to the U.S. stockholder s account.

Participants may terminate their accounts under the plan by notifying the plan administrator via its website at www.amstock.com or by filling out the transaction request form located at bottom of their statement and sending it to the plan administrator.

The plan may be terminated by us upon notice in writing mailed to each participant at least 30 days prior to any record date for the payment of any dividend by us. All correspondence concerning the plan should be directed to the plan administrator by mail at American Stock Transfer & Trust Company, LLC, 6201 15th Avenue, 3rd Floor, Brooklyn, New York 11219, or by the plan administrator s Interactive Voice Response System at 1-800-278-4353.

75

DESCRIPTION OF OUR CAPITAL STOCK

The following description is based on relevant portions of the Maryland General Corporation Law and on our charter and bylaws. This summary is not necessarily complete, and we refer you to the Maryland General Corporation Law and our charter and bylaws for a more detailed description of the provisions summarized below.

Capital Stock

As of August 8, 2013, our authorized capital stock consisted of 100,000,000 shares of stock, par value \$0.001 per share, all of which is classified as common stock. Our common stock is quoted on the NASDAQ Global Select Market under the ticker symbol PFLT. There are no outstanding options or warrants to purchase our stock. No stock has been authorized for issuance under any equity compensation plans. Under Maryland law, our stockholders generally are not personally liable for our debts or obligations.

The last reported closing market price of our common stock on August 8, 2013 was \$14.02 per share. As of August 8, 2013, we had five stockholders of record.

The following are our outstanding classes of securities as of August 8, 2013:

		Amount Held by	
Title of Class	Amount Authorized	Us or for Our Account	Amount Outstanding

Common Stock, par value \$0.001 per share 100,000,000 14,709,356

Under our charter, our board of directors is authorized to classify and reclassify any unissued shares of stock into other classes or series of stock and authorize the issuance of shares of stock without obtaining stockholder approval. As permitted by the Maryland General Corporation Law, our charter provides that the board of directors, without any action by our stockholders, may amend the charter from time to time to increase or decrease the aggregate number of shares of stock or the number of shares of stock of any class or series that we have authority to issue.

Common stock

All shares of our common stock have equal rights as to earnings, assets, distributions and voting and, when they are issued, will be duly authorized, validly issued, fully paid and nonassessable. Distributions may be paid to the holders of our common stock if, as and when authorized by our board of directors and declared by us out of funds legally available. Shares of our common stock have no preemptive, exchange, conversion or redemption rights and are freely transferable, except where their transfer is restricted by federal and state securities laws or by contract. In the event of a liquidation, dissolution or winding up of us, each share of our common stock would be entitled to share ratably in all of our assets that are legally available for distribution after we pay all debts and other liabilities and subject to any preferential rights of holders of our preferred stock, if any preferred stock is outstanding at such time. Each share of our common stock is entitled to one vote on all matters submitted to a vote of stockholders, including the election of directors. Except as provided with respect to any other class or series of stock, the holders of our common stock will possess exclusive voting power. There is no cumulative voting in the election of directors, which means that holders of a majority of the outstanding shares of common stock can elect all of our directors, and holders of less than a majority of such shares will be unable to elect any director.

Limitation on Liability of Directors and Officers; Indemnification and Advance of Expenses

Maryland law permits a Maryland corporation to include in its charter a provision limiting the liability of its directors and officers to the corporation and its stockholders for money damages except for liability resulting from (a) actual receipt of an improper benefit or profit in money, property or services or (b) active and deliberate dishonesty established by a final judgment as being material to the cause of action. Our charter contains such a provision which eliminates directors and officers liability to the maximum extent permitted by Maryland law, subject to the requirements of the 1940 Act.

76

Our charter authorizes us, to the maximum extent permitted by Maryland law and subject to the requirements of the 1940 Act, to obligate us to indemnify, and to pay or reimburse reasonable expenses in advance of final disposition of a proceeding to, any present or former director or officer or any individual who, while a director or officer and at our request, serves or has served another corporation, real estate investment trust, partnership, joint venture, trust, employee benefit plan, or any other enterprise as a director, officer, partner or trustee, from and against any claim or liability to which that person may become subject or which that person may incur by reason of his or her service in any such capacity and to pay or reimburse their reasonable expenses in advance of final disposition of a proceeding.

Our bylaws obligate us, to the maximum extent permitted by Maryland law and subject to the requirements of the 1940 Act, to indemnify any present or former director or officer or any individual who, while a director or officer and at our request, serves or has served another corporation, real estate investment trust, partnership, joint venture, trust, employee benefit plan, or any other enterprise as a director, officer, partner or trustee and who is made, or threatened to be made, a party to a proceeding by reason of his or her service in any such capacity from and against any claim or liability to which that person may become subject or which that person may incur by reason of his or her service in any such capacity and, without requiring a preliminary determination of the ultimate entitlement to indemnification, to pay or reimburse their reasonable expenses in advance of final disposition of a proceeding. The charter and bylaws also permit us to indemnify and advance expenses to any person who served a predecessor of us in any of the capacities described above and any of our employees or agents or any employees or agents of our predecessor. In accordance with the 1940 Act, we will not indemnify any person for any liability to which such person would be subject by reason of such person s willful misfeasance, bad faith, gross negligence or reckless disregard of the duties involved in the conduct of his or her office.

Maryland law requires a corporation (unless its charter provides otherwise, which our charter does not) to indemnify a director or officer who has been successful, on the merits or otherwise, in the defense of any proceeding to which he or she is made, or threatened to be made, a party by reason of his or her service in that capacity. Maryland law permits a corporation to indemnify its present and former directors and officers, among others, against judgments, penalties, fines, settlements and reasonable expenses actually incurred by them in connection with any proceeding to which they may be made, or threatened to be made, a party by reason of their service in those or other capacities unless it is established that (a) the act or omission of the director or officer was material to the matter giving rise to the proceeding and (1) was committed in bad faith or (2) was the result of active and deliberate dishonesty, (b) the director or officer actually received an improper personal benefit in money, property or services or (c) in the case of any criminal proceeding, the director or officer had reasonable cause to believe that the act or omission was unlawful. However, under Maryland law, a Maryland corporation may not indemnify for an adverse judgment in a suit by or in the right of the corporation or for a judgment of liability on the basis that a personal benefit was improperly received unless, in either case, a court orders indemnification, and then only for expenses. In addition, Maryland law permits a corporation to advance reasonable expenses to a director or officer upon the corporation s receipt of (a) a written affirmation by the director or officer of his or her good faith belief that he or she has met the standard of conduct necessary for indemnification by the corporation and (b) a written undertaking by him or her or on his or her behalf to repay the amount paid or reimbursed by the corporation if it is ultimately determined that the standard of conduct was not met.

Provisions of the Maryland General Corporation Law and our Charter and Bylaws

The Maryland General Corporation Law and our charter and bylaws contain provisions that could make it more difficult for a potential acquirer to acquire us by means of a tender offer, proxy contest or otherwise. These provisions are expected to discourage certain coercive takeover practices and inadequate takeover bids and to encourage persons seeking to acquire control of us to negotiate first with our board of directors. We believe that the benefits of these provisions outweigh the potential disadvantages of discouraging any such acquisition proposals because, among other things, the negotiation of such proposals may improve their terms

Classified board of directors

Our board of directors is divided into three classes of directors serving staggered three-year terms. The terms of the first, second and third classes will expire at the annual meeting of stockholders held in 2015, 2016, and 2014, respectively, and in each case, those directors will serve until their successors are duly elected and qualify. Upon expiration of their current terms, directors of each class will be elected to serve for a term expiring at the annual meeting of stockholders held in the third year following the year of their election and until their successors are duly elected and qualify and each year one class of directors will be elected by the stockholders. A classified board may render a change in control of us or removal of our incumbent management more difficult. We believe, however, that the longer time required to elect a majority of a classified board of directors will help to ensure the continuity and stability of our management and policies.

Election of directors

Our charter and bylaws provide that the affirmative vote of the holders of a majority of the total votes cast for and affirmatively withheld as to a nominee in the election of directors is required to elect a director. Pursuant to the charter, our board of directors may amend the bylaws to alter the vote required to elect directors.

Number of directors; vacancies; removal

Our charter provides that the number of directors will be set only by the board of directors in accordance with our bylaws. Our bylaws provide that a majority of our entire board of directors may at any time increase or decrease the number of directors. However, unless our bylaws are amended, the number of directors may never be less than the minimum number required under the Maryland General Corporation Law nor more than fifteen. We have elected to be subject to the provision of Subtitle 8 of Title 3 of the Maryland General Corporation Law regarding the filling of vacancies on the board of directors. Accordingly, except as may be provided by the board of directors in setting the terms of any class or series of preferred stock, any and all vacancies on the board of directors may be filled only by the affirmative vote of a majority of the remaining directors in office, even if the remaining directors do not constitute a quorum, and any director elected to fill a vacancy will serve for the remainder of the full term of the directorship in which the vacancy occurred and until a successor is elected and qualifies, subject

to any applicable requirements of the 1940 Act.

77

Table of Contents

Our charter provides that a director may be removed only for cause, as defined in our charter, and then only by the affirmative vote of at least two-thirds of the votes entitled to be cast in the election of directors.

Action by stockholders

Under the Maryland General Corporation Law, stockholder action can be taken only at an annual or special meeting of stockholders or by unanimous written consent in lieu of a meeting (unless the charter provides for stockholder action by less than unanimous consent, which our charter does not). These provisions may have the effect of delaying consideration of a stockholder proposal until the next annual meeting.

Calling of special meetings of stockholders

Our bylaws provide that special meetings of stockholders may be called by our board of directors and certain of our officers. Additionally, our bylaws provide that, subject to the satisfaction of certain procedural and informational requirements by the stockholders requesting the meeting, a special meeting of stockholders will be called by the secretary of the corporation upon the written request of stockholders entitled to cast not less than a majority of all the votes entitled to be cast at such meeting.

Approval of extraordinary corporate action; amendment of charter and bylaws

Under Maryland law, a Maryland corporation generally cannot dissolve, amend its charter, merge, sell all or substantially all of its assets, engage in a share exchange or engage in similar transactions outside the ordinary course of business, unless approved by the affirmative vote of stockholders entitled to cast at least two-thirds of the votes entitled to be cast on the matter. However, a Maryland corporation may provide in its charter for approval of these matters by a lesser percentage, but not less than a majority of all of the votes entitled to be cast on the matter. Our charter generally provides for approval of charter amendments and extraordinary transactions by the stockholders entitled to cast at least a majority of the votes entitled to be cast on the matter. Our charter also provides that certain charter amendments and any proposal for our conversion, whether by merger or otherwise, from a closed-end company to an open-end company or any proposal for our liquidation or dissolution requires the approval of the stockholders entitled to cast at least 80 percent of the votes entitled to be cast on such matter. However, if such amendment or proposal is approved by at least two-thirds of our continuing directors (in addition to approval by our board of directors), such amendment or proposal may be approved by a majority of the votes entitled to be cast on such a matter. The continuing directors are defined in our charter as our current directors as well as those directors whose nomination for election by the stockholders or whose election by the directors to fill vacancies is approved by a majority of the continuing directors then on the board of directors.

Our charter and bylaws provide that the board of directors will have the exclusive power to adopt, alter or repeal any provision of our bylaws and to make new bylaws.

No appraisal rights

Except with respect to appraisal rights arising in connection with the Maryland Control Share Acquisition Act discussed below, as permitted by the Maryland General Corporation Law, our charter provides that stockholders will not be entitled to exercise appraisal rights.

Control share acquisitions

The Control Share Acquisition Act provides that control shares of a Maryland corporation acquired in a control share acquisition have no voting rights except to the extent approved by the affirmative vote of two-thirds of the votes entitled to be cast on the matter. Shares owned by the acquirer, by officers or by directors who are employees of the corporation are excluded from shares entitled to vote on the matter. Control shares are voting shares of stock which, if aggregated with all other shares of stock owned by the acquirer or in respect of which the acquirer is able to exercise or direct the exercise of voting power (except solely by virtue of a revocable proxy), would entitle the acquirer to exercise voting power in electing directors within one of the following ranges of voting power:

one-tenth or more but less than one-third;
one-third or more but less than a majority; or
a majority or more of all voting power.

78

The requisite stockholder approval must be obtained each time an acquirer crosses one of the thresholds of voting power set forth above. Control shares do not include shares the acquiring person is then entitled to vote as a result of having previously obtained stockholder approval. A control share acquisition means the acquisition of issued and outstanding control shares, subject to certain exceptions.

A person who has made or proposes to make a control share acquisition may compel the board of directors of the corporation to call a special meeting of stockholders to be held within 50 days of demand to consider the voting rights of the shares. The right to compel the calling of a special meeting is subject to the satisfaction of certain conditions, including an undertaking to pay the expenses of the meeting. If no request for a meeting is made, the corporation may itself present the question at any stockholders meeting.

If voting rights are not approved at the meeting or if the acquiring person does not deliver an acquiring person statement as required by the statute, then the corporation may repurchase for fair value any or all of the control shares, except those for which voting rights have previously been approved. The right of the corporation to repurchase control shares is subject to certain conditions and limitations. Fair value is determined, without regard to the absence of voting rights for the control shares, as of the date of the last control share acquisition by the acquirer or of any meeting of stockholders at which the voting rights of the shares are considered and not approved. If voting rights for control shares are approved at a stockholders meeting and the acquirer becomes entitled to vote a majority of the shares entitled to vote, all other stockholders may exercise appraisal rights. The fair value of the shares as determined for purposes of appraisal rights may not be less than the highest price per share paid by the acquirer in the control share acquisition.

The Control Share Acquisition Act does not apply (a) to shares acquired in a merger, consolidation or share exchange if the corporation is a party to the transaction or (b) to acquisitions approved or exempted by the charter or bylaws of the corporation.

Our bylaws contain a provision exempting from the Control Share Acquisition Act any and all acquisitions by any person of our shares of stock. There can be no assurance that such provision will not be amended or eliminated at any time in the future to the extent permitted by the 1940 Act.

Business combinations

Under Maryland law, business combinations between a Maryland corporation and an interested stockholder or an affiliate of an interested stockholder are prohibited for five years after the most recent date on which the interested stockholder becomes an interested stockholder. These business combinations include a merger, consolidation, share exchange or, in circumstances specified in the statute, an asset transfer or issuance or reclassification of equity securities. An interested stockholder is defined as:

any person who beneficially owns 10% or more of the voting power of the corporation s shares; or

an affiliate or associate of the corporation who, at any time within the two-year period prior to the date in question, was the beneficial owner of 10% or more of the voting power of the then outstanding voting stock of the corporation.

A person is not an interested stockholder under this statute if the board of directors approved in advance the transaction by which he otherwise would have become an interested stockholder. However, in approving a transaction, the board of directors may provide that its approval is subject to compliance, at or after the time of approval, with any terms and conditions determined by the board.

After the five-year prohibition, any business combination between the corporation and an interested stockholder generally must be recommended by the board of directors of the corporation and approved by the affirmative vote of at least:

80% of the votes entitled to be cast by holders of outstanding shares of voting stock of the corporation; and

two-thirds of the votes entitled to be cast by holders of voting stock of the corporation other than shares held by the interested stockholder with whom or with whose affiliate the business combination is to be effected or held by an affiliate or associate of the interested stockholder.

These super-majority vote requirements do not apply if the corporation s common stockholders receive a minimum price, as defined under Maryland law, for their shares in the form of cash or other consideration in the same form as previously paid by the interested stockholder for its shares.

The statute permits various exemptions from its provisions, including business combinations that are exempted by the board of directors before the time that the interested stockholder becomes an interested stockholder. Our board of directors has adopted a resolution that any business combination between us and any other person is exempted from the provisions of the Business Combination Act, provided that the business combination is first approved by the board of directors, including a majority of the directors who are not interested persons as defined in the 1940 Act. This resolution, however, may be altered or repealed in whole or in part at any time. If this resolution is repealed, or the board of directors does not otherwise approve a business combination, the statute may discourage others from

trying to acquire control of us and increase the difficulty of consummating any offer.

Conflict with 1940 Act

If and to the extent that any provision of the Maryland General Corporation Law, including the Control Share Acquisition Act (if we amend our bylaws to be subject to such Act) and the Business Combination Act, or any provision of our charter or bylaws conflicts with any provision of the 1940 Act, the applicable provision of the 1940 Act will control.

79

DESCRIPTION OF OUR PREFERRED STOCK

Our charter authorizes our board of directors to classify and reclassify any unissued shares of stock into other classes or series of stock, including preferred stock. Prior to issuance of shares of each class or series, the board of directors is required by Maryland law and by our charter to set the terms, preferences, conversion or other rights, voting powers, restrictions, limitations as to dividends or other distributions, qualifications and terms or conditions of redemption for each class or series. Thus, the board of directors could authorize the issuance of shares of preferred stock with terms and conditions which could have the effect of delaying, deferring or preventing a transaction or a change in control that might involve a premium price for holders of our common stock or otherwise be in their best interest. You should note, however, that any issuance of preferred stock must comply with the requirements of the 1940 Act.

The 1940 Act generally requires that (1) immediately after issuance and before any distribution is made with respect to our common stock and before any purchase of common stock is made, such preferred stock together with all other senior securities must not exceed an amount equal to 50% of our total assets less liabilities not represented by indebtedness, and (2) the holders of shares of preferred stock, if any are issued, must be entitled as a class to elect two directors at all times and to elect a majority of the directors if distributions on such preferred stock are in arrears by two years or more. Certain matters under the 1940 Act require the separate vote of the holders of any issued and outstanding preferred stock. For example, holders of preferred stock would vote separately from the holders of common stock on a proposal to cease operations as a BDC. We believe that the availability for issuance of preferred stock will provide us with increased flexibility in structuring future financings and acquisitions.

For any series of preferred stock that we may issue, our board of directors will determine and the prospectus supplement relating to such series will describe:

the designation and number of shares of such series;
the rate and time at which, and the preferences and conditions under which, any dividends will be paid on shares of such series, as well as whether such dividends are cumulative or non-cumulative and participating or non-participating;
any provisions relating to convertibility or exchangeability of the shares of such series;
the rights and preferences, if any, of holders of shares of such series upon our liquidation, dissolution or winding up of our affairs;
the voting powers, if any, of the holders of shares of such series;
any provisions relating to the redemption of the shares of such series;
any limitations on our ability to pay dividends or make distributions on, or acquire or redeem, other securities while shares of such series are outstanding
any conditions or restrictions on our ability to issue additional shares of such series or other securities;
if applicable, a discussion of certain U.S. federal income tax considerations; and

any other relative power, preferences and participating, optional or special rights of shares of such series, and the qualifications, limitations or restrictions thereof.

All shares of preferred stock that we may issue will be identical and of equal rank except as to the particular terms thereof that may be fixed by our board of directors, and all shares of each series of preferred stock will be identical and of equal rank except as to the dates from which cumulative dividends, if any, thereon will be cumulative. If we issue shares of preferred stock, holders of such preferred stock will be entitled to receive cash dividends at an annual rate that will be fixed or will vary for the successive dividend periods for each series. In general, the dividend periods for fixed rate preferred stock can range from quarterly to weekly and are subject to extension. We expect the dividend rate to be variable and determined for each dividend period.

80

DESCRIPTION OF OUR WARRANTS

The following is a general description of the terms of the warrants we may issue from time to time. Particular terms of any warrants we offer will be described in the prospectus supplement relating to such warrants.

We may issue warrants to purchase shares of our common stock, preferred stock or debt securities. Such warrants may be issued independently or together with shares of common or preferred stock or a specified principal amount of debt securities and may be attached or separate from such securities. We will issue each series of warrants under a separate warrant agreement to be entered into between us and a warrant agent. The warrant agent will act solely as our agent and will not assume any obligation or relationship of agency for or with holders or beneficial owners of warrants.

A prospectus supplement will describe the particular terms of any series of warrants we may issue, including the following: the title of such warrants; the aggregate number of such warrants; the price or prices at which such warrants will be issued; the currency or currencies, including composite currencies, in which the price of such warrants may be payable; if applicable, the designation and terms of the securities with which the warrants are issued and the number of warrants issued with each such security or each principal amount of such security; in the case of warrants to purchase debt securities, the principal amount of debt securities purchasable upon exercise of one warrant and the price at which and the currency or currencies, including composite currencies, in which this principal amount of debt securities may be purchased upon such exercise; in the case of warrants to purchase common stock or preferred stock, the number of shares of common stock or preferred stock, as the case may be, purchasable upon exercise of one warrant and the price at which and the currency or currencies, including composite currencies, in which these shares may be purchased upon such exercise; the date on which the right to exercise such warrants will commence and the date on which such right will expire; whether such warrants will be issued in registered form or bearer form; if applicable, the minimum or maximum amount of such warrants which may be exercised at any one time; if applicable, the date on and after which such warrants and the related securities will be separately transferable;

Table of Contents 140

information with respect to book-entry procedures, if any;

the terms of the securities issuable upon exercise of the warrants;

if applicable, a discussion of certain U.S. federal income tax considerations; and

any other terms of such warrants, including terms, procedures and limitations relating to the exchange and exercise of such warrants.

We and the warrant agent may amend or supplement the warrant agreement for a series of warrants without the consent of the holders of the warrants issued thereunder to effect changes that are not inconsistent with the provisions of the warrants and that do not materially and adversely affect the interests of the holders of the warrants.

Prior to exercising their warrants, holders of warrants will not have any of the rights of holders of the securities purchasable upon such exercise, including, in the case of warrants to purchase debt securities, the right to receive principal, premium, if any, or interest payments, on the debt securities purchasable upon exercise or to enforce covenants in the applicable indenture or, in the case of warrants to purchase common stock or preferred stock, the right to receive dividends, if any, or payments upon our liquidation, dissolution or winding up or to exercise any voting rights.

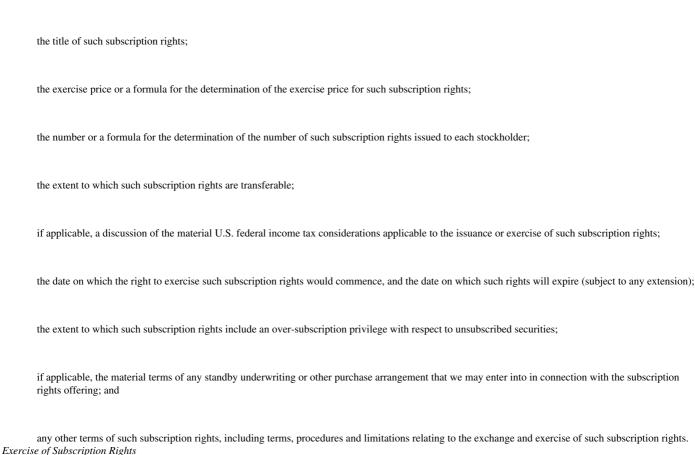
Under the 1940 Act, we may generally only offer warrants provided that (1) the warrants expire by their terms within ten years, (2) the exercise price is not less than the market value of our common stock at the date of issuance, (3) if no such market value exists for our common stock, the exercise price is not less than the then current net asset value per share of our common stock (unless the requirements of Section 63 of the 1940 Act are met), (4) our stockholders authorize the proposal to issue such warrants, and our board of directors approves such issuance on the basis that the issuance is in the best interests of us and our stockholders and (5) if the warrants are accompanied by other securities, the warrants are not separately transferable unless no class of such warrants and the securities accompanying them has been publicly distributed. The 1940 Act also provides that the amount of our voting securities that would result from the exercise of all outstanding warrants at the time of issuance may not exceed 25% of our outstanding voting securities.

81

DESCRIPTION OF OUR SUBSCRIPTION RIGHTS

We may issue subscription rights to purchase common stock. Subscription rights may be issued independently or together with any other offered security and may or may not be transferable by the person purchasing or receiving the subscription rights. In connection with any subscription rights offering to our stockholders, we may enter into a standby underwriting or other arrangement with one or more underwriters or other persons pursuant to which such underwriters or other persons would purchase any offered securities remaining unsubscribed for after such subscription rights offering. We will not offer transferable subscription rights to our stockholders at a price equivalent to less than the then current net asset value per share of common stock, excluding underwriting commissions, unless we first file a post-effective amendment that is declared effective by the SEC with respect to such issuance and the common stock to be purchased in connection with the rights represents no more than one-third of our outstanding common stock at the time such rights are issued. In connection with a subscription rights offering to our stockholders, we would distribute certificates evidencing the subscription rights and a prospectus supplement to our stockholders on the record date that we set for receiving subscription rights in such subscription rights offering.

The applicable prospectus supplement would describe the following terms of subscription rights in respect of which this prospectus is being delivered:



Each subscription right would entitle the holder of the subscription right to purchase for cash such amount of shares of common stock or other securities at such

exercise price as will in each case be set forth in, or be determinable as set forth in, the prospectus supplement relating to the subscription rights offered thereby or another report filed with the SEC. Subscription rights may be exercised at any time up to the close of business on the expiration date for such subscription rights set forth in the applicable prospectus supplement. After the close of business on the expiration date, all unexercised subscription rights would become void.

Subscription rights may be exercised as set forth in the prospectus supplement relating to the subscription rights offered thereby. Upon receipt of payment and the subscription rights certificate properly completed and duly executed at the corporate trust office of the subscription rights agent or any other office indicated in the prospectus supplement, we will forward, as soon as practicable, the shares of common stock or other securities purchasable upon such exercise. We may determine to offer any unsubscribed offered securities directly to stockholders, persons other than stockholders, to or through agents, underwriters or dealers or through a combination of such methods, including pursuant to standby underwriting or other arrangements, as set forth in the applicable prospectus supplement.

82

DESCRIPTION OF OUR DEBT SECURITIES

We may issue debt securities in one or more series. The specific terms of each series of debt securities will be described in the particular prospectus supplement relating to that series. The prospectus supplement may or may not modify the general terms found in this prospectus and will be filed with the SEC. For a complete description of the terms of a particular series of debt securities, you should read both this prospectus and the prospectus supplement relating to that particular series.

As required by federal law for all bonds and notes of companies that are publicly offered, the debt securities are governed by a document called an indenture. An indenture is a contract between us and a financial institution acting as trustee on your behalf, and is subject to and governed by the Trust Indenture Act of 1939, as amended. The trustee has two main roles. First, the trustee can enforce your rights against us if we default. There are some limitations on the extent to which the trustee acts on your behalf, described in the third paragraph under Description of our Debt Securities Events of Default. Second, the trustee performs certain administrative duties for us, such as sending interest and principal payments to holders.

Because this section is a summary, it does not describe every aspect of the debt securities and the indenture. We urge you to read the indenture because it, and not this description, defines your rights as a holder of debt securities. For example, in this section, we use capitalized words to signify terms that are specifically defined in the indenture. Some of the definitions are repeated in this prospectus, but for the rest, you will need to read the indenture. We have filed the form of the indenture with the SEC.

The prospectus supplement, which will accompany this prospectus, will describe the particular series of debt securities being offered by including:

the designation or title of the series of debt securities;
the total principal amount of the series of debt securities and whether or not the offering may be reopened for additional securities of that series and on what terms;
the percentage of the principal amount at which the series of debt securities will be offered;
the date or dates on which principal will be payable;
the rate or rates (which may be either fixed or variable) and/or the method of determining such rate or rates of interest, if any;
the date or dates from which any interest will accrue, or the method of determining such date or dates, and the date or dates on which any interest will be payable;
the terms for redemption, extension or early repayment, if any;
the currencies in which the series of debt securities are issued and navable.

formula or other method (which could be based on one or more currencies, commodities, equity indices or other indices) and how these amounts will be determined;

whether the amount of payments of principal, premium or interest, if any, on a series of debt securities will be determined with reference to an index,

the place or places, if any, other than or in addition to The City of New York, of payment, transfer, conversion and/or exchange of the debt securities;

the	e denominations in which the offered debt securities will be issued;
the	e provision for any sinking fund;
any	y restrictive covenants;
any	y Events of Default;
who	nether the series of debt securities are issuable in certificated form;
any	y provisions for defeasance or covenant defeasance;
any	y special federal income tax implications, including, if applicable, federal income tax considerations relating to original issue discount;
	nether and under what circumstances we will pay additional amounts in respect of any tax, assessment or governmental charge and, if so, whether we ll have the option to redeem the debt securities rather than pay the additional amounts (and the terms of this option);
any	y provisions for convertibility or exchangeability of the debt securities into or for any other securities;
whe	nether the debt securities are subject to subordination and the terms of such subordination;
the	e listing, if any, on a securities exchange; and
The debt se that we are	y other terms. ecurities may be secured or unsecured obligations. Under the provisions of the 1940 Act, we are permitted, as a BDC, to issue debt only in amounts such in compliance with our asset coverage, as defined in the 1940 Act, after each issuance of debt. Unless the prospectus supplement states otherwise, and premium, if any) and interest, if any, will be paid by us in immediately available funds.

General

The indenture provides that any debt securities proposed to be sold under this prospectus and the attached prospectus supplement (offered debt securities) and any debt securities issuable upon the exercise of warrants or upon conversion or exchange of other offered securities (underlying debt securities) may be issued under the indenture in one or more series.

83

For purposes of this prospectus, any reference to the payment of principal of, or premium or interest, if any, on, debt securities will include additional amounts if required by the terms of the debt securities.

The indenture limits the amount of debt securities that may be issued thereunder from time to time. Debt securities issued under the indenture, when a single trustee is acting for all debt securities issued under the indenture, are called the indenture securities. The indenture also provides that there may be more than one trustee thereunder, each with respect to one or more different series of indenture securities. See Description of our Debt Securities Resignation of Trustee below. At a time when two or more trustees are acting under the indenture, each with respect to only certain series, the term indenture securities means the one or more series of debt securities with respect to which each respective trustee is acting. In the event that there is more than one trustee under the indenture, the powers and trust obligations of each trustee described in this prospectus will extend only to the one or more series of indenture securities for which it is trustee. If two or more trustees are acting under the indenture, then the indenture securities for which each trustee is acting would be treated as if issued under separate indentures.

The indenture does not contain any provisions that give you protection in the event we issue a large amount of debt or we are acquired by another entity.

We refer you to the prospectus supplement for information with respect to any deletions from, modifications of or additions to the Events of Default or our covenants that are described below, including any addition of a covenant or other provision providing event risk or similar protection.

We have the ability to issue indenture securities with terms different from those of indenture securities previously issued and, without the consent of the holders thereof, to reopen a previous issue of a series of indenture securities and issue additional indenture securities of that series unless the reopening was restricted when that series was created.

If any debt securities are convertible into shares of our common stock, the exercise price for such conversion will not be less than the net asset value per share at the time of issuance of such debt securities (unless the majority of our board of directors determines that a lower exercise price is in the best interests of us and our stockholders, a majority of our stockholders (including stockholders who are not affiliated persons of us) have approved an issuance of common stock below the then current net asset value per share in the 12 months preceding the issuance and the exercise price closely approximates the market value of our common stock at the time the debt securities are issued).

Conversion and Exchange

If any debt securities are convertible into or exchangeable for other securities, the prospectus supplement will explain the terms and conditions of the conversion or exchange, including the conversion price or exchange ratio (or the calculation method), the conversion or exchange period (or how the period will be determined), if conversion or exchange will be mandatory or at the option of the holder or us, provisions for adjusting the conversion price or the exchange ratio and provisions affecting conversion or exchange in the event of the redemption of the underlying debt securities. These terms may also include provisions under which the number or amount of other securities to be received by the holders of the debt securities upon conversion or exchange would be calculated according to the market price of the other securities as of a time stated in the prospectus supplement.

Issuance of Securities in Registered Form

We may issue the debt securities in registered form, in which case we may issue them either in book-entry form only or in certificated form. Debt securities issued in book-entry form will be represented by global securities. We expect that we will issue debt securities in book-entry only form represented by global securities.

We also will have the option of issuing debt securities in non-registered form as bearer securities if we issue the securities outside the United States to non-U.S. persons. In that case, the prospectus supplement will set forth the mechanics for holding the bearer securities, including the procedures for receiving payments, for exchanging the bearer securities, including the procedures for receiving payments, for exchanging the bearer securities for registered securities of the same series, and for receiving notices. The prospectus supplement will also describe the requirements with respect to our maintenance of offices or agencies outside the United States and the applicable U.S. federal tax law requirements.

Book-Entry Holders

We will issue registered debt securities in book-entry form only, unless we specify otherwise in the applicable prospectus supplement. This means debt securities will be represented by one or more global securities registered in the name of a depositary that will hold them on behalf of financial institutions that participate in the depositary s book-entry system. These participating institutions, in turn, hold beneficial interests in the debt securities held by the depositary or its nominee. These institutions may hold these interests on behalf of themselves or customers.

Under the indenture, only the person in whose name a debt security is registered is recognized as the holder of that debt security. Consequently, for debt securities issued in book-entry form, we will recognize only the depositary as the holder of the debt securities and we will make all payments on the debt securities to the depositary. The depositary will then pass along the payments it receives to its participants, which in turn will pass the payments along to their customers who are the beneficial owners. The depositary and its participants do so under agreements they have made with one another or with their customers; they are not obligated to do so under the terms of the debt securities.

As a result, investors will not own debt securities directly. Instead, they will own beneficial interests in a global security, through a bank, broker or other financial institution that participates in the depositary s book-entry system or holds an interest through a participant. As long as the debt securities are represented by one or more global securities, investors will be indirect holders, and not holders, of the debt securities.

84

Street Name Holders

In the future, we may issue debt securities in certificated form or terminate a global security. In these cases, investors may choose to hold their debt securities in their own names or in street name. Debt securities held in street name are registered in the name of a bank, broker or other financial institution chosen by the investor, and the investor holds a beneficial interest in those debt securities through the account he or she maintains at that institution.

For debt securities held in street name, we will recognize only the intermediary banks, brokers and other financial institutions in whose names the debt securities are registered as the holders of those debt securities, and we will make all payments on those debt securities to them. These institutions will pass along the payments they receive to their customers who are the beneficial owners, but only because they agree to do so in their customer agreements or because they are legally required to do so. Investors who hold debt securities in street name will be indirect holders, and not holders, of the debt securities.

Legal Holders

Our obligations, as well as the obligations of the applicable trustee and those of any third parties employed by us or the applicable trustee, run only to the legal holders of the debt securities. We do not have obligations to investors who hold beneficial interests in global securities, in street name or by any other indirect means. This will be the case whether an investor chooses to be an indirect holder of a debt security or has no choice because we are issuing the debt securities only in book-entry form.

For example, once we make a payment or give a notice to the holder, we have no further responsibility for the payment or notice even if that holder is required, under agreements with depositary participants or customers or by law, to pass it along to the indirect holders but does not do so. Similarly, if we want to obtain the approval of the holders for any purpose (for example, to amend an indenture or to relieve us of the consequences of a default or of our obligation to comply with a particular provision of an indenture), we would seek the approval only from the holders, and not the indirect holders, of the debt securities. Whether and how the holders contact the indirect holders is up to the holders.

When we refer to you, we mean those who invest in the debt securities being offered by this prospectus, whether they are the holders or only indirect holders of those debt securities. When we refer to your debt securities, we mean the debt securities in which you hold a direct or indirect interest.

Special Considerations for Indirect Holders

If you hold debt securities through a bank, broker or other financial institution, either in book-entry form or in street name, we urge you to check with that institution to find out:

how it handles securities payments and notices;

whether it imposes fees or charges;

how it would handle a request for the holders consent, if ever required;

whether and how you can instruct it to send you debt securities registered in your own name so you can be a holder, if that is permitted in the future for a particular series of debt securities;

how it would exercise rights under the debt securities if there were a default or other event triggering the need for holders to act to protect their interests; and

if the debt securities are in book-entry form, how the depositary s rules and procedures will affect these matters.

Global Securities

As noted above, we expect that we will issue debt securities as registered securities in book-entry form only. A global security represents one or any other number of individual debt securities. Generally, all debt securities represented by the same global securities will have the same terms.

Each debt security issued in book-entry form will be represented by a global security that we deposit with and register in the name of a financial institution or its nominee that we select. The financial institution that we select for this purpose is called the depositary. Unless we specify otherwise in the applicable prospectus supplement, The Depository Trust Company, New York, New York, known as DTC, will be the depositary for all debt securities issued in book-entry form.

A global security may not be transferred to or registered in the name of anyone other than the depositary or its nominee, unless special termination situations arise. We describe those situations below under Description of our Debt Securities Global Securities Special Situations when a Global Security Will Be Terminated. As a result of these arrangements, the depositary, or its nominee, will be the sole registered owner and holder of all debt securities represented by a global security, and investors will be permitted to own only beneficial interests in a global security. Beneficial interests must be held by means of an account with a broker, bank or other financial institution that in turn has an account with the depositary or with another institution that has an account with the depositary. Thus, an investor whose security is represented by a global security will not be a holder of the debt security, but only an indirect holder of a beneficial interest in the global security.

85

Special Considerations for Global Securities

As an indirect holder, an investor s rights relating to a global security will be governed by the account rules of the investor s financial institution and of the depositary, as well as general laws relating to securities transfers. The depositary that holds the global security will be considered the holder of the debt securities represented by the global security.

If debt securities are issued only in the form of a global security, an investor should be aware of the following:

an investor cannot cause the debt securities to be registered in his or her name and cannot obtain certificates for his or her interest in the debt securities, except in the special situations we describe below;

an investor will be an indirect holder and must look to his or her own bank or broker for payments on the debt securities and protection of his or her legal rights relating to the debt securities, as we describe under Description of our Debt Securities Issuance of Securities in Registered Form above;

an investor may not be able to sell interests in the debt securities to some insurance companies and other institutions that are required by law to own their securities in non-book-entry form;

an investor may not be able to pledge his or her interest in a global security in circumstances where certificates representing the debt securities must be delivered to the lender or other beneficiary of the pledge in order for the pledge to be effective;

the depositary s policies, which may change from time to time, will govern payments, transfers, exchanges and other matters relating to an investor s interest in a global security. We and the trustee have no responsibility for any aspect of the depositary s actions or for its records of ownership interests in a global security. We and the trustee also do not supervise the depositary in any way;

if we redeem less than all the debt securities of a particular series being redeemed, DTC s practice is to determine by lot the amount to be redeemed from each of its participants holding that series;

an investor is required to give notice of exercise of any option to elect repayment of its debt securities, through its participant, to the applicable trustee and to deliver the related debt securities by causing its participant to transfer its interest in those debt securities, on DTC s records, to the applicable trustee;

DTC requires that those who purchase and sell interests in a global security deposited in its book-entry system use immediately available funds. Your broker or bank may also require you to use immediately available funds when purchasing or selling interests in a global security; and

financial institutions that participate in the depositary s book-entry system, and through which an investor holds its interest in a global security, may also have their own policies affecting payments, notices and other matters relating to the debt securities. There may be more than one financial intermediary in the chain of ownership for an investor. We do not monitor and are not responsible for the actions of any of those intermediaries.

Special Situations when a Global Security Will Be Terminated

In a few special situations described below, a global security will be terminated and interests in it will be exchanged for certificates in non-book-entry form (certificated securities). After that exchange, the choice of whether to hold the certificated debt securities directly or in street name will be up to the investor. Investors must consult their own banks or brokers to find out how to have their interests in a global security transferred on termination to their own names, so that they will be holders. We have described the rights of holders and street name investors under Description of our Debt Securities Issuance of Securities in Registered Form above.

The special situations for termination of a global security are as follows:

if the depositary notifies us that it is unwilling, unable or no longer qualified to continue as depositary for that global security, and we are unable to appoint another institution to act as depositary;

if we notify the trustee that we wish to terminate that global security; or

if an event of default has occurred with regard to the debt securities represented by that global security and has not been cured or waived; we discuss defaults later under Description of our Debt Securities Events of Default.

The prospectus supplement may list situations for terminating a global security that would apply only to the particular series of debt securities covered by the prospectus supplement. If a global security is terminated, only the depositary, and not we or the applicable trustee, is responsible for deciding the names of the institutions in whose names the debt securities represented by the global security will be registered and, therefore, who will be the holders of those debt securities.

Payment and Paying Agents

We will pay interest to the person listed in the applicable trustee s records as the owner of the debt security at the close of business on a particular day in advance of each due date for interest, even if that person no longer owns the debt security on the interest due date. That day, often about two weeks in advance of the interest due date, is called the record date. Because we will pay all the interest for an interest period to the holders on the record date, holders buying and selling debt securities must work out between themselves the appropriate purchase price. The most common manner is to adjust the sales price of the debt securities to prorate interest fairly between buyer and seller based on their respective ownership periods within the particular interest period. This prorated interest amount is called accrued interest

86

Payments on Global Securities

We will make payments on a global security in accordance with the applicable policies of the depositary as in effect from time to time. Under those policies, we will make payments directly to the depositary, or its nominee, and not to any indirect holders who own beneficial interests in the global security. An indirect holder s right to those payments will be governed by the rules and practices of the depositary and its participants, as described under Description of our Debt Securities Global Securities.

Payments on Certificated Securities

We will make payments on a certificated debt security as follows. We will pay interest that is due on an interest payment date by check mailed on the interest payment date to the holder at his or her address shown on the trustee s records as of the close of business on the regular record date. We will make all payments of principal and premium, if any, by check at the office of the applicable trustee in New York, New York and/or at other offices that may be specified in the prospectus supplement or in a notice to holders against surrender of the debt security.

Alternatively, if the holder asks us to do so, we will pay any amount that becomes due on the debt security by wire transfer of immediately available funds to an account at a bank in the City of New York, on the due date. To request payment by wire, the holder must give the applicable trustee or other paying agent appropriate transfer instructions at least 15 business days before the requested wire payment is due. In the case of any interest payment due on an interest payment date, the instructions must be given by the person who is the holder on the relevant regular record date. Any wire instructions, once properly given, will remain in effect unless and until new instructions are given in the manner described above.

Payment When Offices Are Closed

If any payment is due on a debt security on a day that is not a business day, we will make the payment on the next day that is a business day. Payments made on the next business day in this situation will be treated under the indenture as if they were made on the original due date, except as otherwise indicated in the attached prospectus supplement. Such payment will not result in a default under any debt security or the indenture, and no interest will accrue on the payment amount from the original due date to the next day that is a business day.

Book-entry and other indirect holders should consult their banks or brokers for information on how they will receive payments on their debt securities.

Events of Default

You will have rights if an Event of Default occurs in respect of the debt securities of your series and is not cured, as described later in this subsection.

The term Event of Default in respect of the debt securities of your series means any of the following:

we do not pay the principal of, or any premium on, a debt security of the series on its due date;

we do not pay interest on a debt security of the series within 30 days of its due date;

we do not deposit any sinking fund payment in respect of debt securities of the series on its due date;

we remain in breach of a covenant in respect of debt securities of the series for 60 days after we receive a written notice of default stating we are in breach. The notice must be sent by either the trustee or holders of at least 25% of the principal amount of debt securities of the series;

we file for bankruptcy or certain other events of bankruptcy, insolvency or reorganization occur; and

any other Event of Default in respect of debt securities of the series described in the prospectus supplement occurs.

An Event of Default for a particular series of debt securities does not necessarily constitute an Event of Default for any other series of debt securities issued under the same or any other indenture. The trustee may withhold notice to the holders of debt securities of any default, except in the payment of principal, premium or interest, if it considers the withholding of notice to be in the best interests of the holders.

Remedies if an Event of Default Occurs

If an Event of Default has occurred and has not been cured or waived, the trustee or the holders of not less than 25% in principal amount of the debt securities of the affected series may declare the entire principal amount of all the debt securities of that series to be due and immediately payable. This is called a declaration of acceleration of maturity. A declaration of acceleration of maturity may be canceled by the holders of a majority in principal amount of the debt securities of the affected series if the default is cured or waived and certain other conditions are satisfied.

87

Except in cases of default, where the trustee has certain special duties, the trustee is not required to take any action under the indenture at the request of any holders unless the holders offer the trustee reasonable protection from expenses and liability (called an indemnity). If reasonable indemnity is provided, the holders of a majority in principal amount of the outstanding debt securities of the relevant series may direct the time, method and place of conducting any lawsuit or other formal legal action seeking any remedy available to the trustee. The trustee may refuse to follow those directions in certain circumstances. No delay or omission in exercising any right or remedy will be treated as a waiver of that right, remedy or Event of Default.

Before you are allowed to bypass your trustee and bring your own lawsuit or other formal legal action or take other steps to enforce your rights or protect your interests relating to the debt securities, the following must occur:

you must give the trustee written notice that an Event of Default has occurred and remains uncured;

the holders of at least 25% in principal amount of all outstanding debt securities of the relevant series must make a written request that the trustee take action because of the default and must offer reasonable indemnity to the trustee against the cost and other liabilities of taking that action;

the trustee must not have taken action for 60 days after receipt of the above notice and offer of indemnity; and

the holders of a majority in principal amount of the debt securities must not have given the trustee a direction inconsistent with the above notice during that 60-day period.

However, you are entitled at any time to bring a lawsuit for the payment of money due on your debt securities on or after the due date.

Book-entry and other indirect holders should consult their banks or brokers for information on how to give notice or direction to or make a request of the trustee and how to declare or cancel an acceleration of maturity.

Each year, we will furnish to each trustee a written statement of certain of our officers certifying that to their knowledge we are in compliance with the indenture and the debt securities, or else specifying any default.

Waiver of Default

The holders of a majority in principal amount of the relevant series of debt securities may waive a default for all the relevant series of debt securities. If this happens, the default will be treated as if it had not occurred. No one can waive a payment default on a holder s debt security, however, without the holder s approval.

Merger or Consolidation

Under the terms of the indenture, we are generally permitted to consolidate or merge with another entity. We are also permitted to sell all or substantially all of our assets to another entity. However, we may not take any of these actions unless all the following conditions are met:

where we merge out of existence or sell our assets, the resulting entity must agree to be legally responsible for our obligations under the debt securities;

alternatively, we must be the surviving company;

immediately after the transaction no event of default will exist;

we must deliver certain certificates and documents to the trustee; and

we must satisfy any other requirements specified in the prospectus supplement relating to a particular series of debt securities.

88

Modification or Waiver

There are three types of changes we can make to the indenture and the debt securities issued thereunder.

Changes Requiring Your Approval

First, there are changes that we cannot make to your debt securities without your specific approval. The following is a list of those types of changes:

change the stated maturity of the principal of or interest on a debt security;

reduce any amounts due on a debt security;

reduce the amount of principal payable upon acceleration of the maturity of a security following a default;

adversely affect any right of repayment at the holder s option;

change the place or currency of payment on a debt security (except as otherwise described in the prospectus or prospectus supplement);

impair your right to sue for payment;

adversely affect any right to convert or exchange a debt security in accordance with its terms;

reduce the percentage of holders of debt securities whose consent is needed to modify or amend the indenture;

reduce the percentage of holders of debt securities whose consent is needed to waive compliance with certain provisions of the indenture or to waive certain defaults;

modify any other aspect of the provisions of the indenture dealing with supplemental indentures, modification and waiver of past defaults, changes to the quorum or voting requirements or the waiver of certain covenants; and

change any obligation we have to pay additional amounts.

Changes Not Requiring Approval

The second type of change does not require any vote by the holders of the debt securities. This type is limited to clarifications and certain other changes that would not adversely affect holders of the outstanding debt securities in any material respect. We also do not need any approval to make any change that affects only debt securities to be issued under the indenture after the change takes effect.

Changes Requiring Majority Approval

Any other change to the indenture and the debt securities would require the following approval:

if the change affects only one series of debt securities, it must be approved by the holders of a majority in principal amount of that series; and

if the change affects more than one series of debt securities issued under the same indenture, it must be approved by the holders of a majority in principal amount of all of the series affected by the change, with all affected series voting together as one class for this purpose.

In each case, the required approval must be given by written consent.

The holders of a majority in principal amount of all of the series of debt securities issued under an indenture, voting together as one class for this purpose, may waive our compliance with some of our covenants in that indenture. However, we cannot obtain a waiver of a payment default or of any of the matters covered by the bullet points included above under Description of our Debt Securities Modification or Waiver Changes Requiring Your Approval.

89

Further Details Concerning Voting

When taking a vote, we will use the following rules to decide how much principal to attribute to a debt security:

for original issue discount securities, we will use the principal amount that would be due and payable on the voting date if the maturity of these debt securities were accelerated to that date because of a default;

for debt securities whose principal amount is not known (for example, because it is based on an index), we will use a special rule for that debt security described in the prospectus supplement; and

for debt securities denominated in one or more foreign currencies, we will use the U.S. dollar equivalent.

Debt securities will not be considered outstanding, and therefore not eligible to vote, if we have deposited or set aside in trust money for their payment or redemption. Debt securities will also not be eligible to vote if they have been fully defeased as described later under Description of our Debt Securities Defeasance. We will generally be entitled to set any day as a record date for the purpose of determining the holders of outstanding indenture securities that are entitled to vote or take other action under the indenture. If we set a record date for a vote or other action to be taken by holders of one or more series, that vote or action may be taken only by persons who are holders of outstanding indenture securities of those series on the record date and must be taken within eleven months following the record date.

Book-entry and other indirect holders should consult their banks or brokers for information on how approval may be granted or denied if we seek to change the indenture or the debt securities or request a waiver.

Defeasance

The following provisions will be applicable to each series of debt securities unless we state in the applicable prospectus supplement that the provisions of covenant defeasance and full defeasance will not be applicable to that series.

Covenant Defeasance

Under current U.S. federal tax law, we can make the deposit described below and be released from some of the restrictive covenants in the indenture under which the particular series was issued. This is called covenant defeasance. In that event, you would lose the protection of those restrictive covenants but would gain the protection of having money and government securities set aside in trust to repay your debt securities. If applicable, you also would be released from the subordination provisions described under Description of our Debt Securities Indenture Provisions Subordination below. In order to achieve covenant defeasance, we must do the following:

if the debt securities of the particular series are denominated in U.S. dollars, we must deposit in trust for the benefit of all holders of such debt securities a combination of money and U.S. government or U.S. government agency notes or bonds that will generate enough cash to make interest, principal and any other payments on the debt securities on their various due dates; and

we may be required to deliver to the trustee a legal opinion of our counsel confirming that, under current U.S. federal income tax law, we may make the above deposit without causing you to be taxed on the debt securities any differently than if we did not make the deposit and just repaid the debt securities ourselves at maturity.

We must deliver to the trustee a legal opinion of our counsel stating that the above deposit does not require registration by us under the 1940 Act, as amended, and a legal opinion and officers certificate stating that all conditions precedent to covenant defeasance have been complied with.

If we accomplish covenant defeasance, you can still look to us for repayment of the debt securities if there were a shortfall in the trust deposit or the trustee is prevented from making payment. In fact, if one of the remaining Events of Default occurred (such as our bankruptcy) and the debt securities became immediately due and payable, there might be a shortfall. Depending on the event causing the default, you may not be able to obtain payment of the shortfall.

Full Defeasance

If there is a change in U.S. federal tax law, as described below, we can legally release ourselves from all payment and other obligations on the debt securities of a particular series (called full defeasance) if we put in place the following other arrangements for you to be repaid:

if the debt securities of the particular series are denominated in U.S. dollars, we must deposit in trust for the benefit of all holders of such debt securities a combination of money and U.S. government or U.S. government agency notes or bonds that will generate enough cash to make interest, principal and any other payments on the debt securities on their various due dates;

we may be required to deliver to the trustee a legal opinion confirming that there has been a change in current U.S. federal tax law or an Internal Revenue Service ruling that allows us to make the above deposit without causing you to be taxed on the debt securities any differently than if we did not make the deposit and just repaid the debt securities ourselves at maturity. Under current U.S. federal tax law, the deposit and our legal release from the debt securities would be treated as though we paid you your share of the cash and notes or bonds at the time the cash and notes or bonds were deposited in trust in exchange for your debt securities and you would recognize gain or loss on the debt securities at the time of the deposit; and

we must deliver to the trustee a legal opinion of our counsel stating that the above deposit does not require registration by us under the 1940 Act, as amended, and a legal opinion and officers certifying compliance with all conditions precedent to defeasance have been complied with.

90

If we ever did accomplish full defeasance, as described above, you would have to rely solely on the trust deposit for repayment of the debt securities. You could not look to us for repayment in the unlikely event of any shortfall. Conversely, the trust deposit would most likely be protected from claims of our lenders and other creditors if we ever became bankrupt or insolvent. If applicable, you would also be released from the subordination provisions described later under Description of our Debt Securities Indenture Provisions Subordination for more information.

Form, Exchange and Transfer of Certificated Registered Securities

If registered debt securities cease to be issued in book-entry form, they will be issued:

only in fully registered certificated form;

without interest coupons; and

unless we indicate otherwise in the prospectus supplement, in denominations of \$1,000 and amounts that are multiples of \$1,000. Holders may exchange their certificated securities for debt securities of smaller denominations or combined into fewer debt securities of larger denominations, as long as the total principal amount is not changed.

Holders may exchange or transfer their certificated securities at the office of their trustee. We have appointed the trustee to act as our agent for registering debt securities in the names of holders transferring debt securities. We may appoint another entity to perform these functions or perform them ourselves.

Holders will not be required to pay a service charge to transfer or exchange their certificated securities, but they may be required to pay any tax or other governmental charge associated with the transfer or exchange. The transfer or exchange will be made only if our transfer agent is satisfied with the holder s proof of legal ownership.

If we have designated additional transfer agents for your debt security, they will be named in the prospectus supplement. We may appoint additional transfer agents or cancel the appointment of any particular transfer agent. We may also approve a change in the office through which any transfer agent acts.

If any certificated securities of a particular series are redeemable and we redeem less than all the debt securities of that series, we may block the transfer or exchange of those debt securities during the period beginning 15 days before the day we mail the notice of redemption and ending on the day of that mailing, in order to freeze the list of holders to prepare the mailing. We may also refuse to register transfers or exchanges of any certificated securities selected for redemption, except that we will continue to permit transfers and exchanges of the unredeemed portion of any debt security that will be partially redeemed.

If a registered debt security is issued in book-entry form, only the depositary will be entitled to transfer and exchange the debt security as described in this subsection, since it will be the sole holder of the debt security.

Resignation of Trustee

Each trustee may resign or be removed with respect to one or more series of indenture securities provided that a successor trustee is appointed to act with respect to these series. In the event that two or more persons are acting as trustee with respect to different series of indenture securities under the indenture, each of the trustees will be a trustee of a trust separate and apart from the trust administered by any other trustee.

Indenture Provisions Subordination

Upon any distribution of our assets upon our dissolution, winding up, liquidation or reorganization, the payment of the principal of (and premium, if any) and interest, if any, on any indenture securities denominated as subordinated debt securities is to be subordinated to the extent provided in the indenture in right of payment to the prior payment in full of all Senior Indebtedness, but our obligation to you to make payment of the principal of (and premium, if any) and interest, if any, on such subordinated debt securities will not otherwise be affected. In addition, no payment on account of principal (or premium, if any), sinking fund or interest, if any, may be made on such subordinated debt securities at any time unless full payment of all amounts due in respect of the principal (and premium, if any), sinking fund and interest on Senior Indebtedness has been made or duly provided for in money or money s worth.

In the event that, notwithstanding the foregoing, any payment by us is received by the trustee in respect of subordinated debt securities or by the holders of any of such subordinated debt securities before all Senior Indebtedness is paid in full, the payment or distribution must be paid over to the holders of the Senior Indebtedness or on their behalf for application to the payment of all the Senior Indebtedness remaining unpaid until all the Senior Indebtedness has been paid in full, after giving effect to any concurrent payment or distribution to the holders of the Senior Indebtedness. Subject to the payment in full of all Senior Indebtedness upon this distribution by us, the holders of such subordinated debt securities will be subrogated to the rights of the holders of the Senior Indebtedness

to the extent of payments made to the holders of the Senior Indebtedness out of the distributive share of such subordinated debt securities.

91

Table of Contents

By reason of this subordination, in the event of a distribution of our assets upon our insolvency, certain of our senior creditors may recover more, ratably, than holders of any subordinated debt securities. The indenture provides that these subordination provisions will not apply to money and securities held in trust under the defeasance provisions of the indenture.

Senior Indebtedness is defined in the indenture as the principal of (and premium, if any) and unpaid interest on:

our indebtedness (including indebtedness of others guaranteed by us), whenever created, incurred, assumed or guaranteed, for money borrowed (other than indenture securities issued under the indenture and denominated as subordinated debt securities), unless in the instrument creating or evidencing the same or under which the same is outstanding it is provided that this indebtedness is not senior or prior in right of payment to the subordinated debt securities; and

renewals, extensions, modifications and refinancings of any of this indebtedness.

If this prospectus is being delivered in connection with the offering of a series of indenture securities denominated as subordinated debt securities, the accompanying prospectus supplement will set forth the approximate amount of our Senior Indebtedness outstanding as of a recent date.

The Trustee under the Indenture

We intend to use American Stock Transfer & Trust Company, LLC to serve as the trustee under the indenture.

Certain Considerations Relating to Foreign Currencies

Debt securities denominated or payable in foreign currencies may entail significant risks. These risks include the possibility of significant fluctuations in the foreign currency markets, the imposition or modification of foreign exchange controls and potential illiquidity in the secondary market. These risks will vary depending upon the currency or currencies involved and will be more fully described in the applicable prospectus supplement.

92

REGULATION

We are a BDC under the 1940 Act, which has qualified and intends to continue to qualify to maintain an election to be treated as a RIC under Subchapter M of the Code. The 1940 Act contains prohibitions and restrictions relating to transactions between a BDC and their affiliates (including any investment advisers or sub-advisers), principal underwriters and affiliates of those affiliates or underwriters and requires that a majority of the directors be persons other than interested persons, as that term is defined in the 1940 Act. In addition, the 1940 Act provides that we may not change the nature of our business so as to cease to be, or to withdraw our election as, a BDC unless approved by a majority of our outstanding voting securities.

We may invest up to 100% of our assets in securities acquired directly from issuers in privately negotiated transactions. With respect to such securities, we may, for the purpose of public resale, be deemed an underwriter as that term is defined in the Securities Act. We may purchase or otherwise receive warrants to purchase the common stock of our portfolio companies in connection with acquisition financing or other investments. Similarly, in connection with an acquisition, we may acquire rights to require the issuers of acquired securities or their affiliates to repurchase them under certain circumstances. We do not intend to acquire securities issued by any investment company that exceed the limits imposed by the 1940 Act. Under these limits, we generally cannot acquire more than 3% of the voting stock of any investment company, invest more than 5% of the value of our total assets in the securities of one investment company or invest more than 10% of the value of our total assets in the securities of more than one investment company. With regard to that portion of our portfolio invested in securities issued by investment companies, it should be noted that such investments might subject our stockholders to additional expenses. We may enter into hedging transactions to manage the risks associated with interest rate fluctuations. None of these policies are fundamental and may be changed without stockholder approval.

Qualifying Assets

Under the 1940 Act, a BDC may not acquire any asset other than assets of the type listed in Section 55(a) of the 1940 Act, which are referred to as qualifying assets, unless, at the time the acquisition is made, qualifying assets represent at least 70% of the BDC s total assets. The principal categories of qualifying assets relevant to our business are the following:

- (1) Securities purchased in transactions not involving any public offering from the issuer of such securities, which issuer (subject to certain limited exceptions) is an eligible portfolio company, or from any person who is, or has been during the preceding 13 months, an affiliated person of an eligible portfolio company, or from any other person, subject to such rules as may be prescribed by the SEC. An eligible portfolio company is defined under the 1940 Act to include any issuer which:
 - (a) is organized under the laws of, and has its principal place of business in, the United States;
 - (b) is not an investment company (other than a small business investment company wholly-owned by the BDC) or a company that would be an investment company but is excluded from the definition of an investment company by Section 3(c) of the 1940 Act; and
 - (c) satisfies any of the following:
 - (i) does not have any class of securities listed on a national securities exchange;
 - (ii) has any class of securities listed on a national securities exchange subject to a maximum market capitalization of \$250.0 million; or
 - (iii) is controlled by a BDC, either alone or as part of a group acting together, and such BDC in fact exercises a controlling influence over the management or policies of such eligible portfolio company and, as a result of such control, has an affiliated person who is a director of such eligible portfolio company.
- (2) Securities of any eligible portfolio company which we control.

(3)

Securities purchased in a private transaction from a U.S. operating company or from an affiliated person of the issuer, or in transactions incidental thereto, if such issuer is in bankruptcy and subject to reorganization or if the issuer, immediately prior to the purchase of its securities was unable to meet its obligations as they came due without material assistance other than conventional lending or financing arrangements.

- (4) Securities of an eligible portfolio company purchased from any person in a private transaction if there is no ready market for such securities and we already own 60% of the outstanding equity of the eligible portfolio company.
- (5) Securities received in exchange for or distributed on or with respect to securities described in (1) through (4) above, or pursuant to the exercise of warrants or rights relating to such securities.
- (6) Cash, cash equivalents, U.S. Government securities or high-quality debt securities maturing in one year or less from the time of investment. In addition, a BDC must have been organized and have its principal place of business in the United States and must be operated for the purpose of making investments in the types of securities described in (1), (2) or (3) above.

93

Managerial Assistance to Portfolio Companies

As a BDC, we are required to make available managerial assistance to our portfolio companies that constitute a qualifying asset within the meaning of Section 55 of the 1940 Act. However, if a BDC purchases securities in conjunction with one or more other persons acting together, one of the other persons in the group may make available such managerial assistance. Making available managerial assistance means any arrangement whereby the BDC, through its directors, officers or employees, offers to provide, and, if accepted, does provide, significant guidance and counsel concerning the management, operations or business objectives and policies of a portfolio company. Our Administrator may provide such assistance on our behalf to portfolio companies that request such assistance.

Temporary Investments

Pending investments in other types of qualifying assets, as described above, may consist of cash, cash equivalents, U.S. Government securities or high-quality debt securities maturing in one year or less from the time of investment, which we refer to, collectively, as temporary investments, so that 70% of our assets are qualifying assets. We may invest in U.S. Treasury bills or in repurchase agreements, provided that such agreements are fully collateralized by cash or securities issued by the U.S. Government or its agencies. A repurchase agreement involves the purchase by an investor, such as us, of a specified security and the simultaneous agreement by the seller to repurchase it at an agreed-upon future date and at a price which is greater than the purchase price by an amount that reflects an agreed-upon interest rate. There is no percentage restriction on the proportion of our assets that may be invested in such repurchase agreements. However, if more than 25% of our total assets constitute repurchase agreements from a single counterparty, we would not meet the Diversification Tests, as defined later in this prospectus, in order to qualify as a RIC for federal income tax purposes. Thus, we do not intend to enter into repurchase agreements with a single counterparty in excess of this limit. Our Investment Adviser will monitor the creditworthiness of the counterparties with which we enter into repurchase agreement transactions.

Senior Securities

We are permitted, under specified conditions, to issue multiple classes of indebtedness and one class of stock senior to our common stock if our asset coverage, as defined in the 1940 Act, is compliant with the 1940 Act. In addition, while any senior securities remain outstanding, we must make provisions to prohibit any distribution to our stockholders or the repurchase of such securities or shares unless we meet the applicable asset coverage ratios at the time of the distribution or repurchase. We may also borrow amounts up to 5% of the value of our total assets for temporary or emergency purposes without regard to asset coverage. For a discussion of the risks associated with leverage, see Risk Factors Risks Relating to our Business and Structure Regulations governing our operation as a BDC will affect our ability to, and the way in which we, raise additional capital for more information.

Joint Code of Ethics and Code of Conduct

We and PennantPark Investment Advisers have adopted a joint code of ethics pursuant to Rule 17j-1 under the 1940 Act and a code of conduct that establish procedures for personal investments and restricts certain personal securities transactions. Personnel subject to each code may invest in securities for their personal investment accounts, including securities that may be purchased or held by us, so long as such investments are made in accordance with the codes requirements. Our joint code of ethics and code of conduct are available, free of charge, on our website at www.pennantpark.com. You may read and copy the code of ethics at the SEC s Public Reference Room in Washington, D.C. You may obtain information on the operation of the Public Reference Room by calling the SEC at (202) 551-8090. In addition, the joint code of ethics is attached as an exhibit to our annual report on Form 10-K and is available on the EDGAR Database on the SEC s Internet site at www.sec.gov. You may also obtain a copy of our joint code of ethics, after paying a duplicating fee, by electronic request at the following email address: publicinfo@sec.gov, or by writing the SEC s Public Reference Section, 100 F Street, N.E., Washington, D.C. 20549.

Proxy Voting Policies and Procedures

We have delegated our proxy voting responsibility to our Investment Adviser. The Proxy Voting Policies and Procedures of our Investment Adviser are set forth below. The guidelines are reviewed periodically by our Investment Adviser and our non-interested directors, and, accordingly, are subject to change. For purposes of these Proxy Voting Policies and Procedures described below, we, our and us refer to our Investment Adviser.

Introduction

As an Investment Adviser registered under the Advisers Act, we have a fiduciary duty to act solely in the best interests of our clients. As part of this duty, we recognize that we must vote client securities in a timely manner free of conflicts of interest and in the best interests of our clients.

These policies and procedures for voting proxies for our investment advisory clients are intended to comply with Section 206 of, and Rule 206(4)-6 under, the Advisers Act.

94

Proxy Policies

We vote proxies relating to our portfolio securities in what we perceive to be the best interest of our clients—stockholders. We review on a case-by-case basis each proposal submitted to a stockholder vote to determine its impact on the portfolio securities held by our clients. Although we will generally vote against proposals that may have a negative impact on our clients—portfolio securities, we may vote for such a proposal if there exists compelling long-term reasons to do so.

Our proxy voting decisions are made by the senior officers who are responsible for monitoring each of clients investments. To ensure that our vote is not the product of a conflict of interest, we require that: (1) anyone involved in the decision making process disclose to our Chief Compliance Officer any potential conflict that he or she is aware of and any contact that he or she has had with any interested party regarding a proxy vote; and (2) employees involved in the decision making process or vote administration are prohibited from revealing how we intend to vote on a proposal in order to reduce any attempted influence from interested parties.

Proxy Voting Records

You may obtain information about how we voted proxies, free of charge, by calling us collect at (212) 905-1000 or by making a written request for proxy voting information to: Aviv Efrat, Chief Financial Officer and Treasurer, 590 Madison Avenue, 15th Floor, New York, New York 10022.

Privacy Protection Principles

We are committed to maintaining the privacy of our stockholders and to safeguarding their non-public personal information. The following information is provided to help you understand what personal information we collect, how we protect that information and why, in certain cases, we may share information with select other parties.

Generally, we do not receive any non-public personal information relating to our stockholders, although certain non-public personal information of our stockholders may become available to us. We do not disclose any non-public personal information about our stockholders or former stockholders to anyone, except as permitted by law or as is necessary in order to service stockholder accounts (for example, to a transfer agent or third party administrator).

We restrict access to non-public personal information about our stockholders to employees of our Investment Adviser and its affiliates with a legitimate business need for the information. We maintain physical, electronic and procedural safeguards designed to protect the non-public personal information of our stockholders.

Our privacy protection policies are available, free of charge, on our website at www.pennantpark.com. In addition, the privacy policy is available on the EDGAR Database on the SEC s Internet site at www.sec.gov, filed as an exhibit to our annual report on Form 10-K (File No. 814-00891 filed on November 17, 2011). You may also obtain copies of our privacy policy, after paying a duplicating fee, by electronic request at the following email address: publicinfo@sec.gov, or by writing the SEC s Public Reference Section, 100 F Street, N.E., Washington, D.C. 20549.

Other

We may also be prohibited under the 1940 Act from knowingly participating in certain transactions with our affiliates without the prior approval of our board of directors, including a majority of our directors who are not interested persons of us, and, in some cases, prior approval by the SEC.

We will be periodically examined by the SEC for compliance with the 1940 Act.

We are required by law to provide and maintain a bond issued by a reputable fidelity insurance company to protect us against larceny and embezzlement. Furthermore, as a BDC, we are prohibited from protecting any director or officer against any liability to PennantPark Floating Rate Capital Ltd. or our stockholders arising from willful misfeasance, bad faith, gross negligence or reckless disregard of the duties involved in the conduct of such person s office.

We and PennantPark Investment Advisers have each adopted and implemented written policies and procedures reasonably designed to prevent violation of the federal securities laws. We review these policies and procedures annually for their adequacy and the effectiveness of their implementation and we designate a chief compliance officer to be responsible for administering the policies and procedures.

Sarbanes-Oxley Act of 2002

The Sarbanes-Oxley Act imposes several regulatory requirements on publicly held companies and their insiders. Many of these requirements affect us.

For example:

pursuant to Rule 13a-14 of the Exchange Act, our Chief Executive Officer and Chief Financial Officer must certify the accuracy of the financial statements contained in our periodic reports;

pursuant to Item 307 of Regulation S-K, our periodic reports must disclose our conclusions about the effectiveness of our disclosure controls and procedures;

pursuant to Rule 13a-15 of the Exchange Act, our management must prepare an annual report regarding its assessment of our internal controls over financial reporting, firm; and

pursuant to Item 308 of Regulation S-K and Rule 13a-15 of the Exchange Act, our periodic reports must disclose whether there were significant changes in our internal controls over financial reporting or in other factors that could significantly affect these controls subsequent to the date of their evaluation, including any corrective actions with regard to significant deficiencies and material weaknesses.

The Sarbanes-Oxley Act requires us to review our current policies and procedures to determine whether we comply with the Sarbanes-Oxley Act and the regulations promulgated there-under. We continue to monitor our compliance with all regulations that are adopted under the Sarbanes-Oxley Act and continue to take actions necessary to ensure that we are in compliance with that act.

96

BROKERAGE ALLOCATIONS AND OTHER PRACTICES

Since we generally acquire and dispose of our investments in privately negotiated transactions, we infrequently use brokers in the normal course of our business. Subject to policies established by our board of directors, the Investment Adviser is primarily responsible for the execution of the publicly traded securities portion of our portfolio transactions and the allocation of brokerage commissions. The Investment Adviser does not expect to execute transactions through any particular broker or dealer, but seeks to obtain the best net results for PennantPark Floating Rate Capital Ltd., taking into account such factors as price (including the applicable brokerage commission or dealer spread), size of order, difficulty of execution, and operational facilities of the brokerage firm and the firm s risk and skill in positioning blocks of securities. While the Investment Adviser generally seeks reasonably competitive trade execution costs, we will not necessarily pay the lowest spread or commission available. Subject to applicable legal requirements, the Investment Adviser may select a broker based partly upon brokerage or research services provided to the Investment Adviser and us and any other clients. In return for such services, we may pay a higher commission than other brokers would charge if the Investment Adviser determines in good faith that such commission is reasonable in relation to the services provided.

MATERIAL U.S. FEDERAL INCOME TAX CONSIDERATIONS

The following discussion is a general summary of the material U.S. federal income tax considerations applicable to us and to an investment in our common stock. This summary does not purport to be a complete description of the income tax considerations applicable to an investment in any of our securities. For example, we have not described tax consequences that we assume to be generally known by investors or certain considerations that may be relevant to certain types of holders subject to special treatment under U.S. federal income tax laws, including stockholders subject to the alternative minimum tax, tax-exempt organizations, insurance companies, dealers in securities, pension plans and trusts, and financial institutions. This summary assumes that investors hold our common stock as capital assets (within the meaning of the Code). The discussion is based upon the Code, Treasury regulations, and administrative and judicial interpretations, each as of the date of this prospectus and all of which are subject to change, possibly retroactively, which could affect the continuing validity of this discussion. We have not sought and will not seek any ruling from the Internal Revenue Service regarding this offering. This summary does not discuss any aspects of U.S. estate or gift tax or foreign, state or local tax. It does not discuss the special treatment under U.S. federal income tax laws that could result if we invested in tax-exempt securities or certain other investment assets.

A U.S. stockholder generally is a beneficial owner of shares of our common stock that is for U.S. federal income tax purposes:

a citizen or individual resident of the United States;

a corporation, or other entity treated as a corporation for U.S. federal income tax purposes, created or organized in or under the laws of the United States or any state thereof or the District of Columbia; or

a trust or an estate, the income of which is subject to U.S. federal income taxation regardless of its source.

A Non-U.S. stockholder is a beneficial owner of shares of our common stock that is neither a U.S. stockholder nor a partnership for U.S. federal income tax purposes.

If a partnership (including an entity treated as a partnership for U.S. federal income tax purposes) holds shares of our common stock, the tax treatment of a partner in the partnership will generally depend upon the status of the partner and the activities of the partnership. A prospective stockholder that is a partner of a partnership holding shares of our common stock should consult its tax advisors with respect to the purchase, ownership and disposition of shares of our common stock.

Tax matters are very complicated and the tax consequences to an investor of an investment in our shares will depend on the facts of his, her or its particular situation. We encourage investors to consult their own tax advisors regarding the specific consequences of such an investment, including tax reporting requirements, the applicability of federal, state, local and foreign tax laws, eligibility for the benefits of any applicable tax treaty and the effect of any possible changes in the tax laws.

Taxation in Connection with Holding Securities other than our Common Stock

We intend to describe in any prospectus supplement related to the offering of preferred stock, debt securities, warrants or rights offerings to purchase our common stock, the U.S. federal income tax considerations applicable to such securities as will be sold by us pursuant to that supplement, including the taxation of any debt securities that will be sold at an original issue discount or acquired with market discount or amortizable bond premium and the tax treatment of sales, exchanges or retirements of our debt securities. In addition, we may describe in the applicable prospectus supplement the U.S. federal income tax considerations applicable to holders of our debt securities who are not U.S. persons.

Election to be Taxed as a RIC

We have elected to be taxed, and intend to qualify annually to maintain our election to be taxed, as a RIC under Subchapter M of the Code. To maintain RIC tax election we must, among other requirements, meet certain source-of-income and quarterly asset diversification requirements (as described below). We also must annually distribute dividends of at least 90% of the sum of our ordinary income and realized net short-term capital gains in excess of realized net long-term capital losses, if any, out of the assets legally available for distribution, or the Annual Distribution Requirement. Although not required for us to maintain our RIC tax status, in order to preclude the imposition of a 4% nondeductible federal excise tax imposed on RICs, we must distribute during each calendar year an amount at least equal to the sum of (1) 98% of our net ordinary income for the calendar year, (2) 98.2% of our capital gains net income for the one-year period ending on October 31 of the calendar year and (3) the sum of any net ordinary income plus capital gains net income for preceding years that were not distributed during such years, or the Excise Tax Avoidance Requirement. In addition, although we may distribute realized net capital gains (i.e., net long-term capital gains in excess of short-term capital losses), if any, at least annually, out of the assets legally available for such distributions in the manner described above, we have retained and may continue to retain such net capital gains or ordinary income to provide us with additional liquidity.

98

In order to qualify as a RIC for federal income tax purposes, we must:

maintain an election to be treated as a BDC under the 1940 Act at all times during each taxable year;

derive in each taxable year at least 90% of our gross income from dividends, interest, payments with respect to certain securities loans, gains from the sale of stock or other securities, net income from certain qualified publicly traded partnerships or other income derived with respect to our business of investing in such stock or securities, or the 90% Income Test; and

diversify our holdings, or the Diversification Tests, so that at the end of each quarter of the taxable year:

- 1) at least 50% of the value of our assets consists of cash, cash equivalents, U.S. Government securities, securities of other RICs, and other securities if such other securities of any one issuer neither represents more than 5% of the value of our assets nor more than 10% of the outstanding voting securities of the issuer; and
- 2) no more than 25% of the value of our assets is invested in the securities, other than U.S. Government securities or securities of other RICs, of one issuer or of two or more issuers that are controlled, as determined under applicable tax rules, by us and that are engaged in the same or similar or related trades or businesses or in certain qualified publicly traded partnerships.

Taxation as a RIC

If we qualify as a RIC, and satisfy the Annual Distribution Requirement, then we will not be subject to federal income tax on the portion of our investment company taxable income and net capital gain (i.e., realized net long-term capital gains in excess of realized net short-term capital losses) we distribute to stockholders. We will be subject to U.S. federal income tax at the regular corporate rates on any income or capital gain not distributed (or deemed distributed) to our stockholders.

We may be required to recognize taxable income in circumstances in which we do not receive cash. For example, if we hold debt obligations that are treated under applicable tax rules as having OID (such as debt instruments with PIK interest or, in certain cases, increasing interest rates or issued with warrants), we must include in income each year a portion of the OID that accrues over the life of the obligation, regardless of whether cash representing such income is received by us in the same taxable year. Because any OID accrued will be included in our investment company taxable income for the year of accrual, we may be required to make a distribution to our stockholders in order to satisfy the Annual Distribution Requirement, even though we will not have received any corresponding cash amount.

Gain or loss realized by us from warrants acquired by us as well as any loss attributable to the lapse of such warrants generally will be treated as capital gain or loss. Such gain or loss generally will be long-term or short-term, depending on how long we held a particular warrant.

Although we do not presently expect to do so, we are authorized to borrow funds and to sell assets in order to satisfy distribution requirements. However, under the 1940 Act, we are not permitted to make distributions to our stockholders while our debt obligations and other senior securities are outstanding unless certain asset coverage tests are met. Moreover, our ability to dispose of assets to meet our distribution requirements may be limited by (1) the illiquid nature of our portfolio and/or (2) other requirements relating to our status as a RIC, including the Diversification Tests. If we dispose of assets in order to meet the Annual Distribution Requirement or the Excise Tax Avoidance Requirement, we may make such dispositions at times that, from an investment standpoint, are not advantageous.

We may distribute our common stock as a dividend of our taxable income and a stockholder could receive a portion of the dividends declared and distributed by us in shares of our common stock with the remaining amount in cash. A stockholder will be considered to have recognized dividend income equal to the fair market value of the stock paid by us plus cash received with respect to such dividend. The total dividend declared would be taxable income to a stockholder even though he or she may only receive a relatively small portion of the dividend in cash to pay any taxes due on the dividend. We have not elected to distribute stock as a dividend but reserve the right to do so.

Failure to Qualify as a RIC

If we fail to satisfy the Annual Distribution Requirement or fail to qualify as a RIC in any taxable year, unless certain cure provisions apply, we will be subject to tax in that year on all of our taxable income, regardless of whether we make any distributions to our stockholders. In that case, all of our income will be subject to corporate-level federal income tax, reducing the amount available to be distributed to our stockholders. In contrast, assuming we qualify as a RIC, our corporate-level federal income tax should be substantially reduced or eliminated. See Election to be Taxed as a RIC above for more information.

If we are unable to maintain our status as a RIC, we would be subject to tax on all of our taxable income at regular corporate rates. We would not be able to deduct distributions to stockholders, nor would distributions be required to be made. Distributions would generally be taxable to our stockholders as ordinary distribution income eligible for the preferential maximum rate to the extent of our current and accumulated earnings and profits. Subject to certain limitations under the Code, dividends paid by us to corporate stockholders would be eligible for the dividends received deduction. Distributions in excess of our current and accumulated earnings and profits would be treated first as a return of capital to the extent of the stockholder s tax basis in our common stock, and any remaining distributions would be treated as a capital gain.

The remainder of this discussion assumes that we qualify as a RIC and have satisfied the Annual Distribution Requirement.

99

Taxation of U.S. Stockholders

Distributions by us generally are taxable to U.S. stockholders as ordinary income or capital gains including distributions pursuant to a dividend reinvestment plan or where stockholders can elect to receive cash or stock. Distributions of our investment company taxable income (which is, generally, our ordinary income plus realized net short-term capital gains in excess of realized net long-term capital losses) will be taxable as ordinary income to U.S. stockholders to the extent of our current or accumulated earnings and profits, whether paid in cash or reinvested in additional common stock. To the extent such distributions paid by us to non-corporate stockholders (including individuals) are attributable to dividends from U.S. corporations and certain qualified foreign corporations, such distributions generally will be eligible for a reduced tax rate, if certain holding period requirements are satisfied. In this regard, it is anticipated that distributions paid by us will generally not be attributable to dividends and, therefore, generally will not qualify for the reduced maximum rate. Distributions of our net capital gains (which is generally our realized net long-term capital gains in excess of realized net short-term capital losses) properly designated by us as capital gain distributions will be taxable to a U.S. stockholder as long-term capital gains at a reduced rate in the case of individuals, trusts or estates, regardless of the U.S. stockholder s holding period for his, her or its common stock and regardless of whether paid in cash or reinvested in additional common stock. Distributions in excess of our earnings and profits first will reduce a U.S. stockholder s adjusted tax basis in such stockholder s common stock and, after the adjusted basis is reduced to zero, will constitute capital gains to such U.S. stockholder.

Although we currently intend to distribute any long-term capital gains at least annually, we may in the future decide to retain some or all of our long-term capital gains, but designate the retained amount as a deemed distribution. In that case, among other consequences, we will pay tax on the retained amount, each U.S. stockholder will be required to include his, her or its share of the deemed distribution in income as if it had been actually distributed to the U.S. stockholder, and the U.S. stockholder will be entitled to claim a credit equal to his, her or its allocable share of the tax paid thereon by us. The amount of the deemed distribution net of such tax will be added to the U.S. stockholder s tax basis for his, her or its common stock. Since we expect to pay tax on any retained capital gains at our regular corporate tax rate, and since that rate is in excess of the maximum rate currently payable by individuals on long-term capital gains, the amount of tax that individual stockholders will be treated as having paid and for which they will receive a credit will exceed the tax they owe on the retained net capital gain. Such excess generally may be claimed as a credit against the U.S. stockholder s other federal income tax obligations or may be refunded to the extent it exceeds a stockholder s liability for federal income tax. A stockholder that is not subject to federal income tax or otherwise required to file a federal income tax return would be required to file a federal income tax return on the appropriate form in order to claim a refund for the taxes we paid. In order to use the deemed distribution approach, we must provide written notice to our stockholders prior to the expiration of 60 days after the close of the relevant taxable year. We cannot treat any of our investment company taxable income as a deemed distribution.

For purposes of determining (1) whether the Annual Distribution Requirement is satisfied for any year and (2) the amount of capital gain distributions paid for that year, we may, under certain circumstances, elect to treat a distribution that is paid during the following taxable year as if it had been paid during the taxable year in question. If we make such an election, the U.S. stockholder will still be treated as receiving the distribution in the taxable year in which the distribution is made. However, any distribution declared by us in October, November or December of any calendar year, payable to stockholders of record on a specified date in such a month and actually paid during January of the following year, will be treated as if it had been received by our U.S. stockholders on December 31 of the year in which the distribution was declared.

If an investor purchases shares of our common stock shortly before the record date of a distribution, the price of the shares will include the value of the distribution and the investor will be subject to tax on the distribution even though economically it represents a return of his, her or its investment.

A stockholder generally will recognize taxable gain or loss if the stockholder sells or otherwise disposes of his, her or its shares of our common stock. Any gain arising from such sale or disposition generally will be treated as capital gain or loss if the stockholder has held his, her or its shares for more than one year. Otherwise, it would be classified as short-term capital gain or loss. However, any capital loss arising from the sale or disposition of shares of our common stock held for six months or less will be treated as long-term capital loss to the extent of the amount of capital gain distributions received or undistributed capital gain deemed received, with respect to such shares. In addition, all or a portion of any loss recognized upon a disposition of shares of our common stock may be disallowed if other shares of our common stock are purchased (whether through reinvestment of dividends or other distributions or otherwise) within 30 days before or after the disposition.

In general, individual U.S. stockholders currently are subject to a maximum federal income tax rate of either 15% or 20% (depending on whether the stockholder s income exceeds certain threshold amounts) on their net capital gain, i.e., the excess of realized net long-term capital gain over realized net short-term capital loss for a taxable year, including a long-term capital gain derived from an investment in our shares. Such rate is lower than the maximum rate on ordinary income currently payable by individuals. Corporate U.S. stockholders currently are subject to federal income tax on net capital gain at the maximum 35% rate also applied to ordinary income. Non-corporate stockholders with net capital losses for a year (i.e., capital losses in excess of capital gains) generally may deduct up to \$3,000 of such losses against their ordinary income each year; any net capital losses of a non-corporate stockholder in excess of \$3,000 generally may be carried forward and used in subsequent years as provided in the Code. Corporate stockholders generally may not deduct any net capital losses for a year, but may carryback such losses for three years or carry forward such losses for five years.

For taxable years beginning after December 31, 2012, an additional 3.8% Medicare tax will be imposed on certain net investment income (including ordinary dividends and capital gain distributions received from us and net gains from redemptions or other taxable dispositions of our shares) of U.S. individuals, estates and trusts to the extent that such person s modified adjusted gross income (in the case of an individual) or adjusted gross income (in the case of an estate or trust) exceeds certain threshold amounts.

100

We will send to each of our U.S. stockholders, as promptly as possible after the end of each calendar year, a notice detailing, on a per share and per distribution basis, the amounts includible in such U.S. stockholder s taxable income for such year as ordinary income and as long-term capital gain. In addition, the federal tax status of each year s distributions generally will be reported to the Internal Revenue Service (including the amount of distributions, if any, eligible for the preferential rate). Distributions may also be subject to additional state, local and foreign taxes depending on a U.S. stockholder s particular situation. Distributions distributed by us generally will not be eligible for the distributions-received deduction or the preferential rate applicable to qualifying distributions.

Recent legislation requires reporting of adjusted cost basis information for covered securities, which generally include shares of a RIC acquired after January 1, 2012, to the Internal Revenue Service and to taxpayers. Stockholders should contact their financial intermediaries with respect to reporting of cost basis and available elections for their accounts

U.S. stockholders may be subject to federal income tax withholding (backup withholding) currently at a rate of 28% from all taxable distributions to any non-corporate U.S. stockholder (1) who fails to furnish a correct taxpayer identification number or a certificate that such stockholder is exempt from backup withholding, or (2) with respect to whom the IRS notifies a withholding agent that such stockholder has failed to properly report certain interest and distribution income to the IRS and to respond to notices to that effect. An individual s taxpayer identification number is his or her social security number. Any amount withheld under backup withholding is allowed as a credit against the U.S. stockholder s federal income tax liability and may entitle such stockholder to a refund, provided that proper information is timely provided to the IRS.

Taxation of Non-U.S. Stockholders

Whether an investment in the shares is appropriate for a Non-U.S. stockholder will depend upon that person s particular circumstances. An investment in the shares by a Non-U.S. stockholder may have adverse tax consequences. Non-U.S. stockholder should consult their tax advisers before investing in our common stock.

Distributions of our investment company taxable income to Non-U.S. stockholders (including interest income and net short-term capital gain) are expected to be subject to withholding of federal tax at a 30% rate (or lower rate provided by an applicable treaty) to the extent of our current and accumulated earnings and profits. If the distributions are effectively connected with a U.S. trade or business of the Non-U.S. stockholder, we will not be required to withhold U.S. federal tax if the Non-U.S. stockholder complies with applicable certification and disclosure requirements, although the distributions will be subject to U.S. federal income tax at the rates applicable to U.S. persons. Special certification requirements apply to a Non-U.S. stockholder that is a foreign partnership or a foreign trust, and such entities are urged to consult their own tax advisors.

In addition, with respect to certain distributions made by RICs to Non-U.S. stockholders in taxable years beginning before January 1, 2014, no withholding is required and the distributions generally are not subject to U.S. federal income tax if (i) the distributions are properly designated in a notice timely delivered to our stockholders as interest-related dividends or short-term capital gain dividends, (ii) the distributions are derived from sources specified in the Code for such dividends and (iii) certain other requirements are satisfied. No assurance can be given as to whether legislation will be enacted to extend the application of this provision to taxable years of RICs beginning on or after January 1, 2014.

Actual or deemed distributions of our net long-term capital gains to a Non-U.S. stockholder, and gains realized by a Non-U.S. stockholder upon the sale of our common stock, will not be subject to federal withholding tax and generally will not be subject to federal income tax unless, (i) the distributions or gains, as the case may be, are effectively connected with a U.S. trade or business of the Non-U.S. stockholder and, if an income tax treaty applies, are attributable to a permanent establishment maintained by the Non-U.S. stockholder in the United States or (ii) in the case of an individual stockholder, the stockholder is present in the United States for a period or periods aggregating 183 days or more during the year of the sale or the receipt of the distributions or gains and certain other conditions are met.

Effective January 1, 2014, withholding agents will be required to withhold U.S. tax (at a 30% rate) on payments of taxable dividends and (effective January 1, 2017) redemption proceeds made to certain non-U.S. entities that fail to comply (or be deemed compliant) with extensive new reporting and withholding requirements designed to inform the U.S. Department of the Treasury of U.S.-owned foreign investment accounts. Stockholders may be requested to provide additional information to the withholding agents to enable the withholding agents to determine whether withholding is required.

If we distribute our net capital gains in the form of deemed rather than actual distributions (which we may do in the future), a Non-U.S. stockholder will be entitled to a federal income tax credit or tax refund equal to the stockholder s allocable share of the tax we pay on the capital gains deemed to have been distributed. In order to obtain the refund, the Non-U.S. stockholder must obtain a U.S. taxpayer identification number and file a federal income tax return even if the Non-U.S. stockholder would not otherwise be required to obtain a U.S. taxpayer identification number or file a federal income tax return. For a corporate Non-U.S. stockholder, distributions (both actual and deemed), and gains realized upon the sale of our common stock that are effectively connected with a U.S. trade or business may, under certain circumstances, be subject to an additional branch profits tax at a 30% rate (or at a lower rate if provided for by an applicable treaty). Accordingly, investment in the shares may not be appropriate for a Non-U.S. stockholder.

A Non-U.S. stockholder who is a non-resident alien individual, and who is otherwise subject to withholding of federal income tax, may be subject to information reporting and backup withholding of federal income tax on distributions unless the Non-U.S. stockholder provides us or the distribution paying agent with an IRS Form W-8BEN (or an acceptable substitute form) or otherwise meets documentary evidence requirements for establishing that it is a Non-U.S. stockholder or otherwise establishes an exemption from backup withholding.

Non-U.S. stockholders may also be subject to U.S. estate tax with respect to their investment in our common shares.

Non-U.S. persons should consult their own tax advisors with respect to the U.S. federal income tax and withholding tax, and state, local and foreign tax consequences of an investment in the shares.

101

PLAN OF DISTRIBUTION

We may sell the securities in any of three ways (or in any combination): (a) through underwriters or dealers; (b) directly to a limited number of purchasers or to a single purchaser; or (c) through agents. The securities may be sold at-the-market to or through a market maker or into an existing trading market for the securities, on an exchange or otherwise. The prospectus supplement will set forth the terms of the offering of such securities, including:

the name or names of any underwriters, dealers or agents and the amounts of securities underwritten or purchased by each of them;

the offering price of the securities and the proceeds to us and any discounts, commissions or concessions allowed or reallowed or paid to dealers; and

any securities exchanges on which the securities may be listed.

Any offering price and any discounts or concessions allowed or reallowed or paid to dealers may be changed from time to time.

We may offer our shares of common stock in a public offering at-the-market to a select group of investors, in which case you may not be able to participate in such offering and you will experience dilution unless you purchase additional shares of our common stock in secondary market at the same or lower price.

If underwriters are used in the sale of any securities, the securities will be acquired by the underwriters for their own accounts and may be resold from time to time in one or more transactions, including negotiated transactions, at a fixed public offering price or at varying prices determined at the time of sale. The securities may be either offered to the public through underwriting syndicates represented by managing underwriters, or directly by underwriters. Generally, the underwriters obligations to purchase the securities will be subject to certain conditions precedent. The underwriters will be obligated to purchase all of the securities if they purchase any of the securities.

In compliance with the guidelines of FINRA, the maximum compensation to the underwriters or dealers in connection with the sale of our securities pursuant to this prospectus and the accompanying supplement to this prospectus may not exceed 8% of the aggregate offering price of the securities as set forth on the cover page of the supplement to this prospectus.

We may sell the securities through agents from time to time. The prospectus supplement will name any agent involved in the offer or sale of the securities and any commissions we pay to them. Generally, any agent will be acting on a best efforts basis for the period of its appointment.

We may authorize underwriters, dealers or agents to solicit offers by certain purchasers to purchase the securities from us at the public offering price set forth in the prospectus supplement pursuant to delayed delivery contracts providing for payment and delivery on a specified date in the future. The contracts will be subject only to those conditions set forth in the prospectus supplement, and the prospectus supplement will set forth any commissions we pay for soliciting these contracts. Agents and underwriters may be entitled to indemnification by us against certain civil liabilities, including liabilities under the Securities Act, or to contribution with respect to payments which the agents or underwriters may be required to make in respect thereof. Agents and underwriters may be customers of, engage in transactions with, or perform services for us in the ordinary course of business. Insofar as indemnification for liabilities arising under the Securities Act may be permitted to directors, officers or persons controlling the Registrant pursuant to the foregoing provisions, the Registrant has been informed that in the opinion of the SEC such indemnification is against public policy as expressed in the Securities Act and is therefore unenforceable.

We may enter into derivative transactions with third parties, or sell securities not covered by this prospectus to third parties in privately negotiated transactions. If the applicable prospectus supplement indicates, in connection with those derivatives, the third parties may sell securities covered by this prospectus and the applicable prospectus supplement, including in short sale transactions. If so, the third party may use securities pledged by us or borrowed from us or others to settle those sales or to close out any related open borrowings of stock, and may use securities received from us in settlement of those derivatives to close out any related open borrowings of stock. The third party in such sale transactions will be an underwriter and, if not identified in this prospectus, will be identified in the applicable prospectus supplement (or a post-effective amendment). We or one of our affiliates may loan or pledge securities to a financial institution or other third party that in turn may sell the securities using this prospectus. Such financial institution or third party may transfer its short position to investors in our securities or in connection with a simultaneous offering of other securities offered by this prospectus or otherwise.

102

SUB-ADMINISTRATOR, CUSTODIAN, TRANSFER AGENT AND TRUSTEE

BNY Mellon Investment Servicing (US) Inc., a subsidiary of The Bank of New York Mellon, provides administrative and accounting services to us under a sub-administration and accounting services agreement. The Bank of New York Mellon provides custodian services to us pursuant to a custodian services agreement. The principal business address of The Bank of New York Mellon is One Wall Street, New York, NY 10286. American Stock Transfer & Trust Company, LLC acts as our transfer agent, distribution paying agent and registrar. The principal business address of American Stock Transfer & Trust Company, LLC is 6201 15th Avenue, 3rd floor, Brooklyn, NY 11219, telephone number: (800) 937-5449. American Stock Transfer & Trust Company, LLC may also serve as trustee for offerings of our debt securities.

LEGAL MATTERS

Certain legal matters regarding the securities offered by this prospectus will be passed upon for us by Dechert LLP, Washington, D.C., and by Venable LLP, as special Maryland counsel.

INDEPENDENT REGISTERED PUBLIC ACCOUNTING FIRM

KPMG LLP, our independent registered public accounting firm, is located at 345 Park Avenue, New York, New York 10154.

103

INDEX TO CONSOLIDATED FINANCIAL STATEMENTS

A	nnual	Fina	ncial	State	ments

Management s Report on Internal Control Over Financial Reporting	F-2
Report of Independent Registered Public Accounting Firm	F-3
Report of Independent Registered Public Accounting Firm On Internal Control Over Financial Reporting	F-4
Consolidated Statements of Assets and Liabilities as of September 30, 2012 and 2011	F-5
Consolidated Statements of Operations for the year ended September 30, 2012 and for the period March 4, 2011 (commencement of operations) to September 30, 2011	F-6
Consolidated Statements of Changes in Net Assets for the year ended September 30, 2012 and for the period March 4, 2011 (commencement of operations) to September 30, 2011	F-7
Consolidated Statements of Cash Flows for the year ended September 30, 2012 and for the period March 4, 2011 (commencement of operations) to September 30, 2011	F-8
Consolidated Schedules of Investments as of September 30, 2012 and September 30, 2011	F-9
Notes to the Consolidated Financial Statements	F-13
Interim Financial Statements	
Report of Independent Registered Public Accounting Firm	F-26
Consolidated Statements of Assets and Liabilities as of June 30, 2013 (unaudited) and September 30, 2012	F-27
Consolidated Statements of Operations for the three and nine months ended June 30, 2013 and 2012 (unaudited)	F-28
Consolidated Statements of Changes in Net Assets for the nine months ended June 30, 2013 and 2012 (unaudited)	F-29
Consolidated Statements of Cash Flows for the nine months ended June 30, 2013 and 2012 (unaudited)	F-30
Consolidated Schedules of Investments as of June 30, 2013 (unaudited) and September 30, 2012	F-31
Notes to Consolidated Financial Statements (unaudited)	F-35

Management s Report on Internal Control Over Financial Reporting

The management of PennantPark Floating Rate Capital, Ltd., or we, us, our and Company, is responsible for establishing and maintaining adequate internal control over financial reporting. Our internal control system is a process designed to provide reasonable assurance to our management and board of directors regarding the preparation and fair presentation of published financial statements.

The Company s internal control over financial reporting includes policies and procedures that pertain to the maintenance of records that, in reasonable detail, accurately and fairly reflect transactions and dispositions of assets; provide reasonable assurances that transactions are recorded as necessary to permit preparation of financial statements in accordance with U.S. Generally Accepted Accounting Principles, and that receipts and expenditures are being made only in accordance with authorizations of management and the directors of the Company; and provide reasonable assurance regarding prevention or timely detection of unauthorized acquisition, use or disposition of our assets that could have a material effect on our consolidated financial statements.

All internal control systems, no matter how well designed, have inherent limitations. Therefore, even those systems determined to be effective can provide only reasonable assurance with respect to financial statement preparation and presentation. Also, projections of any evaluation of effectiveness to future periods are subject to the risk that controls may become inadequate because of changes in conditions, or that the degree of compliance with the policies or procedures may deteriorate.

Management assessed the effectiveness of the Company s internal control over financial reporting as of September 30, 2012. In making this assessment, we used the criteria set forth by the Committee of Sponsoring Organizations of the Treadway Commission in *Internal Control Integrated Framework*. Based on the assessment management believes that, as of September 30, 2012, our internal control over financial reporting is effective based on those criteria.

The Company s independent registered public accounting firm that audited the financial statements has issued an audit report on the effectiveness of our internal control over financial reporting as of September 30, 2012. This report appears on page F-4.

F-2

Report of Independent Registered Public Accounting Firm

The Board of Directors and Stockholders

PennantPark Floating Rate Capital Ltd. and its Subsidiary:

We have audited the accompanying consolidated statements of assets and liabilities of PennantPark Floating Rate Capital Ltd. and its Subsidiary (collectively referred to as the Company), including the consolidated schedules of investments as of September 30, 2012 and 2011, and the related consolidated statements of operations, changes in net assets, and cash flows for the year ended September 30, 2012 and for the period March 4, 2011 (commencement of operations) to September 30, 2011. These consolidated financial statements are the responsibility of the Company s management. Our responsibility is to express an opinion on these consolidated financial statements based on our audit.

We conducted our audit in accordance with the standards of the Public Company Accounting Oversight Board (United States). Those standards require that we plan and perform the audit to obtain reasonable assurance about whether the financial statements are free of material misstatement. An audit includes examining, on a test basis, evidence supporting the amounts and disclosures in the financial statements. Our procedures included confirmation of investments owned as of September 30, 2012 by correspondence with the custodians and portfolio companies or by other appropriate auditing procedures. An audit also includes assessing the accounting principles used and significant estimates made by management, as well as evaluating the overall financial statement presentation. We believe that our audit provides a reasonable basis for our opinion.

In our opinion, the consolidated financial statements referred to above present fairly, in all material respects, the financial position of PennantPark Floating Rate Capital Ltd. and its Subsidiary as of September 30, 2012 and 2011, and the results of their operations and their cash flows for the year ended September 30, 2012 and for the period March 4, 2011 (commencement of operations) to September 30, 2011, in conformity with U.S. generally accepted accounting principles.

We also have audited, in accordance with the standards of the Public Company Accounting Oversight Board (United States), PennantPark Floating Rate Capital, Ltd. and its Subsidiary s, internal control over financial reporting as of September 30, 2012, based on criteria established in *Internal Control Integrated Framework*, issued by the Committee of Sponsoring Organizations of the Treadway Commission (COSO), and our report dated November 14, 2012 expressed an unqualified opinion on the effectiveness of the Company s internal control over financial reporting.

/s/ KPMG LLP

New York, New York

November 14, 2012

F-3

Report of Independent Registered Public Accounting Firm

On Internal Control Over Financial Reporting

The Board of Directors and Stockholders

PennantPark Floating Rate Capital Ltd. and its Subsidiary:

We have audited PennantPark Floating Rate Capital Ltd. and its Subsidiary (the Company) internal control over financial reporting as of September 30, 2012, based on criteria established in *Internal Control Integrated Framework*, issued by the Committee of Sponsoring Organizations of the Treadway Commission (COSO). Management of the Company is responsible for maintaining effective internal control over financial reporting and for its assessment of the effectiveness of internal control over financial reporting, included on page 53 of the Annual Report on Form 10-K, and Item 9A., Controls and Procedures Management s Report on Internal Control Over Financial Reporting. Our responsibility is to express an opinion on the Company s internal control over financial reporting based on our audit

We conducted our audit in accordance with the standards of the Public Company Accounting Oversight Board (United States). Those standards require that we plan and perform the audit to obtain reasonable assurance about whether effective internal control over financial reporting was maintained in all material respects. Our audit included obtaining an understanding of internal control over financial reporting, assessing the risk that a material weakness exists and testing and evaluating the design and operating effectiveness of internal control based on the assessed risk. Our audit also included performing such other procedures as we considered necessary in the circumstances. We believe that our audit provides a reasonable basis for our opinion.

A company s internal control over financial reporting is a process designed to provide reasonable assurance regarding the reliability of financial reporting and the preparation of financial statements for external purposes in accordance with generally accepted accounting principles. A company s internal control over financial reporting includes those policies and procedures that (1) pertain to the maintenance of records that, in reasonable detail, accurately and fairly reflect the transactions and dispositions of the assets of the company; (2) provide reasonable assurance that transactions are recorded as necessary to permit preparation of financial statements in accordance with generally accepted accounting principles, and that receipts and expenditures of the company are being made only in accordance with authorizations of management and directors of the company; and (3) provide reasonable assurance regarding prevention or timely detection of unauthorized acquisition, use, or disposition of the company s assets that could have a material effect on the financial statements.

Because of its inherent limitations, internal control over financial reporting may not prevent or detect misstatements. Also, projections of any evaluation of effectiveness to future periods are subject to the risk that controls may become inadequate because of changes in conditions, or that the degree of compliance with the policies or procedures may deteriorate.

In our opinion, PennantPark Floating Rate Capital, Ltd. and its Subsidiary maintained, in all material respects, effective internal control over financial reporting as of September 30, 2012, based on criteria established in *Internal Control Integrated Framework*, issued by COSO.

We also have audited, in accordance with the standards of the Public Company Accounting Oversight Board (United States), the statements of assets and liabilities of PennantPark Floating Rate Capital Ltd. and its Subsidiary, including the schedules of investments as of September 30, 2012 and 2011, and the related statements of operations, changes in net assets, and cash flows for the year ended September 30, 2012 and for the period March 4, 2011 (commencement of operations) to September 30, 2011 and our report dated November 14, 2012 expressed an unqualified opinion on those financial statements.

/s/ KPMG LLP

New York, New York

November 14, 2012

F-4

PENNANTPARK FLOATING RATE CAPITAL LTD. AND SUBSIDIARY

CONSOLIDATED STATEMENTS OF ASSETS AND LIABILITIES

	Sept	ember 30, 2012	Se	ptember 30, 2011
Assets	-			
Investments at fair value				
Non-controlled, non-affiliated investments, at fair value				
(cost \$171,578,009 and \$114,829,621, respectively)	\$	171,834,400	\$	110,724,241
Cash equivalents (See Note 7)		3,845,803		6,987,450
Interest receivable		1,388,867		732,695
Receivable for investments sold		986,278		2,467,500
Prepaid expenses and other assets		311,313		163,374
Total assets		178,366,661		121,075,260
Liabilities				
Distributions payable		548,053		479,547
Payable for investments purchased		3,357,500		990,000
Unfunded investments				2,323,250
Credit Facility payable				
(cost \$75,500,000 and \$24,650,000, respectively) (See Notes 5 and 10)		75,122,500		24,650,000
Interest payable on Credit Facility		161,550		150,246
Management fee payable (See Note 3)		424,747		266,432
Performance-based incentive fees payable (See Note 3)		506,314		
Accrued other expenses		447,120		143,680
Accrued sales load charges (See Note 3)		2,055,000		
Total liabilities		82,622,784		29,003,155
Net Assets				
Common stock, 6,850,667 shares are issued and outstanding.				
Par value \$0.001 per share and 100,000,000 shares authorized.		6,851		6,851
Paid-in capital in excess of par value		95,192,222		97,251,174
Distributions in excess of net investment income		(1,313,000)		(1,392,528)
Accumulated net realized gain on investments		1,223,913		311,988
Net unrealized appreciation (depreciation) on investments		256,391		(4,105,380)
Net unrealized appreciation on Credit Facility		377,500		
Total net assets	\$	95,743,877	\$	92,072,105
Total liabilities and net assets	\$	178,366,661	\$	121,075,260
Net asset value per share	\$	13.98	\$	13.44

SEE NOTES TO CONSOLIDATED FINANCIAL STATEMENTS

PENNANTPARK FLOATING RATE CAPITAL LTD. AND SUBSIDIARY

CONSOLIDATED STATEMENTS OF OPERATIONS

	Year Ended September 30, 2012	(commence	riod March 4, 2011 ment of operations) to mber 30, 2011
Investment income:			
From non-controlled, non-affiliated investments:			
Interest	\$ 11,856,483	\$	2,946,599
Other income	242,065		
Total income	12,098,548		2,946,599
Total income	12,070,510		2,510,555
Expenses:			
Base management fee (See Note 3)	1,494,616		365,433
Performance-based incentive fees (Note 3)	564,540		
Interest and expenses on the Credit Facility (See Note 10)	1,482,339		155,913
Administrative services expenses (See Note 3)	583,613		182,995
Other general and administrative expenses	1,310,084		556,076
E	5 425 100		1 260 417
Expenses before Credit Facility costs and excise tax expense	5,435,192		1,260,417
Credit Facility issuance costs (See Note 10)	311,648		1,366,043
Excise tax	42,027		
Total expenses	5,788,867		2,626,460
Net investment income	6,309,681		320,139
Realized and unrealized gain (loss) on investments and Credit Facility:			
Net realized gain on non-controlled, non-affiliated investments	911,925		311,988
Net change in unrealized appreciation (depreciation) on:			
Non-controlled, non-affiliated investments	4,361,772		(4,105,380)
Credit Facility appreciation (See Note 5)	377,500		
Net change in unrealized appreciation (depreciation) on investments and Credit Facility	4,739,272		(4,105,380)
Net realized and unrealized gain (loss) from investments and Credit Facility	5,651,197		(3,793,392)
Net increase (decrease) in net assets resulting from operations	\$ 11,960,878	\$	(3,473,253)
Net increase (decrease) in net assets resulting from operations per common share (See Note 6)	\$ 1.75	\$	(0.51)
Net investment income per common share	\$ 0.92	\$	0.05

SEE NOTES TO CONSOLIDATED FINANCIAL STATEMENTS

PENNANTPARK FLOATING RATE CAPITAL LTD. AND SUBSIDIARY

CONSOLIDATED STATEMENTS OF CHANGES IN NET ASSETS

320,139 311,988
311,988
(4,105,380)
(3,473,253)
(1,712,667)
(1,712,007)
02,760,000
(5,501,975)
97,258,025
92,072,105
, _,,,,,,,,,
92,072,105
,,,,,,,,,,,,,,,,,,,,,,,,,,,,,,,,,,,,,,,
(1,392,528)
,,,,,,,,,,,,,,,,,,,,,,,,,,,,,,,,,,,,,,,

SEE NOTES TO CONSOLIDATED FINANCIAL STATEMENTS

PENNANTPARK FLOATING RATE CAPITAL LTD. AND SUBSIDIARY

CONSOLIDATED STATEMENTS OF CASH FLOWS

	Year Ended tember 30, 2012	he period March 04, 2011 (commencement of operations) o September 30, 2011
Cash flows from operating activities:		
Net increase (decrease) in net assets resulting from operations	\$ 11,960,878	\$ (3,473,253)
Adjustments to reconcile net increase (decrease) in net assets resulting from operations to net		
cash used by operating activities:		
Net change in unrealized (appreciation) depreciation on investments	(4,361,772)	4,105,380
Net change in unrealized appreciation on Credit Facility	(377,500)	
Net realized gain on investments	(911,925)	(311,988)
Net accretion of discount and amortization of premium	(704,452)	(136,975)
Purchase of investments	(128,673,695)	(147,545,077)
Payment-in-kind interest	(119,552)	(42,074)
Proceeds from dispositions of investments	71,499,356	33,206,493
Decrease (increase) in receivable for investments sold	1,481,222	(2,467,500)
(Increase) in interest receivable	(656,172)	(732,695)
(Increase) in prepaid expenses and other assets	(147,939)	(163,374)
Increase in payable for investments purchased	2,367,500	990,000
(Decrease) increase in unfunded investments	(161,370)	2,323,250
Increase in interest payable on Credit Facility	11,304	150,246
Increase in management fee payable	158,315	266,432
Increase in performance-based incentive fees payable	506,314	,
Increase in accrued expenses	303,440	143,680
Net cash used by operating activities	(47,826,048)	(113,687,455)
Cash flows from financing activities:		
Proceeds from offerings		102,760,000
Offering costs		(5,501,975)
Distributions paid to stockholders	(6,165,599)	(1,233,120)
Borrowings under Credit Facility (See Notes 5 and 10)	97,650,000	29,000,000
Repayments under Credit Facility (See Notes 5 and 10)	(46,800,000)	(4,350,000)
Net cash provided by financing activities	44,684,401	120,674,905
Net (decrease) increase in cash equivalents	(3,141,647)	6,987,450
- to (act case) metals a case oqui actis	(5,111,017)	3,207,100
Cash equivalents, beginning of period	6,987,450	
Cash equivalents, end of period	\$ 3,845,803	\$ 6,987,450
Supplemental disclosure of cash flow information:		
Interest paid	\$ 1,471,035	\$ 5,556
Taxes paid	\$ 3,952	\$

SEE NOTES TO CONSOLIDATED FINANCIAL STATEMENTS

PENNANTPARK FLOATING RATE CAPITAL LTD. AND SUBSIDIARY

CONSOLIDATED SCHEDULE OF INVESTMENTS

SEPTEMBER 30, 2012

			Current	Basis Point Spread Above	Par/		Fair Value
Issuer Name	Maturity	Industry	Coupon	Index (1)	Shares	Cost	(2)
Investments in Non-Controlled, Non-A	ffiliated Porti	folio Companies 179.5%),(4)	•				
First Lien Secured Debt 156.9%							
Airvana Network Solutions Inc.	03/25/2015	Telecommunications	10.00%	L+800	214,286	\$ 214,838	\$ 214,018
Archipelago Learning, Inc.	05/17/2018	Media, Broadcasting and Subscription	7.50%	L+600	987,500	959,574	987,500
Aspen Dental Management, Inc.	10/06/2016	Consumer Services	7.00%	L+550	2,977,500	2,937,079	2,962,613
Attachmate Corporation	11/22/2017	High Tech Industries	7.25%	L+575	2,943,750	2,888,381	2,960,309
Autoparts Holdings Limited	07/28/2017	Automotive	6.50%	L+500	990,000	985,747	987,525
Blue Coat Systems, Inc.	02/15/2018	High Tech Industries	7.50%	L+600	3,975,000	3,902,979	4,014,750
C.H.I. Overhead Doors, Inc.	08/17/2017	Consumer Goods: Durable	7.25%	L+575	3,866,119	3,801,408	3,859,675
DCS Business Services, Inc.	03/19/2018	Business Services	7.25%	L+575	3,733,125	3,673,063	3,677,128
Document Technologies, Inc.	12/01/2016	Business Services	6.50%	L+500	990,000	981,827	987,525
DS Waters of America, Inc.	08/29/2017	Beverage, Food and Tobacco	10.50%	L+900	3,980,000	3,904,846	4,109,350
EAG, Inc.	07/28/2017	Business Services	6.75%	P+350	950,104	946,081	945,353
EIG Investors Corp.	04/20/2018	High Tech Industries	7.75%	L+625	3,990,000	3,952,867	4,009,950
Emerald Performance Materials, LLC	05/18/2018	Chemicals, Plastics and Rubber	6.75%	L+550	1,995,000	1,975,762	2,004,975
eResearchtechnology, Inc.	05/02/2018		8.00%	L+650	3,000,000	2,884,003	2,962,500
Fundtech (US FT HOLDCO, INC.)	11/30/2017	Business Services	7.50%	L+600	2,977,500	2,898,672	2,977,500
GFA Brands, Inc.	07/02/2018	Beverage, Food and Tobacco	7.00%	L+575	1,995,000	1,956,496	2,012,456
Graton Economic Development		3,7			, , , , , , , ,	,, , , , , ,	,, , , , , ,
Authority ⁽⁸⁾	09/02/2019	Hotel, Gaming and Leisure	9.63%		3,000,000	3,000,000	3,120,000
Gundle/SLT Environmental, Inc.	05/27/2016	Environmental Industries	7.00%	L+550	2,956,829	2,933,351	2,934,653
Healogics, Inc. (f/k/a National Healing Corp.)	11/30/2017	Healthcare and Pharmaceuticals	8.25%	L+675	4,962,500	4,742,008	4,925,281
HMK Intermediate Holdings LLC	04/01/2019	Retail	7.25%	L+600	2,985,000	2,929,228	2,992,463
Howard Berger Co. LLC	08/03/2017	Wholesale	7.00%	L+575	2,743,125	2,702,953	2,715,694
IDQ Holdings, Inc. (5), (8)	03/30/2017	Automotive	11.50%	E1373	2,000,000	1,963,159	2,125,000
Ikaria, Inc.		Healthcare and Pharmaceuticals	7.75%	L+650	1,700,000	1,691,500	1,649,000
Instant Web, Inc.		Media: Advertising, Printing and	3.59%(9)	L+338	6,836,508	6,534,349	5,247,020
11364116 11 20, 1101	00/0//2011	Publishing	2.05 /6	2.000	0,020,200	0,00.,0.0	5,2.7,020
K2 Pure Solutions NoCal, L.P.	09/10/2015	Chemicals, Plastics and Rubber	10.00%	L+775	5,476,250	5,512,699	5,558,394
KIK Custom Products Inc. (6), (8)	06/02/2014	Consumer Goods: Non-Durable	8.50%	L+700	4,937,500	4,845,282	4,863,438
Medpace Intermediateco, Inc.	06/19/2017	Business Services	6.50%	L+500	1,844,649	1,821,373	1,766,252
MModal Inc.	08/16/2019	Business Services	6.75%	L+550	3,400,000	3,349,374	3,351,125
Mood Media Corporation (6)	05/07/2018	Media: Diversified and Production	7.00%	L+550	3,950,000	3,916,596	3,921,611
MOSAID Technologies Incorporated (6)	12/23/2016	High Tech Industries	8.50%	L+700	2,887,500	2,826,368	2,887,500
MX USA, INC and KAN-DI-KI, LLC		Healthcare and Pharmaceuticals	6.50%	L+525	2,985,000	2,943,607	2,955,150
NAB Holdings, LLC		Banking, Finance, Insurance and Real Estate	7.00%	L+550	987,500	973,817	997,375
Pelican Products, Inc.	07/11/2018	Containers, Packaging and Glass	7.00%	L+550	1,496,250	1,467,389	1,492,509
Penton Media, Inc.	08/01/2014	Media: Diversified and Production	5.00%	L+400	5,497,407	4,931,995	4,439,156
			(PIK 1.00%)				
Potter s Holdings II, L.P.	05/08/2017	Containers, Packaging and Glass	6.00%	L+450	1,975,000	1,958,715	1,967,594
Pro Mach, Inc.	07/06/2017	Capital Equipment	6.25%	L+475	978,077	970,036	967,889
Renaissance Learning, Inc.	10/19/2017	Media: Broadcasting and	7.75%	L+625	1,980,000	1,909,788	1,994,850

Edgar Filing: PennantPark Floating Rate Capital Ltd. - Form N-2

		Subscription					
Rocket Software, Inc.	02/08/2018	High Tech Industries	7.00%	L+550	3,970,000	3,898,141	3,970,000
Sabre Industries, Inc.	08/24/2018	Construction and Building	7.00%	L+575	3,000,000	2,955,509	2,973,126
Securus Technologies, Inc.	05/31/2017	Telecommunications	6.50%	L+525	2,962,500	2,938,182	2,960,648
Seven Seas Cruises S. DE R.L.	12/21/2018	Hotel, Gaming and Leisure	6.25%	L+500	1,500,000	1,485,300	1,505,625
Sotera Defense Solutions, Inc.	04/21/2017	Aerospace and Defense	7.00%	L+550	2,962,512	2,939,052	2,932,887
Tekelec Global, Inc. (First Out)	01/29/2018	Telecommunications	9.00%	L+750	150,000	147,935	150,000
Tekelec Global, Inc. (Second Out)	01/29/2018	Telecommunications	13.50%	L+1,200	1,875,000	1,823,914	1,914,375
Triple Point Technology, Inc.	10/27/2017	High Tech Industries	8.00%	L+650	992,500	958,036	992,500
UniTek Global Services, Inc.	04/16/2018	Telecommunications	9.00%	L+750	1,995,000	1,935,550	1,950,113
Univita Health Inc.	06/19/2017	Consumer Services	6.25%	L+475	2,962,500	2,938,318	2,844,000
Valitas Health Services, Inc.	06/02/2017	Healthcare and Pharmaceuticals	5.75%	L+450	1,481,250	1,474,945	1,466,438
Vantage Specialties, Inc.	02/09/2018	Chemicals, Plastics and Rubber	7.00%	L+550	2,985,000	2,930,559	2,999,925
Viamedia Services Corp.	04/19/2016	Media: Advertising, Printing and Publishing	7.00%	L+550	4,187,556	4,147,483	4,187,556
Virtual Radiologic Corporation	12/22/2016	Business Services	7.75%	P+450	2,970,000	2,940,842	2,643,300

SEE NOTES TO CONSOLIDATED FINANCIAL STATEMENTS

PENNANTPARK FLOATING RATE CAPITAL LTD. AND SUBSIDIARY

${\bf CONSOLIDATED\ SCHEDULE\ OF\ INVESTMENTS\ (CONTINUED)}$

SEPTEMBER 30, 2012

				Basis Point Spread			
Issuer Name	Maturity	Industry	Current Coupon	Above Index (1)	Par/ Shares	Cost	Fair Value
W3 CO.	10/31/2017	Energy: Oil and Gas	7.50%	L+625	1,985,000	1,916,035	1,982,519
Water Pik, Inc.	08/10/2017	Consumer Goods: Durable	6.75%	L+525	3,465,000	3,434,281	3,456,338
WCA Waste Corporation	03/23/2018	Environmental Industries	5.50%	L+425	995,000	985,787	998,316
Wilton Brands, LLC	08/30/2018	Consumer Goods: Non-Durable	7.50%	L+625	3,400,000	3,332,763	3,417,000
Yonkers Racing Corporation (5), (8)	07/15/2016	Hotel, Gaming and Leisure	11.38%		4,000,000	4,288,196	4,320,000
Total First Lien Secured Debt						150,258,038	150,209,747
Second Lien Secured Debt 12.6%							
American Gilsonite Company (8)	09/01/2017	Metals and Mining	11.50%		3,000,000	\$ 3,000,000	\$ 3,082,500
Autoparts Holdings Limited	01/29/2018	Automotive	10.50%	L+900	1,000,000	995,180	900,000
Cannery Casino Resorts, LLC (8)	10/02/2019	Hotel, Gaming and Leisure	10.00%	L+875	1,700,000	1,666,000	1,691,500
Mood Media Corporation (6)	11/06/2018	Media: Diversified and Production	10.25%	L+875	1,500,000	1,486,780	1,475,250
ROC Finance LLC and ROC Finance 1 Corp ⁽⁸⁾	09/01/2018	Hotel, Gaming and Leisure	12.13%		2,000,000	1,969,103	2,320,000
Sensus USA Inc.	05/09/2018	Utilities: Water	8.50%	L+725	1.000.000	991,580	996,250
Seven Seas Cruises (5), (6), (8)	05/15/2019	Hotel, Gaming and Leisure	9.13%	L+123	1,500,000	1,500,000	1,560,000
Total Second Lien Secured Debt						11,608,643	12,025,500
Subordinated Debt/Corporate Notes 8.7%8)							
Affinion Group Holdings, Inc.	11/15/2015	Consumer Goods: Non-Durable	11.63%		4,100,000	3,782,015	2,788,000
Document Technologies, Inc.	12/01/2017	Business Services	13.00%		1,000,000	980,074	1,000,000
TrustHouse Services Group, Inc.	06/03/2019	Beverage, Food and Tobacco	14.25%		4,508,719	4,432,092	4,508,719
			(PIK 2.25%))			
Total Subordinated Debt/Corporat	e Notes					9,194,181	8,296,719
Preferred Equity/Partnership Interests 0.2% ^{7), (8)}							
TrustHouse Services Holdings, LLC		Beverage, Food and Tobacco	12.50%		176	110,697	200,571
(TrustHouse Services Group, Inc.)							
Common Equity/Partnership Interests 1.1% ^{7), (8)}							
Titan Private Holdings I, LLC (Tekelec Global, Inc.)		Telecommunications			401,797	401,450	1,091,018
TrustHouse Services Holdings, LLC		Beverage, Food and Tobacco			8	5,000	10,845
(TrustHouse Services Group, Inc.)							
Total Common Equity						406,450	1,101,863
Total Investments in Non-Controlle	ed, Non-Affil	iated Portfolio Companies				171,578,009	171,834,400
Cash Equivalents 4.0%	,					3,845,803	3,845,803

Edgar Filing: PennantPark Floating Rate Capital Ltd. - Form N-2

Total Investments and Cash Equivalents 183.5%	\$ 175,423,812 \$ 175,680,203
Liabilities in Excess of Other Assets (83.5)%	(79,936,326)
Net Assets 100.0%	\$ 95,743,877

- (1) Represents floating rate instruments that accrue interest at a predetermined spread relative to an index, typically the applicable LIBOR or L, or prime rate, or P. All securities are subject to a LIBOR or Prime rate floor where a spread is provided, unless noted.
- (2) Valued based on our accounting policy (see Note 2).
- (3) The provisions of the 1940 Act, classify investments based on the level of control that we maintain in a particular portfolio company. As defined in the 1940 Act, a company is deemed as non-controlled when we own less than 25% of a portfolio company s voting securities and controlled when we own 25% or more of a portfolio company s voting securities.
- (4) The provisions of the 1940 Act classify investments further based on the level of ownership that we maintain in a particular portfolio company. As defined in the 1940 Act, a company is deemed as non-affiliated when we own less than 5% of a portfolio company s voting securities and affiliated when we own 5% or more of a portfolio company s voting securities.
- (5) Security is exempt from registration under Rule 144A promulgated under the Securities Act. The security may be resold in transactions that are exempt from registration, normally to qualified institutional buyers.
- (6) Non-U.S. company or principal place of business outside the United States.
- (7) Non-income producing securities.
- (8) The securities are not pledged as collateral under the Credit Facility. All other securities are pledged as collateral under the Credit Facility.
- (9) Coupon is not subject to a LIBOR or Prime rate floor.

SEE NOTES TO CONSOLIDATED FINANCIAL STATEMENTS

F-10

PENNANTPARK FLOATING RATE CAPITAL LTD. AND SUBSIDIARY

CONSOLIDATED SCHEDULE OF INVESTMENTS

SEPTEMBER 30, 2011

			В	asis Point			
				Spread Above			
			Current	Index	Par/		
Issuer Name	Maturity		Coupon	(1)	Shares	Cost	Fair Value (2)
Investments in Non-Controlled, Non-Affi	liated Portfoli	o Companies 120.2%),(4)					
First Lien Secured Debt 99.2% Airvana Network Solutions Inc.	02/25/2015	Telecommunications	10.000/	L+800	1 200 524	\$ 1,213,365	¢ 1 215 571
Arvana Network Solutions Inc. Artel, LLC	03/25/2015 06/01/2016	Telecommunications	10.00% 5.50%	L+425	1,209,524 987,500	978,043	
Autoparts Holdings Limited	07/29/2017	Automotive	6.50%	L+500	1,000,000	995,085	
Chester Downs and Marina, LLC (5)	07/31/2016	Hotel, Gaming and Leisure	12.38%	L+988	478,873	488,220	
C.H.I. Overhead Doors, Inc.	08/17/2017	Consumer Goods: Durable	7.25%	L+575	4,000,000	3,921,236	
EAG, Inc.	07/28/2017	Business Services	6.75%	P+350	987,500	982,590	, ,
Ernest Health, Inc.	05/13/2016	Healthcare and Pharmaceuticals	6.25%	L+475	2,966,250	2,939,107	
Frac Tech International, LLC (5)	05/06/2016	Energy: Oil and Gas	6.25%	L+475	2,073,930	2,054,330	
·		<i>C1</i>					
Gundle/SLT Environmental, Inc. Harmony Foods Corporation (5), (6), (11)	05/27/2016	Environmental Industries	7.01%	L+550	2,992,500	2,964,467	
Harmony Foods Corporation (3), (0), (11)	05/01/2016	Beverage, Food and Tobacco	10.00%		2,000,000	2,000,000	1,990,000
Insight Global, Inc.	08/16/2017	Business Services	6.50%	L+500	2,493,750	2,481,331	
Instant Web, Inc. (5), (7)	08/07/2014	Media: Advertising, Printing and Publishing	3.61%	L+338	6,981,823	6,523,240	6,283,641
K2 Pure Solutions NoCal, L.P.	09/10/2015	Chemicals, Plastics and Rubber	10.00%	P+675	5,476,250	5,525,637	5,202,437
KAR Auction Services, Inc. (5)	05/19/2017	Automotive	5.00%	L+375	2,992,500	2,978,487	2,895,244
KIK Custom Products Inc. (5), (7)	05/31/2014	Consumer Goods: Non-Durable	8.50%	L+700	4,987,500	4,847,186	4,713,187
Medpace Holdings, Inc.	06/17/2017	Business Services	6.50%	L+500	1,995,000	1,966,025	1,895,250
Mood Media Corporation (7)	05/06/2018	Media: Diversified and Production	7.00%	L+550	3,990,000	3,951,886	3,670,800
Penton Media, Inc. (5)	08/01/2014	Media: Diversified and Production	$5.00\%^{(8)}$	L+400	5,498,048	4,675,936	3,802,818
Potter s Holdings II, L.P.	05/08/2017	Containers, Packaging and Glass	6.00%	L+450	1,995,000	1,976,257	1,900,237
Pro Mach, Inc.	07/06/2017	Capital Equipment	6.25%	L+475	997,500	987,986	982,537
Securus Technologies, Inc.	05/31/2017	Telecommunications	5.25%	L+400	2,992,500	2,963,597	
Select Medical Corporation (5)	06/01/2018	Business Services	5.50%	L+375	2,992,500	2,963,943	
Sotera Defense Solutions, Inc.	04/22/2017	Aerospace and Defense	7.00%	L+550	2,992,500	2,964,848	
Tank Intermediate Holding Corp.	04/15/2016	Containers, Packaging and Glass	5.00%	L+375	1,835,472	1,831,420	1,807,940
Terex Corporation	04/28/2017	Capital Equipment	5.50%	L+400	2,000,000	1,980,598	, ,
Triple Point Technology, Inc.	04/14/2016	High Tech Industries	6.25%	L+475	4,968,750	4,923,769	4,819,688
Univita Health Inc.	06/19/2017	Consumer Services	6.25%	L+475	2,992,500	2,964,110	
U.S. Healthworks Holding Company, Inc.	06/15/2016	Healthcare and Pharmaceuticals	6.25%	L+475	2,992,500	2,964,480	
Valitas Health Services, Inc.	06/02/2017	Healthcare and Pharmaceuticals	5.75%	L+450	1,496,250	1,489,223	
Viamedia Services Corp. (5)	04/19/2016	Media: Advertising, Printing and Publishing	7.00%	L+550	4,750,000	4,694,273	4,690,625
Virtual Radiologic Corporation	12/22/2016	Business Services	7.75%	P+450	2,992,500	2,963,172	, ,
Water Pik, Inc.	08/10/2017	Consumer Goods: Durable	6.75%	L+525	3,500,000	3,465,501	-,,
Yonkers Racing Corporation (11), (6), (5)	07/15/2016	Hotel, Gaming and Leisure	11.38%		4,000,000	4,355,966	4,080,000
Total First Lien Secured Debt						94,975,314	91,363,126
Second Lien Secured Debt 13.3%							
Autoparts Holdings Limited	01/29/2018	Automotive	10.50%	L+900	1,000,000	995,000	
Ernest Health, Inc. (5)	05/13/2017	Healthcare and Pharmaceuticals	10.25%	L+850	4,000,000	3,942,406	, ,
Mood Media Corporation (5),(7)	11/06/2018	Media: Diversified and Production	10.25%	L+875	1,500,000	1,485,581	1,380,000
ROC Finance LLC and ROC Finance 1 Corp ⁽⁵⁾	09/01/2018	Hotel, Gaming and Leisure	12.13%		2,000,000	1,965,834	2,020,000

Edgar Filing: PennantPark Floating Rate Capital Ltd. - Form N-2

Sensus USA Inc. ⁽⁵⁾	05/09/2018	Utilities: Water	8.50%	L+725	1,000,000	990,624	960,000
Seven Seas Cruises (11), (6), (7), (5)	05/15/2019	Hotel, Gaming and Leisure	9.13%		3,000,000	3,000,000	2,970,000
Total Second Lien Secured Debt						12,379,445	12,255,000
Subordinated Debt/Corporate Notes 7.6	%						
Affinion Group Holdings, Inc. (5),(11)	11/15/2015	Consumer Goods: Non-Durable	11.63%		1,500,000	1,524,891	1,155,000
TrustHouse Services Group, Inc. (11),(7),(5)	07/31/2018	Beverage, Food and Tobacco	14.00%(8)		3,762,500	3,688,091	3,687,250
TrustHouse Services Group, Inc. (11),(9),(5)	07/31/2018	Beverage, Food and Tobacco			2,206,000	2,161,880	2,161,880
Total Subordinated Debt/Corporate Note	es					7,374,862	7,004,130

SEE NOTES TO CONSOLIDATED FINANCIAL STATEMENTS

PENNANTPARK FLOATING RATE CAPITAL LTD. AND SUBSIDIARY

CONSOLIDATED SCHEDULE OF INVESTMENTS (CONTINUED)

SEPTEMBER 30, 2011

D . D . .

			В	asis Poi	nt		
Issuer Name	Maturity	Industry	Current Coupon	Above Index	Par/ Shares	Cost	Fair Value (2)
Preferred Equity/Partnership Interests	0.1%5),(10)	·	•				
TrustHouse Services Holdings, LLC		Beverage, Food and Tobacco	12.50%		158	\$ 95,000	\$ 96,985
(TrustHouse Services Group, Inc.)							
Common Equity 0.0% ^{5),(10)}							
TrustHouse Services Holdings, LLC		Beverage, Food and Tobacco			8	5,000	5,000
(TrustHouse Services Group, Inc.)							
Total Investments in Non-Controlled, N	on-Affiliated Po	rtfolio Companies				114,829,621	110,724,241
Cash Equivalents 7.6%		•				6,987,450	6,987,450
Total Investments and Cash Equivalents	s 127.8%					\$ 121,817,071	\$ 117,711,691
Liabilities in Excess of Other Assets (27	7.8%)						(25,639,586)
Net Assets 100.0%							\$ 92,072,105

- (1) Represents floating rate instruments that accrue interest at a predetermined spread relative to an index, typically the applicable LIBOR or Prime and its coupon is subject to a LIBOR or Prime rate floor.
- (2) Valued based on our accounting policy (see Note 2).
- (3) The provisions of the 1940 Act classify investments based on the level of control that we maintain in a particular portfolio company. As defined in the 1940 Act, a company is deemed as non-controlled when we own less than 25% of a portfolio company s voting securities and controlled when we own 25% or more of a portfolio company s voting securities.
- (4) The provisions of the 1940 Act classify investments further based on the level of ownership that we maintain in a particular portfolio company. As defined in the 1940 Act, a company is deemed as non-affiliated when we own less than 5% of a portfolio company is voting securities and affiliated when we own 5% or more of a portfolio company is voting securities.
- (5) The securities are not pledged as collateral under the Credit Facility. All other securities are pledged as collateral under the Credit Facility.
- (6) Security is exempt from registration under Rule 144A promulgated under the Securities Act. The security may be resold in transactions that are exempt from registration, normally to qualified institutional buyers.
- (7) Non-U.S. company or principal place of business outside the United States.
- (8) Coupon is payable in cash and/or through payment-in-kind, or PIK.
- (9) Represents the purchase of a security with delayed settlement (unfunded investment). This security does not have a basis point spread above an index.
- (10) Non-income producing securities.
- (11) Coupon is not subject to a LIBOR or Prime rate floor.

SEE NOTES TO CONSOLIDATED FINANCIAL STATEMENTS

PENNANTPARK FLOATING RATE CAPITAL LTD. AND SUBSIDIARY

NOTES TO CONSOLIDATED FINANCIAL STATEMENTS

SEPTEMBER 30, 2012

1. ORGANIZATION

PennantPark Floating Rate Capital Ltd. was organized as a Maryland corporation in October 2010. We are a closed-end, externally managed, non-diversified investment company that has elected to be treated as a business development company, or BDC, under the 1940 Act.

Our investment objectives are to generate current income and capital appreciation. We seek to achieve our investment objective by investing primarily in Floating Rate Loans and other instruments made to U.S. middle-market private companies whose debt is rated below investment grade. Floating Rate Loans or variable-rate investments are loans that typically pay interest at variable rates, which are determined periodically, on the basis of a floating base lending rate such as LIBOR, plus a fixed spread over it. Under normal market conditions, we generally expect that at least 80% of the value of our Managed Assets, which means our net assets plus any borrowings for investment purposes, will be invested in Floating Rate Loans and other investments bearing a variable rate of interest, which may include, from time to time, variable rate derivative instruments. We generally expect that senior secured loans, or first lien loans, will represent at least 65% of our overall portfolio. We generally expect to invest up to 35% of our overall portfolio opportunistically in other types of investments, including second-lien, high yield, mezzanine and distressed debt securities and, to a lesser extent, equity investments.

In April 2011, we closed our initial public offering and our common stock trades on the NASDAQ Global Select Market under the symbol PFLT. Also in April 2011, we issued 6,700,000 shares of common stock, and in May 2011, the underwriters exercised their overallotment option and purchased an additional 150,000 shares of common stock, resulting in total gross proceeds of \$102.8 million. After deducting the underwriters discount, or the sales load, of \$5.1 million, we received net proceeds of \$97.7 million from our initial public offering. The underwriters agreed to reimburse, and have paid us, \$0.4 million of the estimated \$1.0 million of offering expenses. In March 2011, we sold 667 shares of common stock for \$10,000 (\$15.00 per share) to the Investment Adviser.

We entered into an investment management agreement, or the Investment Management Agreement, with the Investment Adviser, an external adviser that manages our day-to-day operations. We also entered into an administration agreement, or the Administration Agreement, with the Administrator, which provides the administrative services necessary for us to operate.

Funding I, our wholly owned subsidiary and a special purpose entity, was organized in Delaware as a limited liability company in May 2011. We formed Funding I, in order to establish our Credit Facility. The Investment Adviser serves as the collateral manager to Funding I and has irrevocably directed that all management fees owing with respect to such services are to be paid to us so long as the Investment Adviser remains the collateral manager. This arrangement does not increase our consolidated management fee. The five-year Credit Facility allows Funding I to borrow up to \$100.0 million at LIBOR plus 225 basis points during the revolving period. The Credit Facility is secured by all of the assets held by Funding I. See Note 10.

2. SIGNIFICANT ACCOUNTING POLICIES

The preparation of our Consolidated Financial Statements in conformity with U.S. generally accepted accounting principles, or GAAP, requires management to make estimates and assumptions that affect the reported amount of our assets and liabilities at the date of the Consolidated Financial Statements and the reported amounts of income and expenses during the reported period. Actual results could differ from these estimates. We have reclassified certain prior period amounts to conform to the current period presentation. We have eliminated all intercompany balances and transactions, if any. References to the Accounting Standards Codification, or ASC, serve as a single source of accounting literature. Subsequent events are evaluated and disclosed as appropriate for events occurring through the date the Consolidated Financial Statements are issued.

Our Consolidated Financial Statements are prepared in accordance with GAAP and pursuant to the requirements for reporting on Form 10-K/Q and Article 6 or 10 of Regulation S-X, as appropriate. In accordance with Article 6-09 of Regulation S-X, we have provided a Consolidated Statement of Changes in Net Assets in lieu of a Consolidated Statement of Changes in Stockholders Equity.

Our significant accounting policies consistently applied are as follows:

(a) Investment Valuations

Our board of directors generally uses market quotations to assess the value of our investments for which market quotations are readily available. We obtain these market values from independent pricing services or at bid prices obtained from at least two brokers/dealers, if available, or otherwise from a principal market maker or a primary market dealer. If the board of directors has a bona fide reason to believe any such market quote does not reflect the fair value of an investment, it may independently value such investments by using the valuation procedure that it uses with respect to assets for which market quotations are not readily available. Investments of sufficient credit quality purchased within 60 days of maturity are valued at cost plus accreted discount, or minus amortized premium, which approximates fair value.

F-13

PENNANTPARK FLOATING RATE CAPITAL LTD. AND SUBSIDIARY

NOTES TO CONSOLIDATED FINANCIAL STATEMENTS

SEPTEMBER 30, 2012

We expect that there may not be readily available market values for many of our investments which are or will be in our portfolio, and we value such investments at fair value as determined in good faith by or under the direction of our board of directors using a documented valuation policy, described in this Report, and a consistently applied valuation process. With respect to investments for which there is no readily available market value, the factors that the board of directors may take into account in pricing our investments at fair value include, as relevant, the nature and realizable value of any collateral, the portfolio company s ability to make payments and its earnings and discounted cash flow, the markets in which the portfolio company does business, comparison to publicly traded securities and other relevant factors. When an external event such as a purchase transaction, public offering or subsequent equity sale occurs, we consider the pricing indicated by the external event to corroborate or revise our valuation. Due to the inherent uncertainty of determining the fair value of investments that do not have a readily available market value, the price used in an actual transaction may be different than our valuation and the difference may be material. See Note 5.

With respect to investments for which market quotations are not readily available, or for which market quotations are deemed not reflective of the fair value, our board of directors undertakes a multi-step valuation process each quarter, as described below:

- (1) Our quarterly valuation process begins with each portfolio company or investment being initially valued by the investment professionals of our Investment Adviser responsible for the portfolio investment;
- (2) Preliminary valuation conclusions are then documented and discussed with the management of our Investment Adviser;
- (3) Our board of directors also engages independent valuation firms to conduct independent appraisals of our investments for which market quotations are not readily available or are readily available but deemed not reflective of the fair value of the investment. The independent valuation firms review management s preliminary valuations in light of their own independent assessment and also in light of any market quotations obtained from an independent pricing service, broker, dealer or market maker;
- (4) The audit committee of our board of directors reviews the preliminary valuations of our Investment Adviser and those of the independent valuation firms and responds and supplements the valuation recommendations of the independent valuation firms to reflect any comments; and
- (5) Our board of directors discusses these valuations and determines the fair value of each investment in our portfolio in good faith based on the input of our Investment Adviser, the respective independent valuation firms and the audit committee.

(b) Security Transactions, Revenue Recognition, and Realized/Unrealized Gains or Losses

Security transactions are recorded on a trade-date basis. We measure realized gains or losses by the difference between the net proceeds from the repayment or sale and the amortized cost basis of the investment, using the specific identification method, without regard to unrealized appreciation or depreciation previously recognized, but considering unamortized upfront fees and prepayment penalties. Net change in unrealized appreciation or depreciation reflects the change in our portfolio investments and Credit Facility values during the reporting period, including any reversal of previously recorded unrealized appreciation or depreciation, when gains or losses are realized.

We record interest income on an accrual basis to the extent that we expect to collect such amounts. For loans and debt investments with contractual PIK interest, which represents interest accrued and added to the loan balance that generally becomes due at maturity, we will generally not accrue PIK interest when the portfolio company valuation indicates that such PIK interest is not collectable. We do not accrue as a receivable interest on loans and debt investments if we have reason to doubt our ability to collect such interest. Loan origination fees, original issue discount, market discount or premium are capitalized and then accreted or amortized using the effective interest method as interest income. We record prepayment penalties on loans and debt investments as income. Dividend income, if any, is recognized on an accrual basis on the ex-dividend date to the extent that we expect to collect such amounts.

Loans are placed on non-accrual status when principal or interest payments are past due 30 days or more and/or if there is reasonable doubt that principal or interest will be collected. Accrued interest is generally reversed when a loan is placed on non-accrual status. Interest payments received on non-accrual loans may be recognized as income or applied to principal depending upon management s judgment. Non-accrual loans are restored to accrual status when past due principal

Edgar Filing: PennantPark Floating Rate Capital Ltd. - Form N-2

and interest is paid and, in management $\ s$ judgment, are likely to remain current.

F-14

PENNANTPARK FLOATING RATE CAPITAL LTD. AND SUBSIDIARY

NOTES TO CONSOLIDATED FINANCIAL STATEMENTS

SEPTEMBER 30, 2012

(c) Income Taxes

Since March 2011, PennantPark Floating Rate Capital Ltd. has complied with the requirements of Subchapter M of the Internal Revenue Code of 1986, as amended, or the Code, and has elected to be treated as a regulated investment company, or RIC. As a result, PennantPark Floating Rate Capital Ltd. accounts for income taxes using the asset liability method prescribed by ASC 740, Income Taxes. Under this method, income taxes are provided for amounts currently payable and for amounts deferred as tax assets and liabilities based on differences between the financial statement carrying amounts and the tax basis of existing assets and liabilities. Based upon our election to be subject to tax as a RIC, we do not anticipate paying any material level of federal income taxes in the future. We recognize in our Consolidated Financial Statements the effect of a tax position when it is more likely than not, based on the technical merits, that the position will be sustained upon examination. We did not have any uncertain tax positions that met the recognition or measurement criteria of ASC 740-10-25 nor did we have any unrecognized tax benefits as of the periods presented herein. Although we expect to file federal and state tax returns, our major tax jurisdiction is federal. Our tax return for our federal tax year 2011 remain subject to examination by the Internal Revenue Service.

Because federal income tax regulations differ from GAAP, distributions in accordance with tax regulations may differ from net investment income and realized gains recognized for financial reporting purposes. Differences may be permanent or temporary. Permanent differences are reclassified among capital accounts in the Consolidated Financial Statements to reflect their tax character. Temporary differences arise when certain items of income, expense, gain or loss are recognized at some time in the future.

(d) Dividends, Distributions, and Capital Transactions

Dividends and distributions to common stockholders are recorded on the ex-dividend date. The amount, if any, to be paid as a dividend or distribution is determined by the board of directors each month and is generally based upon the earnings estimated by management. Net realized capital gains, if any, are distributed at least annually.

Capital transactions, in connection with our dividend reinvestment plan or through offerings of our common stock, are recorded when issued and offering costs are charged as a reduction of capital upon issuance of our common stock.

(e) Consolidation

As permitted under Regulation S-X and the American Institute of Certified Public Accountants Audit and Accounting Guide for Investment Companies, PennantPark Floating Rate Capital Ltd. will generally not consolidate its investment in a company other than an investment company subsidiary or a controlled operating company whose business consists of providing services to us. Accordingly, we have consolidated the results of Funding I in our Consolidated Financial Statements.

(f) Asset Transfers and Servicing

Asset transfers that do not meet ASC 860, Transfers and Servicing, requirements for sale accounting treatment are reflected in the Consolidated Statement of Assets and Liabilities as investments. The creditors of Funding I have received a security interest in any its assets and are not intended to be available to the creditors of PennantPark Floating Rate Capital Ltd. (or any affiliate of the Company).

3. AGREEMENTS

The Investment Management Agreement with the Investment Adviser was approved by our board of directors, including a majority of our independent directors, in March 2011. Under this agreement the Investment Adviser, subject to the overall supervision of our board of directors, manages the day-to-day operations of and provides investment advisory services to us. The Investment Adviser serves as the collateral manager to Funding I and has irrevocably directed that all management fees owing with respect to such services are to be paid to the Company so long as the Investment Adviser remains the collateral manager. This arrangement does not increase our consolidated management fee. For providing these services, the Investment Adviser receives a fee from us consisting of two components a base management fee and an incentive fee.

Table of Contents 198

F-15

PENNANTPARK FLOATING RATE CAPITAL LTD. AND SUBSIDIARY

NOTES TO CONSOLIDATED FINANCIAL STATEMENTS

SEPTEMBER 30, 2012

The base management fee is calculated at an annual rate of 1.00% of our gross assets (net of U.S. Treasury Bills, temporary draws under any Credit Facility, repurchase agreements or other balance sheet transactions undertaken at the end of a fiscal quarter for purposes of preserving investment flexibility for the next quarter, or average adjusted gross assets, if any) and is payable quarterly in arrears. The base management fee is calculated based on the average value of our average adjusted gross total assets at the end of the two most recently completed calendar quarters, and appropriately adjusted for any share issuances or repurchases during the current calendar quarter. For example, if we sold shares on the 45th day of a quarter and did not use the proceeds from the sale to repay outstanding indebtedness, our gross assets for such quarter would give effect to the net proceeds of the issuance for only 45 days of the quarter during which the additional shares were outstanding. Base management fees for any partial month or quarter are appropriately pro-rated. For the fiscal year ended September 30, 2012, and for the period March 4, 2011 (commencement of operations) to September 30, 2011, the Investment Adviser earned base management fees of \$1.5 million and \$0.4 million, respectively, from us.

The incentive fee has two parts, as follows:

One part is calculated and payable quarterly in arrears based on our Pre-Incentive Fee Net Investment Income for the immediately preceding calendar quarter. For this purpose, Pre-Incentive Fee Net Investment Income means interest income, dividend income and any other income, including any other fees, other than fees for providing managerial assistance, such as commitment, origination, structuring, diligence and consulting fees or other fees received from portfolio companies accrued during the calendar quarter, minus our operating expenses for the quarter (including the base management fee, any expenses payable under the Administration Agreement, and any interest expense and distribution paid on any issued and outstanding preferred stock, but excluding the incentive fee). Pre-Incentive Fee Net Investment Income includes, in the case of investments with a deferred interest feature (such as original issue discount, debt instruments with PIK interest and zero coupon securities), accrued income not yet received in cash. Pre-Incentive Fee Net Investment Income does not include any realized capital gains, computed net of all realized capital losses or unrealized capital appreciation or depreciation. Pre-Incentive Fee Net Investment Income, expressed as a percentage on the value of our net assets at the end of the immediately preceding calendar quarter, is compared to the hurdle rate of 1.75% per quarter (7.00%) annualized). We pay the Investment Adviser an incentive fee with respect to our Pre-Incentive Fee Net Investment Income in each calendar quarter as follows: (1) no incentive fee in any calendar quarter in which our Pre-Incentive Fee Net Investment Income does not exceed the hurdle rate of 1.75%, (2) 50% of our Pre-Incentive Fee Net Investment Income with respect to that portion of such Pre-Incentive Fee Net Investment Income, if any, that exceeds the hurdle rate but is less than 2.9167% in any calendar quarter (11.67% annualized), and (3) 20% of the amount of our Pre-Incentive Fee Net Investment Income, if any, that exceeds 2.9167% in any calendar quarter. These calculations are pro-rated for any share issuances or repurchases during the relevant quarter. The performance based incentive fee on net investment income due to our Investment Adviser as calculated under the Investment Management Agreement (as described above) for the year ended September 30, 2012 resulted in an accrual of \$0.3 million. For the period March 4, 2011 (commencement of operations) to September 30, 2011, the Investment Adviser earned no performance based incentive fee on net investment income from us.

The second part of the incentive fee is determined and payable in arrears as of the end of each calendar year (or upon termination of the Investment Management Agreement, as of the termination date) and equals 20% of our realized capital gains, if any, on a cumulative basis from commencement of operations through the end of each calendar year, computed net of all realized capital losses and unrealized capital depreciation on a cumulative basis, less the aggregate amount of any previously paid capital gain incentive fees, from our inception. The performance-based incentive fee on capital gains due to our Investment Adviser as calculated under the Investment Management Agreement (as described above) for the year ended September 30, 2012, and for the period March 4, 2011 (commencement of operations) to September 30, 2011, resulted in no accruals.

Under U.S. generally accepted accounting principles, or GAAP, we are required to accrue a capital gains incentive fee based upon net realized capital gains and net unrealized capital appreciation on investments held at the end of each period. In calculating the capital gains incentive fee accrual we considered the cumulative aggregate unrealized capital appreciation in the calculation, as a capital gains incentive fee would be payable if such unrealized capital appreciation were realized, even though such unrealized capital appreciation is not permitted to be considered in calculating the fee actually payable under the Investment Management Agreement. This accrual is calculated using the aggregate cumulative realized capital gains and losses and cumulative unrealized capital appreciation or depreciation. If such amount is positive at the end of a period, then we record a capital gains incentive fee equal to 20.0% of such amount, less the aggregate amount of actual capital gains related incentive fees paid in all prior years. If such amount is negative, then there is no accrual for such year. There can be no assurance that such unrealized capital appreciation will be realized in the future. The performance based incentive fee on our unrealized and realized capital gains due to our Investment Adviser for the year ended September 30, 2012 resulted in an accrual of \$0.3 million. For the period March 4, 2011 (commencement of operations) to September 30, 2011, our unrealized capital gains did not exceed our cumulative realized and unrealized losses and resulted in no accrual under GAAP.

F-16

PENNANTPARK FLOATING RATE CAPITAL LTD. AND SUBSIDIARY

NOTES TO CONSOLIDATED FINANCIAL STATEMENTS

SEPTEMBER 30, 2012

We entered into the Administration Agreement with the Administrator which was approved by our board of directors, including a majority of the independent directors, in March 2011. Under this agreement, the Administrator provides administration services and office facilities to us. For providing these services, facilities and personnel, we have agreed to reimburse the Administrator for our allocable portion of overhead and other expenses incurred by the Administrator in performing its obligations under our Administration Agreement, including rent and our allocable portion of the costs of compensation and related expenses of our Chief Compliance Officer, Chief Financial Officer and their respective staffs. The Administrator also offers, on our behalf, managerial assistance to portfolio companies to which we are required to offer such assistance. Reimbursement for certain of these costs is included in administrative services expenses in the Consolidated Statement of Operations. For the year ended September 30, 2012, the Investment Adviser and Administrator, collectively, were reimbursed approximately \$0.2 million, from us, including expenses incurred by the Investment Adviser on behalf of the Administrator, for the services described above. For the period March 4, 2011 (commencement of operations) to September 30, 2011, the Investment Adviser and Administrator, collectively, were reimbursed approximately \$0.1 million from us, including expenses it incurred on behalf of the Administrator, for services described above.

In connection with our initial public offering, the Investment Adviser paid to the underwriters 2% of the sales load, or \$2.1 million in the aggregate, with respect to the offering of shares of our common stock. We (and indirectly our stockholders) will be obligated to repay this amount (a) if during any four consecutive calendar quarter-periods ending on or after April 13, 2012 our Pre-Incentive Fee Net Investment Income equals or exceeds 1.75% (7.0% annualized) of our net assets at the beginning of such period (as adjusted for any issuances or repurchases of shares of our common stock) or (b) upon our liquidation. If one or more of these events does not occur on or before April 7, 2014, we will not be obligated to repay this amount. We will repay such amount to the Investment Adviser in cash, and the Investment Adviser has agreed to use such payment to purchase shares of our common stock in the secondary market. In connection with the sales load paid by the Investment Adviser more fully described above and based on actual returns as of September 30, 2012, as well as the likelihood of future activity that may generate additional returns, management determined that the 7.0% return on Pre-Incentive Fee Net Investment Income for four consecutive calendar quarter periods was probable. Accordingly, we recorded a liability for this \$2.1 million of accrued sales load charges. Management continues to assess performance to determine whether the 7.0% return on Pre-Incentive Fee Net Investment Income will continue to be probable.

4. INVESTMENTS

Purchases of long-term investments, including PIK, for the year ended September 30, 2012 totaled \$128.8 million. Sales and repayments of long-term investments for the year ended September 30, 2012 totaled \$71.5 million. Purchases of long-term investments, including PIK, for the period March 4, 2011 (commencement of operations) to September 30, 2011, totaled \$147.5 million. Sales and repayments for the same period totaled \$33.2 million.

Investments and cash equivalents consisted of the following:

	Septemb	er 30, 2	012	Septem	ber 30, 2	011
Investment Classification	Cost		Fair Value	Cost		Fair Value
First lien	\$ 150,258,038	\$	150,209,747	\$ 94,975,314	\$	91,363,126
Second lien	11,608,643		12,025,500	12,379,445		12,255,000
Subordinated debt / corporate notes	9,194,181		8,296,719	7,374,862		7,004,130
Preferred and common equity	517,147		1,302,434	100,000		101,985
Total investments	171,578,009		171,834,400	114,829,621		110,724,241
Cash equivalents	3,845,803		3,845,803	6,987,450		6,987,450
Total investments and cash equivalents	\$ 175,423,812	\$	175,680,203	\$ 121,817,071	\$	117,711,691

PENNANTPARK FLOATING RATE CAPITAL LTD. AND SUBSIDIARY

NOTES TO CONSOLIDATED FINANCIAL STATEMENTS

SEPTEMBER 30, 2012

The table below describes investments by industry classification and enumerates the percentage, by fair value, of the total portfolio assets (excluding cash equivalents) in such industries as of September 30:

Industry Classification	2012	2011
High Tech Industries	11%	4%
Business Services	10	10
Healthcare and Pharmaceuticals	8	10
Hotel, Gaming and Leisure	8	9
Beverage, Food and Tobacco	6	7
Chemicals, Plastics and Rubber	6	5
Consumer Goods: Non-Durable	6	4
Media: Diversified and Production	6	8
Media: Advertising, Printing and Publishing	5	10
Telecommunications	5	5
Consumer Goods: Durable	4	8
Consumer Services	3	2
Aerospace and Defense	2	3
Automotive	2	4
Construction and Building	2	
Containers, Packaging and Glass	2	3
Environmental Industries	2	2
Media: Broadcasting and Subscription	2	
Metals and Mining	2	
Retail	2	
Wholesale	2	
Energy: Oil and Gas		2
All Other	4	4
Total	100%	100%

PENNANTPARK FLOATING RATE CAPITAL LTD. AND SUBSIDIARY

NOTES TO CONSOLIDATED FINANCIAL STATEMENTS

SEPTEMBER 30, 2012

5. FAIR VALUE OF FINANCIAL INSTRUMENTS

Fair value, as defined under ASC 820, is the price that we would receive upon selling an investment or pay to transfer a liability in an orderly transaction to a market participant in the principal or most advantageous market for the investment or liability. ASC 820 emphasizes that valuation techniques maximize the use of observable market inputs and minimize the use of unobservable inputs. Inputs refer broadly to the assumptions that market participants would use in pricing an asset or liability, including assumptions about risk. Inputs may be observable or unobservable. Observable inputs reflect the assumptions market participants would use in pricing an asset or liability based on market data obtained from sources independent of us. Unobservable inputs reflect the assumptions market participants would use in pricing an asset or liability based on the best information available to us on the reporting period date.

ASC 820 classifies the inputs used to measure these fair values into the following hierarchies:

- Level 1: Inputs that are quoted prices (unadjusted) in active markets for identical assets or liabilities, accessible by us at the measurement date.
- Level 2: Inputs that are quoted prices for similar assets or liabilities in active markets, or that are quoted prices for identical or similar assets or liabilities in markets that are not active and inputs that are observable for the asset or liability, either directly or indirectly, for substantially the full term, if applicable, of the financial instrument.
- Level 3: Inputs that are unobservable for an asset or liability because they are based on our own assumptions about how market participants would price the asset or liability.

A financial instrument s categorization within the valuation hierarchy is based upon the lowest level of input that is significant to the fair value measurement. Generally, most of our investments and our Credit Facility are classified as Level 3. Due to the inherent uncertainty of determining the fair value of investments that do not have a readily available market value, the price used in an actual transaction may be different than our valuation and those differences may be material.

The inputs into the determination of fair value may require significant management judgment or estimation. Even if observable market data is available, such information may be the result of consensus pricing information or broker quotes which include a disclaimer that the broker would not be held to such a price in an actual transaction. The non-binding nature of consensus pricing and/or quotes accompanied by disclaimer would result in classification as Level 3 information, assuming no additional corroborating evidence was available. Corroborating evidence that would result in classifying these non-binding broker/dealer bids as a Level 2 asset includes observable market-based transactions for the same or similar assets or other relevant observable market based inputs that may be used in pricing an asset.

Our investments are generally structured as Floating Rate Loans, mainly senior secured loans, but also may include second lien, high yield, mezzanine and distressed debt securities and equity investments. The transaction price, excluding transaction costs, is typically the best estimate of fair value at inception. When evidence supports a subsequent change to the carrying value from the original transaction price, adjustments are made to reflect the expected exit values. Ongoing reviews by our Investment Adviser and independent valuation firms are based on an assessment of each underlying investment, incorporating valuations that consider the evaluation of financing and sale transactions with third parties, expected cash flows and market-based information including comparable transactions, performance multiples and yields, among other factors. These non-public investments using unobservable inputs are included in Level 3 of the fair value hierarchy.

A review of fair value hierarchy classifications is conducted on a quarterly basis. Changes in our ability to observe valuation inputs may result in a reclassification for certain financial assets or liabilities. Reclassifications impacting Level 3 of the fair value hierarchy are reported as transfers in or out of the Level 3 category as of the end of the quarter in which the reclassifications occur. During the fiscal year ended September 30, 2012 and the period March 4, 2011 (commencement of operations) to September 30, 2011, our ability to observe valuation inputs has resulted in no reclassification of assets amongst Levels 1, 2 and 3.

In addition to using the above inputs in cash equivalents, investments and our Credit Facility valuations, we employ the valuation policy approved by our board of directors that is consistent with ASC 820. Consistent with our valuation policy, we evaluate the source of inputs, including any markets in which our investments are trading, in determining fair value. See Note 2.

In May 2011, the FASB issued Accounting Standards Update No. 2011-04, Fair Value Measurement: Amendments to Achieve Common Fair Value Measurement and Disclosure Requirements in U.S. GAAP and IFRS . ASU 2011-04 was effective for interim and annual periods after December 15, 2011. The Company adopted ASU 2011-04 on December 31, 2011. In accordance with ASU 2011-04 and as outlined in the table below, our Level 3 investments using a market

Edgar Filing: PennantPark Floating Rate Capital Ltd. - Form N-2

approach valuation technique are valued using the average of the bids from brokers or dealers. The bids include a disclaimer, have no corroborating evidence and may be the result of consensus pricing. We do not adjust the bids.

F-19

PENNANTPARK FLOATING RATE CAPITAL LTD. AND SUBSIDIARY

NOTES TO CONSOLIDATED FINANCIAL STATEMENTS

SEPTEMBER 30, 2012

The remainder of our portfolio, including our long-term Credit Facility, is classified and was valued using a market comparable or an enterprise market value technique. With respect to investments for which there is no readily available market value, the factors that the board of directors may take into account in pricing our investments at fair value include, as relevant, the nature and realizable value of any collateral, the portfolio company is ability to make payments, its earnings and discounted cash flow, the markets in which the portfolio company does business, comparison to publicly traded securities and other relevant factors. When an external event such as a purchase transaction, public offering or subsequent equity sale occurs, the pricing indicated by the external event is used to corroborate the valuation. When using earnings multiples to value a portfolio company, the multiple used requires the use of judgment and estimates in determining how a market participant would price such an asset. Generally, the sensitivity of unobservable inputs or combination of inputs such as industry comparable companies, market outlook, consistency, discount rates and reliability of earnings and prospects for growth, or lack thereof, affects the multiple used in pricing an investment. As a result, any change in any one of those factors may have a significant impact on the valuation of an investment.

Asset Category	Value as of aber 30, 2012	Valuation Technique	Unobservable Input	Range of Input (Weighted Average)
First lien, second lien, subordinated debt/corporate notes	\$ 155,983,312	Market Comparable	Broker/Dealer bid quotes	1 - 6
First lien, second lien, subordinated debt/corporate notes	\$ 11,760,650	Market Comparable	Market Yield	7.3% -15.3% (11.9%)
Preferred and common equity	\$ 1,302,438	Enterprise Market Value	EBITDA multiple	6.5x 8.5x (6.8x)
Total Level 3 investments	169,046,400			
Long-Term Credit Facility	\$ 75,122,500	Market Comparable	Discount rate	3.1%

Our cash equivalents, investments and our long-term Credit Facility were categorized as follows in the fair value hierarchy for ASC 820 purposes.

	Fair Value Measurements at September 30, 2012					
Description		Fair Value	Level 1	Level 2		Level 3
First lien	\$	150,209,747	\$	\$	\$	150,209,747
Second lien		12,025,500				12,025,500
Subordinated debt/corporate notes		8,296,719		2,788,000		5,508,719
Preferred and common equity		1,302,434				1,302,434
Total investments		171,834,400		2,788,000		169,046,400
Cash equivalents		3,845,803	3,845,803			
-						
Total investments and cash equivalents		175,680,203	3,845,803	2,788,000		169,046,400
Long-Term Credit Facility	\$	75,122,500	\$	\$	\$	75,122,500

	Fair Value Measurements at September 30, 2011						
Description	Fair Value	Level 1		Level 2		Level 3	
First lien	\$ 91,363,126	\$	\$	2,033,747	\$	89,329,379	
Second lien	12,255,000					12,255,000	
Subordinated debt/corporate notes	7,004,130			1,155,000		5,849,130	
Preferred and common equity	101,985					101,985	

Edgar Filing: PennantPark Floating Rate Capital Ltd. - Form N-2

Total investments	110,724,241		3,188,747	107,535,494
Cash equivalents	6,987,450	6,987,450		
Total investments and cash equivalents	117,711,691	6,987,450	3,188,747	107,535,494
Long-Term Credit Facility	\$ 24,650,000	\$	\$	\$ 24,650,000

F-20

PENNANTPARK FLOATING RATE CAPITAL LTD. AND SUBSIDIARY

NOTES TO CONSOLIDATED FINANCIAL STATEMENTS

SEPTEMBER 30, 2012

The following tables show a reconciliation of the beginning and ending balances for fair valued investments measured using significant unobservable inputs (Level 3):

	Year Ended September 30, 2012 Second lien, subordinated debt					
Description		First Lien	and	d equity investments ⁽¹⁾		Totals
Beginning Balance, September 30, 2011	\$	89,329,379	\$	18,206,115	\$	107,535,494
Realized gains		630,647		278,832		909,479
Unrealized appreciation		3,543,311		1,422,002		4,965,313
Purchases, PIK and net discount accretion		114,967,516		7,945,929		122,913,445
Sales / repayments / exchanges		(58,261,106)		(9,016,225)		(67,277,331)
Transfers in and/or out of Level 3						
Ending Balance, September 30, 2012	\$	150,209,747	\$	18,836,653	\$	169,046,400
Net change in unrealized appreciation for the year ended September 30, 2012 reported within the net change in unrealized appreciation on investments in our Consolidated Statement of Operations attributable to our Level 3 assets still held at the reporting date.	\$	4,140,166	\$	1,424,404	\$	5,564,570

	For the period March 4, 2011 (commencement of operat September 30, 2011 Second lien, subordinated debt				perations) to	
Description		First Lien	and equi	ity investments		Totals
Beginning Balance, March 4, 2011	\$		\$		\$	
Realized gains		218,684		93,319		312,003
Unrealized appreciation		(3,591,606)		(123,301)		(3,714,907)
Purchases, PIK and net discount accretion		121,246,206		22,766,732		144,012,938
Sales / repayments		(28,543,905)		(4,530,635)		(33,074,540)
Transfers in and/or out of Level 3						
Ending Balance, September 30, 2011	\$	89,329,379	\$	18,206,115	\$	107,535,494
Net change in unrealized appreciation (depreciation) for the period reported within the net change in unrealized depreciation on investments in our Consolidated Statement of Operations attributable to our Level 3 assets still held at the reporting date.	\$	(3,591,606)	\$	(123,301)	\$	(3,714,907)

The following table shows a reconciliation of the beginning and ending balances for fair valued liabilities measured using significant unobservable inputs (Level 3):

Carrying / Fair Value

Edgar Filing: PennantPark Floating Rate Capital Ltd. - Form N-2

	v	ear Ended	•	For eriod March 4, 2011 ommencement of operations) to
	_	mber 30, 2012	Se	ptember 30, 2011
Long-Term Credit Facility	Î			•
Beginning Balance, September 30, 2011 (cost \$24,650,000)	\$	24,650,000	\$	
Total unrealized depreciation included in earnings		(377,500)		
Borrowings		97,650,000		29,000,000
Repayments		(46,800,000)		(4,350,000)
Transfers in and/or out of Level 3				
Ending Balance, September 30, 2012 (cost \$75,500,000 and \$24,650,000, respectively)	\$	75,122,500	\$	24,650,000

We adopted ASC 825-10, which provides companies with an option to report selected financial assets and liabilities at fair value, and made an irrevocable election to apply ASC 825-10 to our long-term Credit Facility. We elected to use the fair value option for our Credit Facility to align the measurement attributes of both our assets and liabilities while mitigating volatility in earnings from using different

PENNANTPARK FLOATING RATE CAPITAL LTD. AND SUBSIDIARY

NOTES TO CONSOLIDATED FINANCIAL STATEMENTS

SEPTEMBER 30, 2012

measurement attributes. Due to that election and in accordance with GAAP, we incurred and expensed \$0.3 million relating to amendment fees on the Credit Facility. ASC 825-10 establishes presentation and disclosure requirements designed to facilitate comparisons between companies that choose different measurement attributes for similar types of assets and liabilities and to more easily understand the effect on earnings of a company s choice to use fair value. ASC 825-10 also requires entities to display the fair value of the selected assets and liabilities on the face of the Consolidated Statement of Assets and Liabilities and changes in fair value of the Credit Facility are reported in our Consolidated Statement of Operations. For the year ended September 30, 2012 and for the period March 4, 2011 (commencement of operations to September 30, 2011), the Credit Facility had a net change in unrealized appreciation of approximately \$0.4 million and zero, respectively. As of September 30, 2012 and 2011, the Credit Facility had unrealized appreciation of \$0.4 million and zero, respectively. We use a nationally recognized independent valuation service to measure the fair value of the Credit Facility in a manner consistent with the valuation process that the board of directors uses to value investments.

6. CHANGE IN NET ASSETS FROM OPERATIONS PER COMMON SHARE

The following information sets forth the computation of basic and diluted per share net increase (decrease) in net assets resulting from operations.

Class and Year	_	ear Ended ember 30, 2012	(comm	the period March 4, 2011 encement of operations) to September 30, 2011 *
Numerator for net increase (decrease) in net assets resulting from operations	\$	11,960,878	\$	(3,473,253)
Denominator for basic and diluted weighted average shares		6,850,667		6,826,105
Basic and diluted net increase (decrease) in net assets per share resulting from				
operations	\$	1.75	\$	(0.51)

^{*} Weighted average shares is based on the initial public offering issuance date of April 13, 2011.

7. CASH EQUIVALENTS

Cash equivalents represent cash pending investment in longer-term portfolio holdings. Our portfolio may consist of temporary investments in U.S. Treasury Bills (of varying maturities), repurchase agreements, money market funds or repurchase agreement-like treasury securities. These temporary investments with original maturities of 90 days or less are deemed cash equivalents and are included in the Consolidated Schedule of Investments. At the end of each fiscal quarter, we may take proactive steps to preserve investment flexibility for the next quarter by investing in cash equivalents, which is dependent upon the composition of our total assets at quarter end. We may accomplish this in several ways, including purchasing U.S. Treasury Bills and closing out positions on a net cash basis after quarter-end, temporarily drawing down on the Credit Facility, or utilizing repurchase agreements or other balance sheet transactions as are deemed appropriate for this purpose. These amounts are excluded from adjusted gross assets for purposes of computing the Investment Adviser s management fee. U.S. Treasury Bills with maturities greater than 60 days from the time of purchase are valued consistent with our valuation policy. As of September 30, 2012 and 2011, cash equivalents consisted of \$3.8 million and \$7.0 million, respectively, including amounts in money market funds.

PENNANTPARK FLOATING RATE CAPITAL LTD. AND SUBSIDIARY

NOTES TO CONSOLIDATED FINANCIAL STATEMENTS

SEPTEMBER 30, 2012

8. TAXES AND DISTRIBUTIONS

Dividends from net investment income and distributions from net realized capital gains are determined in accordance with U.S. federal tax regulations, which may materially differ from amounts determined in accordance with GAAP. These book-to-tax differences are either temporary or permanent in nature. To the extent these differences are permanent, they are reclassified to undistributed net investment income, accumulated net realized loss or paid-in-capital, as appropriate in the period that the difference arises.

As of September 30, 2012 and 2011, the cost of investments for federal income tax purposes was \$171.6 million and \$114.8 million, respectively, resulting in a gross unrealized appreciation of \$3.6 million and \$0.1 million, respectively, and depreciation of \$3.3 million and \$4.2 million, respectively.

The following permanent differences were reclassified for tax purposes for the year ended September 30, 2012 and there were no reclassifications for the period March 4, 2011 (commencement of operations) to September 30, 2011:

	Year	Ended
	Septemb	er 30, 2012
Decrease in paid-in capital	\$	(3,952)
Increase in undistributed net investment income		
	\$	3,952

The following reconciles net increase in net assets resulting from operations to taxable income:

	Year Ended September 30, 2012	March 4, 2011 (commencement of operations) to September 30, 2011
Net increase in net assets resulting from operations	\$ 11,960,878	\$ (3,473,253)
Net change in unrealized (depreciation) appreciation on		
investments and Credit Facility transactions not taxable	(4,739,272)	4,105,380
Other temporary book-to-tax differences	307,975	1,297,741
Other non deductible expenses	42,027	
Taxable net income before deductions for distribution	\$ 7,571,608	\$ 1,929,868

The components of accumulated surplus (deficit) on book basis and a reconciliation to accumulated surplus (deficit) on a tax basis are as follows:

	As of S	eptember 30, 2012	As of September 30, 2011
Undistributed ordinary income	\$	2,139,738	\$ 696,748
Dividends payable and other temporary differences		(2,228,826)	(1,777,288)
Net unrealized appreciation (depreciation) of investments and			
credit facility		633,891	(4,105,380)
•			
Total accumulated surplus (deficit)	\$	544,803	\$ (5,185,920)

In accordance with Section 19(a) under the 1940 Act, \$103,884 of the Company s distributions paid to stockholders during the fiscal year ended September 30, 2012 represent a distribution of long-term realized capital gains. The tax characteristics of dividends accrued are as follows:

Edgar Filing: PennantPark Floating Rate Capital Ltd. - Form N-2

	ear Ended Ember 30, 2012	March 4, 2011 (commencement of operations) to September 30, 2011				
Ordinary income	\$ 6,130,222	\$	1,712,667			
Long-Term capital gain	103,884					
Total distributions	\$ 6,234,106	\$	1,712,667			
Total distributions per share	\$ 0.91	\$	0.25			

PENNANTPARK FLOATING RATE CAPITAL LTD. AND SUBSIDIARY

NOTES TO CONSOLIDATED FINANCIAL STATEMENTS

SEPTEMBER 30, 2012

9. FINANCIAL HIGHLIGHTS

Our net assets and net asset value per share on September 30, 2012 and 2011 were \$95.7 million and \$13.98 per share and \$92.1 million and \$13.44 per share, respectively. Below are the financial highlights:

			For the period from March 04, 2011 (commencement of operations)				
	_	Year Ended		to			
	Septe	ember 30, 2012	Sep	otember 30, 2011			
Per Share Data ⁽¹⁾ :							
Net asset value, beginning of period	\$	13.44	\$				
Net investment income		0.92		0.05			
Net change in realized and unrealized gain (loss)		0.83		(0.56)			
Net increase (decrease) in net assets resulting from operations		1.75		(0.51)			
Dividends to stockholders ⁽²⁾		(0.91)		(0.25)			
Initial issuance of common stock				15.00			
Offering costs		(0.30)		(0.80)			
Net asset value, end of period	\$	13.98	\$	13.44			
Per share market value, end of period	\$	12.67	\$	10.55			
Total return*(3)		29.43%		(28.13)%			
Shares outstanding at end of period Ratios / Supplemental Data*:		6,850,667		6,850,667			
Ratio of operating expenses to average net assets ⁽⁴⁾		4.20%		1.16%			
Ratio of Credit Facility related interest and expenses to average							
net assets		1.89%		1.61%			
Ratio of total expenses to average net assets		6.09%		2.77%			
Ratio of net investment income to average net assets		6.64%		0.34%			
Net assets at end of period	\$	95,743,877	\$	92,072,105			
Average debt outstanding	\$	46,133,607	\$	7,550,877			
Average debt per share	\$	6.73	\$	1.11			
Portfolio turnover ratio		50.80%		37.53%			

^{*} Not annualized for period less than a year.

10. CREDIT FACILITY

In May 2012, Funding I amended and restated its Credit Facility with affiliates of SunTrust Bank, or the Lender, to extend the maturity date to May 2017 and reinvestment period to May 2015 while increasing our investment flexibility under the Credit Facility. The Credit Facility allows Funding I to borrow up to \$100.0 million and contains an accordion feature whereby the Credit Facility can be expanded to \$600.0 million, subject to satisfaction of certain conditions and the regulatory restrictions that the 1940 Act imposes on us as a BDC. As of September 30, 2012 and September 30, 2011, Funding I had \$75.5 million and \$24.7

⁽¹⁾ Based on the weighted average shares outstanding for the period except for net asset value.

⁽²⁾ Determined based on taxable income calculated in accordance with income tax regulations, which may differ from amounts determined under GAAP.

⁽³⁾ Based on the change in market price per share during the period and takes into account dividends and distributions, if any, reinvested in accordance with our dividend reinvestment plan.

⁽⁴⁾ Operating expenses exclude Credit Facility related costs.

Edgar Filing: PennantPark Floating Rate Capital Ltd. - Form N-2

million of outstanding borrowings under the Credit Facility, and carried an interest rate of 2.47% and 2.53%, in each case excluding the 0.375% and 0.500% undrawn commitment fee, respectively.

During the three years beginning in May 2012, or the revolving period, the Credit Facility bears interest at LIBOR plus 225 basis points and, after the revolving period, the rate sets to LIBOR plus 425 basis points for the remaining two years, maturing in May 2017. The Credit Facility is secured by all of the assets of Funding I. Both PennantPark Floating Rate Capital Ltd. and Funding I have made customary representations and warranties and are required to comply with various covenants, reporting requirements and other customary requirements for similar credit facilities.

The Credit Facility, as amended, contains covenants including but not limited to restrictions of loan size, industry requirements, average life of loans, geographic and individual portfolio concentrations, minimum portfolio yield and loan payment frequency. Additionally,

F-24

PENNANTPARK FLOATING RATE CAPITAL LTD. AND SUBSIDIARY

NOTES TO CONSOLIDATED FINANCIAL STATEMENTS

SEPTEMBER 30, 2012

the Credit Facility requires the maintenance of a minimum equity investment in Funding I and income ratio as well as restrictions on certain payments and issuance of debt. For instance, we must maintain at least \$25 million in equity and must maintain an interest coverage ratio of at least 125%. The Credit Facility compliance reporting is prepared on a basis of accounting other than GAAP (for example, fair value, as defined under ASC 820, is not permitted to be used for assets or liabilities for such compliance reporting).

We own 100% of the equity interest in Funding I and will treat the indebtedness of Funding I as our leverage. In accordance with the 1940 Act, with certain limited exceptions, we are only allowed to borrow amounts such that we are in compliance with our asset coverage ratio after such borrowing. Our Investment Adviser serves as collateral manager to Funding I under the Credit Facility. As of September 30, 2012 and 2011, our asset coverage ratios were 227% and 474%, respectively.

Our interest in Funding I (other than the management fees) is subordinate in priority of payment to every other obligation of Funding I, and is subject to certain payment restrictions set forth in the Credit Facility. We may receive cash distributions on our equity interests in Funding I only after it has made (1) all required cash interest and, if applicable, principal payments to the Lender, (2) required administrative expenses and (3) claims of other unsecured creditors of Funding I. The Investment Adviser has irrevocably directed that all management fees owing with respect to such services are to be paid to the Company so long as the Investment Adviser remains the collateral manager.

11. COMMITMENTS AND CONTINGENCIES

From time to time, PennantPark Floating Rate Capital Ltd., the Investment Adviser or the Administrator may be a party to legal proceedings in the ordinary course of business, including proceedings relating to the enforcement of our rights under contracts with our portfolio companies. While the outcome of these legal proceedings cannot be predicted with certainty, we do not expect that these proceedings will have a material effect upon our financial condition or results of operations. Unfunded debt investments described in the Consolidated Statement of Assets and Liabilities represent unfunded delayed draws on investments in first lien secured debt and subordinated debt investments.

F-25

Report of Independent Registered Public Accounting Firm

The Board of Directors and Stockholders

PennantPark Floating Rate Capital Ltd. and its Subsidiary:

We have reviewed the accompanying consolidated statements of assets and liabilities of PennantPark Floating Rate Capital Ltd. and its Subsidiary (the Company), including the consolidated schedule of investments, as of June 30, 2013 and the consolidated statement of operations for the three and nine months ended June 30, 2013 and 2012, changes in net assets, and cash flows for the nine months ended June 30, 2013 and 2012. These consolidated financial statements are the responsibility of the Company s management.

We conducted our review in accordance with the standards of the Public Company Accounting Oversight Board (United States). A review of interim financial information consists principally of applying analytical procedures and making inquiries of persons responsible for financial and accounting matters. It is substantially less in scope than an audit conducted in accordance with the standards of the Public Company Accounting Oversight Board (United States), the objective of which is the expression of an opinion regarding the consolidated financial statements taken as a whole. Accordingly, we do not express such an opinion.

Based on our review, we are not aware of any material modifications that should be made to the consolidated financial statements referred to above for them to be in conformity with U.S. generally accepted accounting principles.

We have previously audited, in accordance with the standards of the Public Company Accounting Oversight Board (United States), the consolidated statement of assets and liabilities of PennantPark Floating Rate Capital Ltd. and its Subsidiary, including the consolidated schedule of investments, as of September 30, 2012 and the related consolidated statements of operations, changes in net assets, and cash flows for the year then ended (not presented herein); and in our report dated November 14, 2012, we expressed an unqualified opinion on those consolidated financial statements.

New York, New York

August 8, 2013

F-26

PENNANTPARK FLOATING RATE CAPITAL LTD. AND SUBSIDIARY

CONSOLIDATED STATEMENTS OF ASSETS AND LIABILITIES

	June 30, 2013 (unaudited)	September 30, 2012	
Assets			
Investments at fair value			
Non-controlled, non-affiliated investments, at fair value			
(cost \$253,491,463 and \$171,578,009, respectively)	\$ 250,514,412	\$	171,834,400
Cash equivalents (See Note 7)	6,936,175		3,845,803
Interest receivable	1,167,081		1,388,867
Receivable for investments sold	4,234,177		986,278
Prepaid expenses and other assets	397,108		311,313
Total assets	263,248,953		178,366,661
Liabilities			
Distributions payable	901,661		548,053
Payable for investments purchased	30,515,000		3,357,500
Credit Facility payable (cost \$85,600,000 and \$75,500,000, respectively) (See Notes 5 and 9)	85,600,000		75,122,500
Interest payable on Credit Facility	150,135		161,550
Management fee payable (See Note 3)	548,779		424,747
Performance-based incentive fee payable (See Note 3)	658,545		506,314
Accrued other expenses	781,707		447,120
Accrued sales load charges (See Note 3)			2,055,000
Total liabilities	119,155,827		82,622,784
Net Assets			
Common stock, 10,304,692 and 6,850,667 shares issued and outstanding, respectively.			
Par value \$0.001 per share and 100,000,000 shares authorized.	10,305		6,851
Paid-in capital in excess of par value	143,146,743		95,192,222
Distributions in excess of net investment income	(517,645)		(1,313,000)
Accumulated net realized gain on investments	4,430,774		1,223,913
Net unrealized (depreciation) appreciation on investments	(2,977,051)		256,391
Net unrealized depreciation on Credit Facility			377,500
Total net assets	\$ 144,093,126	\$	95,743,877
Total liabilities and net assets	\$ 263,248,953	\$	178,366,661
Net asset value per share	\$ 13.98	\$	13.98

SEE NOTES TO CONSOLIDATED FINANCIAL STATEMENTS

PENNANTPARK FLOATING RATE CAPITAL LTD. AND SUBSIDIARY

CONSOLIDATED STATEMENTS OF OPERATIONS

(Unaudited)

	Three Months Ended June 30, 2013 2012			Nine Months Ended June 30, 2013 2012				
Investment income:								
From non-controlled, non-affiliated investments:								
Interest	\$ 4	4,192,816	\$	3,120,180	\$ 11	,807,059	\$	8,387,545
Other income		477,487		80,522		965,794		223,915
Total investment income	2	4,670,303		3,200,702	12	,772,853		8,611,460
Expenses:								
Base management fee (See Note 3)		548,779		383,673	1	,464,403		1,069,870
Performance-based incentive fee (See Note 3)		37,709		(117,536)	1	,017,929		58,204
Interest and expenses on the Credit Facility (See Note 9)		375,640		409,732	1	,342,103		1,031,208
Administrative services expenses (See Note 3)		144,052		147,097		452,876		435,056
Other general and administrative expenses		317,192		254,743		956,400		974,330
Expenses before excise tax expense and amendment costs		1,423,372		1,077,709	5	,233,711		3,568,668
Excise tax		29,355				96,768		
Credit Facility amendment costs (See Note 9)				276,500		500,000		276,500
Total expenses	:	1,452,727		1,354,209	5	,830,479		3,845,168
Net investment income	3	3,217,576		1,846,493	6	,942,374		4,766,292
Realized and unrealized (loss) gain on investments and Credit Facility:								
Net realized gain on non-controlled, non-affiliated investments		1,659,391		217,718	3	,206,861		623,605
Net change in unrealized (depreciation) appreciation on:								
Non-controlled, non-affiliated investments	(:	3,309,840)	((1,709,804)		,233,442)		
Credit Facility (appreciation) depreciation (See Note 5)				33,000		(377,500)		272,000
Net change in unrealized (depreciation) appreciation on investments and Credit Facility	(3	3,309,840)	((1,676,804)	(3	,610,942)		2,627,750
Net realized and unrealized (loss) gain from investments and Credit Facility	(.	1,650,449)	((1,459,086)		(404,081)		3,251,355
Net increase in net assets resulting from operations	\$:	1,567,127	\$	387,407	\$ 6	,538,293	\$	8,017,647
Net increase in net assets resulting from operations per common share	\$	0.15	\$	0.06	\$	0.81	\$	1.17
Net investment income per common share	\$	0.31	\$	0.27	\$	0.86	\$	0.70

SEE NOTES TO CONSOLIDATED FINANCIAL STATEMENTS

PENNANTPARK FLOATING RATE CAPITAL LTD. AND SUBSIDIARY

CONSOLIDATED STATEMENTS OF CHANGES IN NET ASSETS

(Unaudited)

	N	ine Months E	nded June 30, 2012
Net increase in net assets from operations:			
Net investment income	\$	6,942,374	\$ 4,766,292
Net realized gain on investments		3,206,861	623,605
Net change in unrealized (depreciation) appreciation on investments		(3,233,442)	2,355,750
Net change in unrealized (appreciation) depreciation on Credit Facility		(377,500)	272,000
Net increase in net assets resulting from operations		6,538,293	8,017,647
Distributions to stockholders:			
Distributions		(6,147,019)	(4,589,945)
Capital transactions:			
Public offering and distributions reinvested		48,357,975	
Offering costs		(400,000)	
Net increase from capital transactions		47,957,975	
Net increase in net assets		48,349,249	3,427,702
Net assets:			
Beginning of period		95,743,877	92,072,105
End of period	\$	144,093,126	\$ 95,499,807
Distributions in excess of net investment income, end of period	\$	(517,645)	\$ (1,216,181)
F		(22.,2.0)	. (-,,,-)
Capital share activity:			
Shares issued from public offering		3,450,000	
Summer regular controlled		2, .2 3,000	
Shares issued from reinvestment of dividends		4,025	

SEE NOTES TO CONSOLIDATED FINANCIAL STATEMENTS

PENNANTPARK FLOATING RATE CAPITAL LTD. AND SUBSIDIARY

CONSOLIDATED STATEMENTS OF CASH FLOWS

(Unaudited)

	I	Nine Months E	anded	June 30, 2012
Cash flows from operating activities:		2013		2012
Net increase in net assets resulting from operations	\$	6,538,293	\$	8,017,647
Adjustments to reconcile net increase in net assets resulting from operations to net cash used for operating activities:	Ψ.	0,000,200		0,017,017
Net change in unrealized depreciation (appreciation) on investments		3,233,442		(2,355,750)
Net change in unrealized appreciation (depreciation) on Credit Facility		377,500		(272,000)
Net realized gain on investments		(3,206,861)		(623,605)
Net accretion of discount and amortization of premium		(853,119)		(502,435)
Purchases of investments	(198,297,678)	(99,875,195)
Payments-in-kind interest		(211,887)		(93,404)
Proceeds from dispositions of investments		120,656,091		57,033,401
Decrease (increase) in interest receivable		221,786		(289,794)
(Increase) decrease in receivables for investments sold		(3,247,899)		2,467,500
Increase in prepaid expenses and other assets		(85,795)		(118,687)
Increase in payables for investments purchased		27,157,500		7,078,630
(Decrease) increase in interest payable on Credit Facility		(11,415)		256,616
Increase in management fee payable		124,032		117,241
Increase in performance-based incentive fee payable		152,231		18,074
Increase in accrued other expenses		334,587		254,390
Net cash used for operating activities		(47,119,192)	((28,887,371)
Cash flows from financing activities:				
Public offering		48,300,000		
Offering costs		(400,000)		
Deferred sales load paid		(2,055,000)		
Distributions paid to stockholders		(5,735,436)		(4,521,440)
Borrowings under Credit Facility (See Notes 5 and 9)		121,450,000		71,450,000
Repayments under Credit Facility (See Notes 5 and 9)	(111,350,000)	((41,700,000)
Net cash provided by financing activities		50,209,564		25,228,560
Net increase (decrease) in cash equivalents		3,090,372		(3,658,811)
Cash equivalents, beginning of period		3,845,803		6,987,450
cash equivalents, segmang or period		3,013,003		0,507,150
Cash equivalents, end of period	\$	6,936,175	\$	3,328,639
Supplemental disclosure of cash flow information:				
Interest paid	\$	1,353,513	\$	774,591
Excise taxes paid	\$	79,140	\$	842
Dividends reinvested	\$	57,975	\$	

SEE NOTES TO CONSOLIDATED FINANCIAL STATEMENTS

PENNANTPARK FLOATING RATE CAPITAL LTD. AND SUBSIDIARY

CONSOLIDATED SCHEDULE OF INVESTMENTS

JUNE 30, 2013

(Unaudited)

Issuer Name	Maturity	Industry	Current Coupon	Basis Point Spread Above Index (1)	Par/ Shares	Cost	Fair Value			
Investments in Non-Controlled, Non-Affiliated Portfolio Companies 173.9 %3),(4)										
First Lien Secured Debt 158.6%	10/01/0016	5	(0)		2 515 510	*** • • • • • • • • • • • • • • • • • •	# 2 7 20 020			
AKA Diversified Holdings, Inc. (a/k/a Z Wireless Holdings, Inc.)	12/21/2016	Retail	12.50% ⁽⁹⁾	L+1,225	2,717,710	\$ 2,670,310	\$ 2,730,020			
			(PIK 1.50%)							
ALG USA Holdings, LLC	02/28/2019	Hotel, Gaming and Leisure	7.00%	L+575	8,478,750	8,411,572	8,436,356			
Alvogen Pharma US, Inc.	05/23/2018	Healthcare and Pharmaceuticals	7.00%	L+575	2,000,000	1,980,048	1,977,500			
AMF Bowling Centers, Inc.	06/29/2018	Retail	8.75%	L+750	8,000,000	7,760,000	7,760,000			
ARC Automotive Group, Inc.	11/15/2018	Automotive	6.25%	L+500	2,537,250	2,514,984	2,544,651			
Aspen Dental Management, Inc.	10/06/2016	Consumer Services	7.00%	L+550	2,955,000	2,928,969	2,844,187			
ATI Holdings, Inc.	12/20/2019	Healthcare and Pharmaceuticals	5.75%	L+450	2,985,000	2,957,250	2,988,731			
Attachmate Corporation	11/22/2017	High Tech Industries	7.27%	L+575	2,775,000	2,731,151	2,775,000			
Autoparts Holdings Limited	07/31/2017	Automotive	6.50%	L+500	964,483	962,051	946,801			
BBB Industries, LLC	03/27/2019	Automotive	5.50%	L+425	2,962,500	2,938,980	2,958,797			
BBTS Borrower LP	06/04/2019	Energy: Oil and Gas	7.75%	L+650	6,982,500	6,913,161	6,938,859			
CBAC Borrower, LLC	07/02/2020	Hotel, Gaming and Leisure	8.25%	L+700	5,000,000	4,950,000	5,062,500			
Charlotte Russe, Inc. (8)	05/22/2019	Retail	6.75%	L+550	1,000,000	990,178	990,000			
DCS Business Services, Inc.	03/19/2018	Business Services	7.25%	L+575	3,612,201	3,560,664	3,558,018			
Document Technologies, Inc.	12/03/2018	Business Services	5.50%	L+425	966,117	958,929	963,702			
DS Waters of America, Inc.	08/29/2017	Beverage, Food and Tobacco	10.50%	L+900	3,935,000	3,871,074	3,969,431			
EAG, Inc.	07/28/2017	Business Services	6.75%	P+350	913,149	909,840	910,866			
Edmenturn, Inc.	05/17/2018	Media: Broadcasting and Subscription	6.00%	L+475	950,625	950,625	950,625			
EIG Investors Corp.	11/12/2019	High Tech Industries	6.25%	L+500	1,990,000	1,972,136	1,999,950			
Emerald Performance Materials, LLC	05/18/2018	Chemicals, Plastics and Rubber	6.75%	L+550	2,476,244	2,456,884	2,470,054			
eResearchtechnology, Inc.	05/02/2018	Healthcare and Pharmaceuticals	6.00%	L+475	2,977,538	2,963,028	2,977,537			
Fishnet Security, Inc.	11/30/2017	High Tech Industries	7.75%	L+650	3,656,625	3,631,095	3,656,625			
GFA Brands, Inc.	07/02/2018	Beverage, Food and Tobacco	7.00%	L+575	1,935,000	1,902,550	1,942,256			
Granite Broadcasting Corporation	05/23/2018	Media: Broadcasting and Subscription	6.75%	L+550	2,992,500	2,985,035	3,007,462			
Graton Economic Development Authority (5), (8)	09/02/2019	Hotel, Gaming and Leisure	9.63%		3,000,000	3,000,000	3,285,000			
GSE Environmental, Inc. (8)	05/27/2016	Environmental Industries	7.00%	L+550	2.941.857	2,932,779	2.919.794			
Help/Systems Holdings, Inc.	06/28/2019	High Tech Industries	5.50%	L+450	5,000,000	4,950,000	4,950,000			
HMK Intermediate Holdings LLC	04/01/2019	Retail	5.75%	L+450	2,962,500	2,911,471	2,969,906			
Howard Berger Co. LLC (8)	08/03/2017	Wholesale	7.00%	L+575	2,592,540	2,562,226	2,566,614			
IDQ Holdings, Inc. (5), (8)	03/30/2017	Automotive	11.50%		2,000,000	1,968,051	2,190,000			
iEnergizer Limited and Aptara, Inc. (6)	05/01/2019	Business Services	7.25%	L+600	9,000,000	8,848,361	8,842,500			
Ikaria Acquisition Inc.	09/25/2017	Healthcare and Pharmaceuticals	7.75%	L+650	1,687,250	1,678,814	1,678,814			
InfuSystem Holdings, Inc.	11/30/2016	Healthcare and Pharmaceuticals	12.13%	P+625	2,175,000	2,175,000	2,185,683			
Instant Web, Inc.	08/07/2014	Media: Advertising, Printing and Publishing	3.57%(9)	L+338	6,836,508	6,659,730	4,802,647			
Jackson Hewitt Tax Service Inc.	10/16/2017	Consumer Services	10.00%	L+850	3,293,750	3,176,610	3,186,703			
K2 Pure Solutions NoCal, L.P.	09/10/2015	Chemicals, Plastics and Rubber	10.50%	P+725	5,895,141	5,930,326	5,806,714			
LifeCare Holdings LLC	11/30/2018	Healthcare and Pharmaceuticals	6.50%	L+525	6,000,000	5,911,128	5,865,000			
Lineage Logistics, LLC	04/26/2019	Beverage, Food and Tobacco	4.50%	L+350	5,000,000	4,975,805	4,978,125			

Edgar Filing: PennantPark Floating Rate Capital Ltd. - Form N-2

Meritas Schools Holdings, LLC	06/25/2019	Consumer Services	7.00%	L+575	3,000,000	2,970,047	2,998,125
Milk Specialties Company	11/09/2018	Consumer Goods: Non-Durable	7.00%	L+575	3,391,500	3,361,772	3,408,458
Mood Media Corporation (6)	05/07/2018	Media: Diversified and	7.00%	L+550	2,354,516	2,350,291	2,350,984
		Production					
MX USA, Inc.	05/01/2017	Healthcare and Pharmaceuticals	6.50%	L+525	2,960,964	2,925,114	2,960,964
NAB Holdings, LLC	04/24/2018	Banking, Finance, Insurance and	7.00%	L+550	946,500	934,857	948,866
		Real Estate					
Northfield Park Associates LLC	12/19/2018	Hotel, Gaming and Leisure	9.00%	L+775	4,500,000	4,416,217	4,623,750
Orbitz Worldwide, Inc., Term	03/25/2019	Transportation: Consumer	5.75%	L+475	4,000,000	4,000,000	4,010,000
Loan C							
Packaging Coordinators, Inc.	05/15/2020	Containers, Packaging and Glass	5.50%	L+425	2,500,000	2,487,614	2,500,000
Pelican Products, Inc.	07/11/2018	Containers, Packaging and Glass	7.00%	L+550	1,485,000	1,460,059	1,485,000
Penton Media, Inc. (8)	08/01/2014	Media: Diversified and	6.00%	L+500	5,509,179	5,182,543	5,247,493
		Production	0.0070				
			(PIK 2.00%)				
Polyconcept Finance B.V.	06/28/2019	Consumer Goods: Non-Durable	7.00%	P+375	8,000,000	7,920,000	7,800,000
Premier Dental Services, Inc.	11/01/2018	Consumer Services	8.25%	L+700	3,383,000	3,291,106	3,399,915
RiverBoat Corporation of	11/29/2016	Hotel, Gaming and Leisure	10.00%	L+875	4,250,000	4,177,840	4,175,625
Mississippi (8)							
Sabre Industries, Inc.	08/24/2018	Construction and Building	5.75%	L+475	2,985,000	2,945,873	2,983,134
Securus Technologies Holdings,	04/30/2020	Telecommunications	4.75%	L+350	2,000,000	1,980,571	1,978,750
Inc. ⁽⁸⁾							
Sotera Defense Solutions, Inc.	04/21/2017	Aerospace and Defense	7.50%	L+600	2,765,755	2,746,298	2,689,697
St. George s University Scholastic	12/20/2017	Consumer Services	8.50%	L+700	2,422,500	2,379,019	2,425,528
Services LLC							
Steward Health Care System LLC	04/13/2020	Healthcare and Pharmaceuticals	6.75%	L+550	2,000,000	1,980,663	2,010,000
(8)							
Sutherland Global Services, Inc.	03/06/2019	Business Services	7.25%	L+600	987,500	968,700	982,563
The National Underwriter	05/31/2018	Media: Advertising, Printing and	6.00%	L+475	4,500,000	4,455,703	4,477,500
Company		Publishing					
Therakos, Inc.	12/27/2017	Healthcare and Pharmaceuticals	7.50%	L+625	2,985,000	2,901,936	2,977,538
Travelport LLC	06/26/2019	Transportation: Consumer	6.25%	L+500	6,000,000	5,910,129	5,925,000
TriNet HR Corporation	10/24/2018	High Tech Industries	6.50%	L+525	1,994,992	1,994,992	1,990,005
SEE NOTES TO CONSOLIDATED FINANCIAL STATEMENTS							

PENNANTPARK FLOATING RATE CAPITAL LTD. AND SUBSIDIARY

CONSOLIDATED SCHEDULE OF INVESTMENTS (Continued)

JUNE 30, 2013

(Unaudited)

				Basis Point Spread Above				
			Current	Index	Par/			
Issuer Name	Maturity	Industry	Coupon	(1)	Shares		Cost	Fair Value (2)
UniTek Global Services,	04/16/2018	Telecommunications						
Inc. (8)			11.75%	P+850	2,009,957	\$	1,961,916	\$ 1,839,110
Univita Health Inc.	06/19/2017	Consumer Services	6.50%	L+500	2,940,363		2,918,979	2,822,749
Viamedia Services Corp.		Media: Advertising, Printing and Publishing	7.00%	L+550	3,491,833		3,463,776	3,491,833
Virtual Radiologic	12/22/2016	Business Services						
Corporation (8)			7.75%	P+450	2,947,500		2,927,091	1,915,875
Water Pik, Inc.	08/10/2017	Consumer Goods: Durable	6.77%	L+525	3,363,750		3,356,481	3,355,341
Wilton Brands, LLC (8)	08/30/2018	Consumer Goods: Non-Durable	7.50%	L+625	3,272,500		3,217,620	3,256,138
YP LLC	06/04/2018	Media: Advertising, Printing and Publishing	8.05%	L+675	5,985,000		5,836,762	5,910,188
Total First Lien Secured	l Debt					22	29,974,784	228,527,557
Second Lien Secured De	ebt 9.2% ⁸⁾							
American Gilsonite Company (5)	09/01/2017	Metals and Mining	11.50%		3,000,000		3,000,000	3,157,500
Brand Energy and Infrastructure Services, Inc.	10/23/2019	Energy: Oil and Gas	11.00%	L+975	1,906,607		1,860,066	1,939,973
Cannery Casino Resorts, LLC	10/02/2019	Hotel, Gaming and Leisure	10.00%	L+875	1,700,000		1,670,556	1,610,750
Gastar Exploration USA, Inc. (5)	05/15/2018	Energy: Oil and Gas	8.63%		2,000,000		2,000,000	1,920,000
Language Line, LLC	12/20/2016	Consumer Services	10.50%	L+875	3,000,000		2,955,000	2,942,499
Seven Seas Cruises (5), (6)	05/15/2019	Hotel, Gaming and Leisure	9.13%		1,500,000		1,500,000	1,590,000
Total Second Lien Secur	red Debt					1	12,985,622	13,160,722
Subordinated Debt/Corp	porate Notes	6.0 %8)						
Affinion Group Holdings, Inc.	11/15/2015	Consumer Goods: Non-Durable	11.63%		4,100,000		3,851,875	2,050,000
Credit Infonet, Inc.	10/26/2018	High Tech Industries	12.25%		1,987,500		1,948,498	1,989,416
Varel International Energy Mezzanine Funding Corp.	01/15/2018	Energy: Oil and Gas	14.00%		1,792,215		1,759,659	1,771,822
T7 . T	06/07/0010	Maria Ada and Diana and Andrews	(PIK 4.00%)		2.050.027		0.004.250	2.026.007
Vestcom International, Inc.	06/2//2019	Media: Advertising, Printing and Publishing	12.00%		2,859,027		2,804,358	2,836,907
Total Subordinated Deb	ot/Corporate	Notes				1	10,364,390	8,648,145
Common Equity 0.1%7), (8)							
Vestcom Parent Holdings, Inc. (Vestcom International, Inc.)		Media: Advertising, Printing and Publishing			15,179		166,667	177,988

Total Investments in Non-Controlled, Non-Affiliated Portfolio Companies	253,491,463	250,514,412
Cash Equivalents 4.8% BlackRock Liquidity	5,187,667	5,187,667
Funds, Temp Cash, Institutional		
Shares		
BlackRock Liquidity Funds,	1,748,508	1,748,508
Temp Fund, Institutional		
Shares		
Total Cash Equivalents	6,936,175	6,936,175
Total Investments and Cash Equivalents 178.7%	\$ 260,427,638	\$ 257,450,587
Liabilities in Excess of Other Assets (78.7)%		(113,357,461)
Net Assets 100.0%		\$ 144,093,126

- (1) Represents floating rate instruments that accrue interest at a predetermined spread relative to an index, typically the applicable London Interbank Offered Rate, or LIBOR or L, or Prime rate or P. All securities are subject to a LIBOR or Prime rate floor where a spread is provided, unless noted.
- (2) Valued based on our accounting policy (see Note 2).
- (3) The provisions of the 1940 Act classify investments based on the level of control that we maintain in a particular portfolio company. As defined in the 1940 Act, a company is deemed as non-controlled when we own less than 25% of a portfolio company s voting securities and controlled when we own 25% or more of a portfolio company s voting securities.
- (4) The provisions of the 1940 Act classify investments further based on the level of ownership that we maintain in a particular portfolio company. As defined in the 1940 Act, a company is deemed as non-affiliated when we own less than 5% of a portfolio company s voting securities and affiliated when we own 5% or more of a portfolio company s voting securities.
- (5) Security is exempt from registration under Rule 144A promulgated under the Securities Act of 1933, as amended, or the Securities Act. The security may be resold in transactions that are exempt from registration, normally to qualified institutional buyers.
- (6) Non-U.S. company or principal place of business outside the United States.
- (7) Non-income producing securities.
- (8) The securities are not pledged as collateral under the Credit Facility. All other securities are pledged as collateral under the Credit Facility.
- (9) Coupon is not subject to a LIBOR or Prime rate floor.

SEE NOTES TO CONSOLIDATED FINANCIAL STATEMENTS

PENNANTPARK FLOATING RATE CAPITAL LTD. AND SUBSIDIARY

CONSOLIDATED SCHEDULE OF INVESTMENTS

SEPTEMBER 30, 2012

Issuer Name	Maturity	Industry	Current Coupon	Basis Point Spread Above Index (1)	Par/ Shares	Cost	Fair Value
Investments in Non-Controlled, No	n-Affiliated P	ortfolio Companies 179.5%),(4)					
First Lien Secured Debt 156.9%	02/25/2015		10.000		211226	* 211020	
Airvana Network Solutions Inc.	03/25/2015	Telecommunications	10.00%	L+800	214,286	\$ 214,838	\$ 214,018
Archipelago Learning, Inc.	05/17/2018	Media, Broadcasting and Subscription	7.50%	L+600	987,500	959,574	987,500
Aspen Dental Management, Inc.	10/06/2016	Consumer Services	7.00%	L+550	2,977,500	2,937,079	2,962,613
Attachmate Corporation	11/22/2017	High Tech Industries	7.25%	L+575	2,943,750	2,888,381	2,960,309
Autoparts Holdings Limited	07/31/2017	Automotive	6.50%	L+500	990,000	985,747	987,525
Blue Coat Systems, Inc.	02/15/2018	High Tech Industries	7.50%	L+600	3,975,000	3,902,979	4,014,750
C.H.I. Overhead Doors, Inc.	08/17/2017	Consumer Goods: Durable	7.25%	L+575	3,866,119	3,801,408	3,859,675
DCS Business Services, Inc.	03/19/2018	Business Services	7.25%	L+575	3,733,125	3,673,063	3,677,128
Document Technologies, Inc.	12/01/2016	Business Services	6.50%	L+500	990,000	981,827	987,525
DS Waters of America, Inc.	08/29/2017	Beverage, Food and Tobacco	10.50%	L+900	3,980,000	3,904,846	4,109,350
EAG, Inc.	07/28/2017	Business Services	6.75%	P+350	950,104	946,081	945,353
EIG Investors Corp.	04/20/2018	High Tech Industries	7.75%	L+625	3,990,000	3,952,867	4,009,950
Emerald Performance Materials, LLC	05/18/2018	Chemicals, Plastics and Rubber	6.75%	L+550	1,995,000	1,975,762	2,004,975
eResearchtechnology, Inc.	05/02/2018	Healthcare and Pharmaceuticals	8.00%	L+650	3,000,000	2,884,003	2,962,500
Fundtech (US FT HOLDCO, INC.)	11/30/2017	Business Services	7.50%	L+600	2,977,500	2,898,672	2,977,500
GFA Brands, Inc.	07/02/2018	Beverage, Food and Tobacco	7.00%	L+575	1,995,000	1,956,496	2,012,456
Graton Economic Development Authority (5), (8)	09/02/2019	Hotel, Gaming and Leisure	9.63%		3,000,000	3,000,000	3,120,000
Gundle/SLT Environmental, Inc.	05/27/2016	Environmental Industries	7.00%	L+550	2,956,829	2,933,351	2,934,653
Healogics, Inc. (f/k/a National Healing Corp.)	11/30/2017	Healthcare and Pharmaceuticals	8.25%	L+675	4,962,500	4,742,008	4,925,281
HMK Intermediate Holdings LLC	04/01/2019	Retail	7.25%	L+600	2,985,000	2,929,228	2,992,463
Howard Berger Co. LLC	08/03/2017	Wholesale	7.00%	L+575	2,743,125	2,702,953	2,715,694
IDQ Holdings, Inc. (5), (8)	03/30/2017	Automotive	11.50%		2,000,000	1,963,159	2,125,000
Ikaria Acquisition Inc.	06/22/2016	Healthcare and Pharmaceuticals	7.75%	L+650	1,700,000	1,691,500	1,649,000
Instant Web, Inc.	08/07/2014	Media: Advertising, Printing and Publishing	3.59%(9)	L+338	6,836,508	6,534,349	5,247,020
K2 Pure Solutions NoCal, L.P.	09/10/2015	Chemicals, Plastics and Rubber	10.00%	L+775	5,476,250	5,512,699	5,558,394
KIK Custom Products Inc. (6), (8)	06/02/2014	Consumer Goods: Non-Durable	8.50%	L+700	4,937,500	4,845,282	4,863,438
Medpace Intermediateco, Inc.	06/19/2017	Business Services	6.50%	L+500	1,844,649	1,821,373	1,766,252
MModal Inc.	08/16/2019	Business Services	6.75%	L+550	3,400,000	3,349,374	3,351,125
Mood Media Corporation (6)	05/07/2018	Media: Diversified and Production	7.00%	L+550	3,950,000	3,916,596	3,921,611
MOSAID Technologies Incorporated ⁽⁶⁾	12/23/2016	High Tech Industries	8.50%	L+700	2,887,500	2,826,368	2,887,500
MX USA, Inc. and KAN-DI-KI, LLC	05/01/2017	Healthcare and Pharmaceuticals	6.50%	L+525	2,985,000	2,943,607	2,955,150
NAB Holdings, LLC	04/24/2018	Banking, Finance, Insurance and Real Estate	7.00%	L+550	987,500	973,817	997,375
Pelican Products, Inc.	07/11/2018	Containers, Packaging and Glass	7.00%	L+550	1,496,250	1,467,389	1,492,509
Penton Media, Inc.	08/01/2014	Media: Diversified and Production	5.00%	L+400	5,497,407	4,931,995	4,439,156
			(PIK 1.00%)				
Potter s Holdings II, L.P.	05/08/2017	Containers, Packaging and Glass	6.00%	L+450	1,975,000	1,958,715	1,967,594

Edgar Filing: PennantPark Floating Rate Capital Ltd. - Form N-2

Pro Mach, Inc.	07/06/2017	Capital Equipment	6.25%	L+475	978,077	970,036	967,889
Renaissance Learning, Inc.	10/19/2017	Media: Broadcasting and Subscription	7.75%	L+625	1,980,000	1,909,788	1,994,850
Rocket Software, Inc.	02/08/2018	High Tech Industries	7.00%	L+550	3,970,000	3,898,141	3,970,000
Sabre Industries, Inc.	08/24/2018	Construction and Building	7.00%	L+575	3,000,000	2,955,509	2,973,126
Securus Technologies, Inc.	05/31/2017	Telecommunications	6.50%	L+525	2,962,500	2,938,182	2,960,648
Seven Seas Cruises S. DE R.L.	12/21/2018	Hotel, Gaming and Leisure	6.25%	L+500	1,500,000	1,485,300	1,505,625
Sotera Defense Solutions, Inc.	04/21/2017	Aerospace and Defense	7.00%	L+550	2,962,512	2,939,052	2,932,887
Tekelec Global, Inc. (First Out)	01/29/2018	Telecommunications	9.00%	L+750	150,000	147,935	150,000
Tekelec Global, Inc. (Second Out)	01/29/2018	Telecommunications	13.50%	L+1,200	1,875,000	1,823,914	1,914,375
Triple Point Technology, Inc.	10/27/2017	High Tech Industries	8.00%	L+650	992,500	958,036	992,500
UniTek Global Services, Inc.	04/16/2018	Telecommunications	9.00%	L+750	1,995,000	1,935,550	1,950,113
Univita Health Inc.	06/19/2017	Consumer Services	6.25%	L+475	2,962,500	2,938,318	2,844,000
Valitas Health Services, Inc.	06/02/2017	Healthcare and Pharmaceuticals	5.75%	L+450	1,481,250	1,474,945	1,466,438
Vantage Specialties, Inc.	02/09/2018	Chemicals, Plastics and Rubber	7.00%	L+550	2,985,000	2,930,559	2,999,925
Viamedia Services Corp.	04/19/2016	Media: Advertising, Printing and Publishing	7.00%	L+550	4,187,556	4,147,483	4,187,556
Virtual Radiologic Corporation	12/22/2016	Business Services	7.75%	P+450	2,970,000	2,940,842	2,643,300

SEE NOTES TO CONSOLIDATED FINANCIAL STATEMENTS

PENNANTPARK FLOATING RATE CAPITAL LTD. AND SUBSIDIARY

CONSOLIDATED SCHEDULE OF INVESTMENTS (Continued)

SEPTEMBER 30, 2012

				Basis Point Spread	D (F . W .
Issuer Name	Moturity	Industry	Current Coupon	Above Index ⁽¹⁾	Par/ Shares		Cost	Fair Value
W3 CO.	Maturity 10/31/2017	Energy: Oil and Gas	7.50%	L+625	1,985,000	\$	1,916,035	\$ 1,982,519
Water Pik, Inc.	08/10/2017	Consumer Goods: Durable	6.75%	L+525	3,465,000	φ	3,434,281	3,456,338
WCA Waste Corporation	03/23/2018	Environmental Industries	5.50%	L+425	995,000		985,787	998,316
Wilton Brands, LLC	08/30/2018	Consumer Goods: Non-Durable	7.50%	L+625	3,400,000		3,332,763	3,417,000
Yonkers Racing	07/15/2016	Hotel, Gaming and Leisure	7.5070	21023	5,100,000		3,332,703	5,117,000
Corporation (5), (8)			11.38%		4,000,000		4,288,196	4,320,000
Total First Lien Secured De	ebt					1	50,258,038	150,209,747
Second Lien Secured Debt	12.6%							
American Gilsonite Company (5), (8)	09/01/2017	Metals and Mining	11.50%		3,000,000		3,000,000	3,082,500
Autoparts Holdings Limited	01/29/2018	Automotive	10.50%	L+900	1,000,000		995,180	900,000
Cannery Casino Resorts, LLC (8)	10/02/2019	Hotel, Gaming and Leisure	10.00%	L+875	1,700,000		1,666,000	1,691,500
Mood Media Corporation (6)	11/06/2018	Media: Diversified and Production	10.25%	L+875	1,500,000		1,486,780	1,475,250
ROC Finance LLC and ROC Finance 1 Corp (8)	09/01/2018	Hotel, Gaming and Leisure	12.13%		2,000,000		1,969,103	2,320,000
Sensus USA Inc.	05/09/2018	Utilities: Water	8.50%	L+725	1,000,000		991,580	996,250
Seven Seas Cruises (5), (6), (8)	05/15/2019	Hotel, Gaming and Leisure	9.13%		1,500,000		1,500,000	1,560,000
Total Second Lien Secured	Debt						11,608,643	12,025,500
Subordinated Debt/Corpora								
Affinion Group Holdings, Inc.	11/15/2015	Consumer Goods: Non-Durable	11.63%		4,100,000		3,782,015	2,788,000
Document Technologies, Inc.	12/01/2017	Business Services	13.00%		1,000,000		980,074	1,000,000
TrustHouse Services Group, Inc.	06/03/2019	Beverage, Food and Tobacco	14.25%		4,508,719		4,432,092	4,508,719
			(PIK 2.25%)					
Total Subordinated Debt/C	orporate Note	s					9,194,181	8,296,719
Preferred Equity/Partnership Interests 0.2 % ^{7), (8)}								
TrustHouse Services Holdings, LLC (TrustHouse Services Group, Inc.)		Beverage, Food and Tobacco	12.50%		176		110,697	200,571
Common Equity/Partnership								
Interests 1.1%7), (8) Titan Private Holdings I,		Telecommunications			401,797		401,450	1,091,018
LLC (Tekelec Global, Inc.)		Beverage, Food and Tobacco			8		5,000	10,845

TrustHouse Services Holdings, LLC (TrustHouse Services Group, Inc.)		
Total Common Equity	406,450	1,101,863
Total Investments in Non-Controlled, Non-Affiliated Portfolio Companies Cash Equivalents 4.0%	171,578,009 3,845,803	171,834,400 3,845,803
Total Investments and Cash Equivalents 183.5%	\$ 175,423,812	\$ 175,680,203
Liabilities in Excess of Other Assets (83.5)% Net Assets 100.0%		(79,936,326) \$ 95,743,877

- (1) Represents floating rate instruments that accrue interest at a predetermined spread relative to an index, typically the applicable LIBOR or L, or Prime rate or P. All securities are subject to a LIBOR or Prime rate floor where a spread is provided, unless noted.
- (2) Valued based on our accounting policy (see Note 2).
- (3) The provisions of the 1940 Act classify investments based on the level of control that we maintain in a particular portfolio company. As defined in the 1940 Act, a company is deemed as non-controlled when we own less than 25% of a portfolio company s voting securities and controlled when we own 25% or more of a portfolio company s voting securities.
- (4) The provisions of the 1940 Act classify investments further based on the level of ownership that we maintain in a particular portfolio company. As defined in the 1940 Act, a company is deemed as non-affiliated when we own less than 5% of a portfolio company s voting securities and affiliated when we own 5% or more of a portfolio company s voting securities.
- (5) Security is exempt from registration under Rule 144A promulgated under the Securities Act. The security may be resold in transactions that are exempt from registration, normally to qualified institutional buyers.
- (6) Non-U.S. company or principal place of business outside the United States.
- (7) Non-income producing securities.
- (8) The securities are not pledged as collateral under the Credit Facility. All other securities are pledged as collateral under the Credit Facility.
- (9) Coupon is not subject to a LIBOR or Prime rate floor.

SEE NOTES TO CONSOLIDATED FINANCIAL STATEMENTS

F-34

PENNANTPARK FLOATING RATE CAPITAL LTD. AND SUBSIDIARY

NOTES TO CONSOLIDATED FINANCIAL STATEMENTS

JUNE 30, 2013

(Unaudited)

1. ORGANIZATION

PennantPark Floating Rate Capital Ltd. was organized as a Maryland corporation in October 2010. We are a closed-end, externally managed, non-diversified investment company that has elected to be treated as a BDC under the 1940 Act.

Our investment objectives are to generate current income and capital appreciation. We seek to achieve our investment objective by investing primarily in Floating Rate Loans and other investments made to U.S. middle-market private companies whose debt is rated below investment grade. Floating Rate Loans or variable-rate investments pay interest at variable rates, which are determined periodically, on the basis of a floating base lending rate such as LIBOR, with or without a floor, plus a fixed spread. Under normal market conditions, we generally expect that at least 80% of the value of our Managed Assets, which means our net assets plus any borrowings for investment purposes, will be invested in Floating Rate Loans and other investments bearing a variable rate of interest, which may include, from time to time, variable rate derivative instruments. We generally expect that senior secured loans, or first lien loans, will represent at least 65% of our overall portfolio. We generally expect to invest up to 35% of our overall portfolio opportunistically in other types of investments, including second lien, high yield, mezzanine and distressed debt securities and, to a lesser extent, equity investments.

In April 2011, we closed our initial public offering and our common stock trades on the NASDAQ Global Select Market under the symbol PFLT. In connection with our initial public offering, we issued 6,850,000 shares of common stock, for gross proceeds of \$102.8 million, or \$97.7 million after deducting the sales load and underwriting expenses. The underwriters agreed to reimburse, and have paid us, \$0.4 million of the estimated \$1.0 million of offering expenses. See Note 3.

In March 2013, we completed a follow-on public offering, including the underwriters exercise of the overallotment option, of 3,450,000 shares of common stock at a public offering price of \$14.00 per share for gross proceeds of \$48.3 million and net proceeds of \$47.9 million after offering expenses. Our Investment Adviser paid the entire sales load of \$1.4 million in connection with this offering.

We entered into an investment management agreement, or the Investment Management Agreement, with the Investment Adviser, an external adviser that manages our day-to-day operations. We also entered into an administration agreement, or the Administration Agreement, with the Administrator, which provides the administrative services necessary for us to operate.

Funding I, our wholly owned subsidiary and a special purpose entity, was organized in Delaware as a limited liability company in May 2011. We formed Funding I in order to establish our Credit Facility. The Investment Adviser serves as the collateral manager to Funding I and has irrevocably directed that all management fee owed with respect to such services are to be paid to us so long as the Investment Adviser remains the collateral manager. This arrangement does not increase our consolidated management fee. The five-year Credit Facility allows Funding I to borrow up to \$125.0 million at LIBOR plus 200 basis points during the revolving period. The Credit Facility is secured by all of the assets held by Funding I. See Note 9.

2. SIGNIFICANT ACCOUNTING POLICIES

The preparation of our Consolidated Financial Statements in conformity with U.S. generally accepted accounting principles, or GAAP, requires management to make estimates and assumptions that affect the reported amount of our assets and liabilities at the date of the Consolidated Financial Statements and the reported amounts of income and expenses during the reported periods. Actual results could differ from these estimates. We reclassified certain prior period amounts to conform to the current period presentation. We have eliminated all intercompany balances and transactions. References to the Accounting Standards Codification, or ASC, serve as a single source of accounting literature. Subsequent events are evaluated and disclosed as appropriate for events occurring through the date the Consolidated Financial Statements are issued. Changes in the economic and regulatory environment, financial markets and any other parameters used in determining such estimates could cause actual results to differ.

Our Consolidated Financial Statements are prepared in accordance with GAAP and pursuant to the requirements for reporting on Form 10-K/Q and Article 6 or 10 of Regulation S-X, as appropriate. In accordance with Article 6-09 of Regulation S-X, we have provided a Consolidated Statement of Changes in Net Assets in lieu of a Consolidated Statement of Changes in Stockholders Equity.

PENNANTPARK FLOATING RATE CAPITAL LTD. AND SUBSIDIARY

NOTES TO CONSOLIDATED FINANCIAL STATEMENTS (Continued)

JUNE 30, 2013

(Unaudited)

Our significant accounting policies consistently applied are as follows:

(a) Investment Valuations

Our board of directors generally uses market quotations to assess the value of our investments for which market quotations are readily available. We obtain these market values from independent pricing services or at bid prices obtained from at least two brokers/dealers, if available, or otherwise from a principal market maker or a primary market dealer. If the board of directors has a bona fide reason to believe any such market quote does not reflect the fair value of an investment, it may independently value such investments by using the valuation procedure that it uses with respect to assets for which market quotations are not readily available. Investments of sufficient credit quality purchased within 60 days of maturity are valued at cost plus accreted discount, or minus amortized premium, which approximates fair value.

We expect that there may not be readily available market values for many of our investments which are or will be in our portfolio, and we value such investments at fair value as determined in good faith by or under the direction of our board of directors using a documented valuation policy, described in this Report, and a consistently applied valuation process. With respect to investments for which there is no readily available market value, the factors that the board of directors may take into account in pricing our investments at fair value include, as relevant, the nature and realizable value of any collateral, the portfolio company is ability to make payments and its earnings and discounted cash flow, the markets in which the portfolio company does business, comparison to publicly traded securities and other relevant factors. When an external event such as a purchase transaction, public offering or subsequent equity sale occurs, we consider the pricing indicated by the external event to corroborate or revise our valuation. Due to the inherent uncertainty of determining the fair value of investments that do not have a readily available market value, the price used in an actual transaction may be different than our valuation and the difference may be material. See Note 5.

With respect to investments for which market quotations are not readily available, or for which market quotations are deemed not reflective of the fair value, our board of directors undertakes a multi-step valuation process each quarter, as described below:

- (1) Our quarterly valuation process begins with each portfolio company or investment being initially valued by the investment professionals of our Investment Adviser responsible for the portfolio investment;
- (2) Preliminary valuation conclusions are then documented and discussed with the management of our Investment Adviser;
- (3) Our board of directors also engages independent valuation firms to conduct independent appraisals of our investments for which market quotations are not readily available or are readily available but deemed not reflective of the fair value of the investment. The independent valuation firms review management s preliminary valuations in light of their own independent assessment and also in light of any market quotations obtained from an independent pricing service, broker, dealer or market maker;
- (4) The audit committee of our board of directors reviews the preliminary valuations of our Investment Adviser and those of the independent valuation firms and responds and supplements the valuation recommendations of the independent valuation firms to reflect any comments; and
- (5) Our board of directors discusses these valuations and determines the fair value of each investment in our portfolio in good faith based on the input of our Investment Adviser, the respective independent valuation firms and the audit committee.

(b) Security Transactions, Revenue Recognition, and Realized / Unrealized Gains or Losses

Security transactions are recorded on a trade-date basis. We measure realized gains or losses by the difference between the net proceeds from the repayment or sale and the amortized cost basis of the investment, using the specific identification method, without regard to unrealized appreciation or depreciation previously

recognized, but considering unamortized upfront fees and prepayment penalties. Net change in unrealized appreciation or depreciation reflects the change in the fair value of our portfolio investments and Credit Facility during the reporting period, including any reversal of previously recorded unrealized appreciation or depreciation, when gains or losses are realized.

We record interest income on an accrual basis to the extent that we expect to collect such amounts. For loans and debt investments with contractual payment-in-kind, or PIK, interest, which represents interest accrued and added to the loan balance that generally becomes due at maturity, we will generally not accrue PIK interest when the portfolio company valuation indicates that

F-36

PENNANTPARK FLOATING RATE CAPITAL LTD. AND SUBSIDIARY

NOTES TO CONSOLIDATED FINANCIAL STATEMENTS (Continued)

JUNE 30, 2013

(Unaudited)

such PIK interest is not collectable. We do not accrue as a receivable interest on loans and debt investments if we have reason to doubt our ability to collect such interest. Loan origination fees, original issue discount, market discount or premium are capitalized and then accreted or amortized using the effective interest method as interest income. We record prepayment penalties on loans and debt investments as income. Dividend income, if any, is recognized on an accrual basis on the ex-dividend date to the extent that we expect to collect such amounts.

Loans are placed on non-accrual status when principal or interest payments are past due 30 days or more and/or if there is reasonable doubt that principal or interest will be collected. Accrued interest is generally reversed when a loan is placed on non-accrual status. Interest payments received on non-accrual loans may be recognized as income or applied to principal depending upon management s judgment. Non-accrual loans are restored to accrual status when past due principal and interest is paid and, in management s judgment, are likely to remain current.

(c) Income Taxes

We have complied with the requirements of Subchapter M of the Code and expect to be subject to tax as a RIC. As a result, we account for income taxes using the asset liability method prescribed by ASC 740, Income Taxes. Under this method, income taxes are provided for amounts currently payable and for amounts deferred as tax assets and liabilities based on differences between the financial statement carrying amounts and the tax basis of existing assets and liabilities. Based upon PennantPark Floating Rate Capital Ltd. s qualification and election to be subject to tax as a RIC, we do not anticipate paying any material level of federal income taxes in the future. Although we are not subject to tax as a RIC, we have elected to retain a portion of our calendar year income and accrue an excise tax of \$0.1 million and less than \$0.1 million for the nine months ended June 30, 2013 and 2012, respectively.

PennantPark Floating Rate Capital Ltd. recognizes in its Consolidated Financial Statements the effect of a tax position when it is more likely than not, based on the technical merits, that the position will be sustained upon examination. We did not have any uncertain tax positions that met the recognition or measurement criteria of ASC 740-10-25 nor did we have any unrecognized tax benefits as of the periods presented herein. Although we file federal and state tax returns, our major tax jurisdiction is federal. Our tax returns for each of our federal tax years since 2011 remain subject to examination by the Internal Revenue Service and the state department of revenue.

Because federal income tax regulations differ from GAAP, distributions in accordance with tax regulations may differ from net investment income and realized gains recognized for financial reporting purposes. Differences may be permanent or temporary. Permanent differences are reclassified among capital accounts in the Consolidated Financial Statements to reflect their tax character. Temporary differences arise when certain items of income, expense, gain or loss are recognized at some time in the future.

(d) Dividends, Distributions and Capital Transactions

Dividends and distributions to common stockholders are recorded on the ex-dividend date. The amount, if any, to be paid as a dividend or distribution is ratified by the board of directors each quarter and is generally based upon the earnings estimated by management. Net realized capital gains, if any, are distributed at least annually. The tax attributes for distributions will generally include ordinary income and capital gains, but may also include qualified dividends or return of capital.

Capital transactions, in connection with our dividend reinvestment plan or through offerings of our common stock, are recorded when issued and offering costs are charged as a reduction of capital upon issuance of our common stock.

(e) Consolidation

As permitted under Regulation S-X and as explained by ASC 946-810-45, Financial Services Investment Companies Consolidation, PennantPark Floating Rate Capital Ltd. will generally not consolidate its investment in a company other than an investment company subsidiary or a controlled operating company whose business consists of providing services to us. Accordingly, we have consolidated the results of Funding I in our Consolidated Financial Statements.

Table of Contents 230

F-37

PENNANTPARK FLOATING RATE CAPITAL LTD. AND SUBSIDIARY

NOTES TO CONSOLIDATED FINANCIAL STATEMENTS (Continued)

JUNE 30, 2013

(Unaudited)

(f) Asset Transfers and Servicing

Asset transfers that do not meet ASC 860, Transfers and Servicing, requirements for sale accounting treatment are reflected in the Consolidated Statement of Assets and Liabilities as investments. The creditors of Funding I have received a security interest in all its assets and are not intended to be available to the creditors of PennantPark Floating Rate Capital Ltd. or any affiliate of the Company.

3. AGREEMENTS

The Investment Management Agreement with the Investment Adviser was re-approved by our board of directors, including a majority of our independent directors, in February 2013. Under the Investment Management Agreement, the Investment Adviser, subject to the overall supervision of our board of directors, manages the day-to-day operations of and provides investment advisory services to us. The Investment Adviser serves as the collateral manager to Funding I and has irrevocably directed that the management fee owing with respect to such services is to be paid to the Company so long as the Investment Adviser remains the collateral manager. This arrangement does not increase our consolidated management fee. For providing these services, the Investment Adviser receives a fee from us consisting of two components a base management fee and an incentive fee.

The base management fee is calculated at an annual rate of 1.00% of our average adjusted gross assets (net of U.S. Treasury Bills, temporary draws under any credit facility, repurchase agreements or other balance sheet transactions undertaken at the end of a fiscal quarter for purposes of preserving investment flexibility for the next quarter, if any) and is payable quarterly in arrears. The base management fee is calculated based on the average value of our average adjusted gross assets at the end of the two most recently completed calendar quarters, and appropriately adjusted for any share issuances or repurchases during the current calendar quarter. For example, if we sold shares on the 45th day of a quarter and did not use the proceeds from the sale to repay outstanding indebtedness, our gross assets for such quarter would give effect to the net proceeds of the issuance for only 45 days of the quarter during which the additional shares were outstanding. Base management fee for any partial month or quarter are appropriately pro-rated. For the three and nine months ended June 30, 2013, the Investment Adviser earned a base management fee of \$0.5 million and \$1.5 million, respectively, from us. For the three and nine months ended June 30, 2012, the Investment Adviser earned a base management fee of \$0.4 million and \$1.1 million, respectively, from us.

The incentive fee has two parts, as follows:

One part is calculated and payable quarterly in arrears based on our Pre-Incentive Fee Net Investment Income for the immediately preceding calendar quarter. For this purpose, Pre-Incentive Fee Net Investment Income means interest income, dividend income and any other income, including any other fees, other than fees for providing managerial assistance, such as commitment, origination, structuring, diligence and consulting fees or other fees received from portfolio companies accrued during the calendar quarter, minus our operating expenses for the quarter (including the base management fee, any expenses payable under the Administration Agreement and any interest expense and distribution paid on any issued and outstanding preferred stock, but excluding the incentive fee). Pre-Incentive Fee Net Investment Income includes, in the case of investments with a deferred interest feature (such as original issue discount, debt instruments with PIK interest and zero coupon securities), accrued income not yet received in cash. Pre-Incentive Fee Net Investment Income does not include any realized capital gains, computed net of all realized capital losses or unrealized capital appreciation or depreciation. Pre-Incentive Fee Net Investment Income, expressed as a percentage on the value of our net assets at the end of the immediately preceding calendar quarter, is compared to the hurdle rate of 1.75% per quarter (7.00%) annualized). We pay the Investment Adviser an incentive fee with respect to our Pre-Incentive Fee Net Investment Income in each calendar quarter as follows: (1) no incentive fee in any calendar quarter in which our Pre-Incentive Fee Net Investment Income does not exceed the hurdle rate of 1.75%, (2) 50% of our Pre-Incentive Fee Net Investment Income with respect to that portion of such Pre-Incentive Fee Net Investment Income, if any, that exceeds the hurdle rate but is less than 2.9167% in any calendar quarter (11.67% annualized), and (3) 20% of the amount of our Pre-Incentive Fee Net Investment Income, if any, that exceeds 2.9167% in any calendar quarter. These calculations are pro-rated for any share issuances or repurchases during the relevant quarter. For the three and nine months ended June 30, 2013, the Investment Adviser earned an incentive fee on net investment income as calculated under the Investment Management Agreement of \$0.4 million and \$1.0 million, respectively. For the three and nine months ended June 30, 2012, the Investment Adviser earned an incentive fee on net investment income as calculated under the Investment Management Agreement, which resulted in an accrual of less than \$0.1 million.

Table of Contents 231

F-38

PENNANTPARK FLOATING RATE CAPITAL LTD. AND SUBSIDIARY

NOTES TO CONSOLIDATED FINANCIAL STATEMENTS (Continued)

JUNE 30, 2013

(Unaudited)

The second part of the incentive fee is determined and payable in arrears as of the end of each calendar year (or upon termination of the Investment Management Agreement, as of the termination date) and equals 20% of our realized capital gains, if any, on a cumulative basis from commencement of operations through the end of each calendar year, computed net of all realized capital losses and unrealized capital depreciation on a cumulative basis, less the aggregate amount of any previously paid capital gain incentive fees, from our inception. For the three and nine months ended June 30, 2013 and 2012, the Investment Adviser did not earn an incentive fee on capital gains as calculated under the Investment Management.

Under GAAP, we are required to accrue a capital gains incentive fee based upon net realized capital gains (losses) and net unrealized capital appreciation and depreciation on investments held at the end of each period. In calculating the capital gains incentive fee accrual we considered the cumulative aggregate unrealized capital appreciation in the calculation, as a capital gains incentive fee would be payable if such unrealized capital appreciation were realized, even though such unrealized capital appreciation is not permitted to be considered in calculating the fee actually payable under the Investment Management Agreement. This accrual is calculated using the aggregate cumulative realized capital gains and losses and cumulative unrealized capital appreciation or depreciation. If such amount is positive at the end of a period, then we record a capital gains incentive fee equal to 20.0% of such amount, less the aggregate amount of actual capital gains related incentive fee paid in all prior years. If such amount is negative, then there is no accrual for such year. There can be no assurance that such unrealized capital appreciation will be realized in the future. For the three and nine months ended June 30, 2013, the Investment Adviser earned an incentive fee on unrealized and realized capital gains as calculated under GAAP of approximately \$(0.3) million, representing an expense reversal, and zero, respectively. For the three and nine months ended June 30, 2012, the Investment Adviser earned an incentive fee on unrealized and realized capital gains as calculated under GAAP, which resulted in \$(0.1) million and no accrual, respectively.

The Administration Agreement with the Administrator was re-approved by our board of directors, including a majority of the independent directors, in February 2013. Under the Administration Agreement, the Administrator provides administration services and office facilities to us. For providing these services, facilities and personnel, we have agreed to reimburse the Administrator for our allocable portion of overhead and other expenses incurred by the Administrator in performing its obligations under our Administration Agreement, including rent, technology systems, insurance and our allocable portion of the costs of compensation and related expenses of our Chief Compliance Officer, Chief Financial Officer and their respective staffs. The Administrator also offers, on our behalf, managerial assistance to portfolio companies to which we are required to offer such assistance. Reimbursement for certain of these costs is included in administrative services expenses in the Consolidated Statement of Operations. For the three and nine months ended June 30, 2013, the Investment Adviser and Administrator, collectively, were reimbursed approximately \$0.1 million and \$0.3 million, respectively, from us, including expenses the Investment Adviser was reimbursed approximately less than \$0.1 million and \$0.2 million, respectively, from us, including expenses the Investment Adviser incurred on behalf of the Administrator, for services described above.

In connection with our initial public offering, the Investment Adviser paid to the underwriters 2% of the sales load, or approximately \$2.1 million in the aggregate, with respect to the offering of shares of our common stock. We (and indirectly our stockholders) agreed to repay this amount (a) if during any four consecutive calendar quarter-periods ending on or after April 13, 2012 our Pre-Incentive Fee Net Investment Income equaled or exceeded 1.75% (7.0% annualized) of our net assets at the beginning of such period (as adjusted for any issuances or repurchases of shares of our common stock) or (b) upon our liquidation. Based on actual returns, we met the conditions for repayment to the Investment Adviser at the end of the quarter ended December 31, 2012 and repaid approximately \$2.1 million to the Investment Adviser, who then purchased shares of our common stock in the secondary market.

4. INVESTMENTS

Purchases of investments, including PIK, for the three and nine months ended June 30, 2013 totaled \$114.4 million and \$198.5 million, respectively. For the same periods in the prior year, purchases of investments, including PIK, totaled \$27.7 million and \$100.0 million, respectively. Sales and repayments of investments for the three and nine months ended June 30, 2013 totaled \$46.4 million and \$120.7 million, respectively. For the same periods in the prior year, sales and repayments of investments totaled \$15.4 million and \$57.0 million, respectively.

PENNANTPARK FLOATING RATE CAPITAL LTD. AND SUBSIDIARY

NOTES TO CONSOLIDATED FINANCIAL STATEMENTS (Continued)

JUNE 30, 2013

(Unaudited)

Investments and cash equivalents consisted of the following:

	June 3	0, 2013	Septembe	er 30, 2012
Investment Classification	Cost	Fair Value	Cost	Fair Value
First lien	\$ 229,974,784	\$ 228,527,557	\$ 150,258,038	\$ 150,209,747
Second lien	12,985,622	13,160,722	11,608,643	12,025,500
Subordinated debt / corporate notes	10,364,390	8,648,145	9,194,181	8,296,719
Preferred and common equity	166,667	177,988	517,147	1,302,434
Total investments	253,491,463	250,514,412	171,578,009	171,834,400
Cash equivalents	6,936,175	6,936,175	3,845,803	3,845,803
Total investments and cash equivalents	\$ 260,427,638	\$ 257,450,587	\$ 175,423,812	\$ 175,680,203

The table below describes investments by industry classification and enumerates the percentage, by fair value, of the total portfolio assets (excluding cash equivalents) in such industries were as follows:

	As of		
Industry Classification	June 30, 2013	September 30, 2012	
Hotel, Gaming and Leisure	12%	8%	
Healthcare and Pharmaceuticals	10	8	
Media: Advertising, Printing and Publishing	9	5	
Consumer Services	8	3	
Business Services	7	10	
Consumer Goods: Non-Durable	7	6	
High Tech Industries	7	11	
Retail	6	2	
Energy: Oil and Gas	5	1	
Beverage, Food and Tobacco	4	6	
Transportation: Consumer	4		
Automotive	3	2	
Chemicals, Plastics and Rubber	3	6	
Media: Diversified and Production	3	6	
Containers, Packaging and Glass	2	2	
Media: Broadcasting and Subscription	2	2	
Telecommunications	2	5	
Aerospace and Defense	1	2	
Construction and Building	1	2	
Consumer Goods: Durable	1	4	
Environmental Industries	1	2	
Metals and Mining	1	2	
All Other	1	5	
Total	100%	100%	

5. FAIR VALUE OF FINANCIAL INSTRUMENTS

Fair value, as defined under ASC 820, is the price that we would receive upon selling an investment or pay to transfer a liability in an orderly transaction to a market participant in the principal or most advantageous market for the investment or liability. ASC 820 emphasizes that valuation techniques maximize the use of observable market inputs and minimize the use of unobservable inputs. Inputs refer broadly to the assumptions that market participants would use in pricing an asset or liability, including assumptions about risk. Inputs may be observable or unobservable inputs reflect the assumptions market participants would use in pricing an asset or liability based on market data obtained from sources independent of us. Unobservable inputs reflect the assumptions market participants would use in pricing an asset or liability based on the best information available to us on the reporting period date.

F-40

PENNANTPARK FLOATING RATE CAPITAL LTD. AND SUBSIDIARY

NOTES TO CONSOLIDATED FINANCIAL STATEMENTS (Continued)

JUNE 30, 2013

(Unaudited)

ASC 820 classifies the inputs used to measure these fair values into the following hierarchies:

- Level 1: Inputs that are quoted prices (unadjusted) in active markets for identical assets or liabilities, accessible by us at the measurement date.
- Level 2: Inputs that are quoted prices for similar assets or liabilities in active markets, or that are quoted prices for identical or similar assets or liabilities in markets that are not active and inputs that are observable for the asset or liability, either directly or indirectly, for substantially the full term, if applicable, of the financial instrument.
- Level 3: Inputs that are unobservable for an asset or liability because they are based on our own assumptions about how market participants would price the asset or liability.

A financial instrument s categorization within the valuation hierarchy is based upon the lowest level of input that is significant to the fair value measurement. Generally, most of our investments and our Credit Facility are classified as Level 3. Due to the inherent uncertainty of determining the fair value of investments that do not have a readily available market value, the price used in an actual transaction may be different than our valuation and those differences may be material.

The inputs into the determination of fair value may require significant management judgment or estimation. Even if observable market data is available, such information may be the result of consensus pricing information or broker quotes which include a disclaimer that the broker would not be held to such a price in an actual transaction. The non-binding nature of consensus pricing and/or quotes accompanied by disclaimer would result in classification as Level 3 information, assuming no additional corroborating evidence was available. Corroborating evidence that would result in classifying these non-binding broker/dealer bids as a Level 2 asset includes observable market-based transactions for the same or similar assets or other relevant observable market based inputs that may be used in pricing an asset.

Our investments are generally structured as Floating Rate Loans, mainly senior secured loans, but also may include second lien, high yield, mezzanine and distressed debt securities and equity investments. The transaction price, excluding transaction costs, is typically the best estimate of fair value at inception. When evidence supports a subsequent change to the carrying value from the original transaction price, adjustments are made to reflect the expected exit values. Ongoing reviews by our Investment Adviser and independent valuation firms are based on an assessment of each underlying investment, incorporating valuations that consider the evaluation of financing and sale transactions with third parties, expected cash flows and market-based information including comparable transactions, performance multiples and yields, among other factors. These non-public investments using unobservable inputs are included in Level 3 of the fair value hierarchy.

A review of fair value hierarchy classifications is conducted on a quarterly basis. Changes in our ability to observe valuation inputs may result in a reclassification for certain financial assets or liabilities. Reclassifications impacting Level 3 of the fair value hierarchy are reported as transfers in or out of the Level 3 category as of the end of the quarter in which the reclassifications occur. During the nine months ended June 30, 2013, our ability to observe valuation inputs resulted in reclassification of one asset from Level 3 to 2 and we had no other transfers between levels. This compares to the nine months ended June 30, 2012, which resulted in no reclassification of assets from Levels 1, 2 or 3.

In addition to using the above inputs in cash equivalents, investments and our Credit Facility valuations, we employ the valuation policy approved by our board of directors that is consistent with ASC 820. Consistent with our valuation policy, we evaluate the source of inputs, including any markets in which our investments are trading, in determining fair value. See Note 2.

Under Accounting Standards Update No. 2011-04, Fair Value Measurement: Amendments to Achieve Common Fair Value Measurement and Disclosure Requirements in U.S. GAAP and IFRS and as outlined in the table below, some of our Level 3 investments using a market approach valuation technique are valued using the average of the bids from brokers or dealers. The bids include a disclaimer, have no corroborating evidence and may be the result of consensus pricing. We do not adjust the bids.

The remainder of our portfolio, including our long-term Credit Facility, is classified and valued using a market comparable or an enterprise market value technique. With respect to investments for which there is no readily available market value, the factors that the board of directors may take into account in pricing our investments at fair value include, as relevant, the nature and realizable value of any collateral, the portfolio company s ability to make payments, its earnings and discounted cash flow, the markets in which the portfolio company does business, comparison to publicly traded securities and other relevant factors. When an

external event such as a purchase transaction, public offering or subsequent equity sale occurs, the pricing indicated by the external event, excluding transaction costs, is used to corroborate the valuation. When using earnings multiples to value a portfolio company, the multiple used

F-41

Long-Term Credit Facility

PENNANTPARK FLOATING RATE CAPITAL LTD. AND SUBSIDIARY

NOTES TO CONSOLIDATED FINANCIAL STATEMENTS (Continued)

JUNE 30, 2013

(Unaudited)

requires the use of judgment and estimates in determining how a market participant would price such an asset. These non-public investments using unobservable inputs are included in Level 3 of the fair value hierarchy. Generally, the sensitivity of unobservable inputs or combination of inputs such as industry comparable companies, market outlook, consistency, discount rates and reliability of earnings and prospects for growth, or lack thereof, affects the multiple used in pricing an investment. As a result, any change in any one of those factors may have a significant impact on the valuation of an investment.

Our Level 3 valuation techniques, unobservable inputs and ranges were categorized as follows for ASC 820 purposes:

Asset Category	 r Value as of ine 30, 2013	Valuation Technique	Unobservable Input	Range of Input (Weighted Average)
First lien, second lien, subordinated debt/corporate notes	\$ \$ 231,690,743 Market Comparable Broker/Dealer bid quotes		N/A	
First lien, second lien, subordinated debt/corporate notes	15,005,681	Market Comparable	Market Yield	7.3% 15.2%(11.9%)
Common equity	177,988	Enterprise Market Value	EBITDA multiple	$7.0x 7.0x \ (7.0x)$
Total Level 3 investments	246,874,412			
Long-Term Credit Facility	\$ 85,600,000	Market Comparable	Market Yield	3.6%
Asset Category	 r Value as of ember 30, 2012	Valuation Technique	Unobservable Input	Range of Input (Weighted Average)
First lien, second lien, subordinated debt/corporate notes	\$ 155,983,312	Market Comparable	Broker/Dealer bid quotes	N/A
First lien, second lien, subordinated debt/corporate notes	11,760,650	Market Comparable	Market Yield	7.3% 15.3%(11.9%)
Preferred and common equity	1,302,438	Enterprise Market Value	EBITDA multiple	$6.5x 8.5x \ (6.8x)$
Total Level 3 investments	169,046,400	-		

Our cash equivalents, investments and our long-term Credit Facility were categorized as follows in the fair value hierarchy for ASC 820 purposes:

75,122,500

Market Comparable

Market Yield

3.1%

	Fair Value Measurements at June 30, 2013					
Description	Fair Value	Level 1	Level 2	Level 3		
First lien	\$ 228,527,557	\$	\$	\$ 228,527,557		
Second lien	13,160,722		1,590,000	11,570,722		
Subordinated debt/corporate notes	8,648,145		2,050,000	6,598,145		
Preferred and common equity	177,988			177,988		
Total investments	250,514,412		3,640,000	246,874,412		
Cash equivalents	6,936,175	6,936,175				

Edgar Filing: PennantPark Floating Rate Capital Ltd. - Form N-2

Total investments and cash equivalents	257,450,587	6,936,175	3,640,000	246,874,412
Long-Term Credit Facility	\$ 85,600,000	\$	\$	\$ 85,600,000

	Fair Va	lue Measuremer	nts at September 3	30, 2012
Description	Fair Value	Level 1	Level 2	Level 3
First lien	\$ 150,209,747	\$	\$	\$ 150,209,747
Second lien	12,025,500			12,025,500
Subordinated debt/corporate notes	8,296,719		2,788,000	5,508,719
Preferred and common equity	1,302,434			1,302,434
Total investments	171,834,400		2,788,000	169,046,400
Cash equivalents	3,845,803	3,845,803		
Total investments and cash equivalents	175,680,203	3,845,803	2,788,000	169,046,400
Long-Term Credit Facility	\$ 75,122,500	\$	\$	\$ 75,122,500

PENNANTPARK FLOATING RATE CAPITAL LTD. AND SUBSIDIARY

NOTES TO CONSOLIDATED FINANCIAL STATEMENTS (Continued)

JUNE 30, 2013

(Unaudited)

The following tables show a reconciliation of the beginning and ending balances for fair valued investments measured using significant unobservable inputs (Level 3):

	Nine Months Ended June 30, 2013 Second lien, subordinated debt				
Description	First Lien	and equity investments	Totals		
Beginning Balance, September 30, 2012	\$ 150,209,747	\$ 18,836,653	\$ 169,046,400		
Realized gains	1,470,514	1,736,347	3,206,861		
Unrealized depreciation	(1,398,938)	(1,030,393)	(2,429,331)		
Purchases, PIK and net discount accretion	181,863,473	17,429,350	199,292,823		
Sales / repayments / exchanges	(103,617,239)	(17,038,852)	(120,656,091)		
Transfers in and/or out of Level 3		(1,586,250)	(1,586,250)		
Ending Balance, June 30, 2013	\$ 228,527,557	\$ 18,346,855	\$ 246,874,412		
Net change in unrealized appreciation (depreciation) reported within the net change in unrealized appreciation on investments in our Consolidated Statement of Operations attributable to our Level 3 assets still held at the reporting date.	\$ (388,299)	\$ (2,694,643)	\$ (3,082,942)		

	Nine Months Ended June 30, 2012 Second lien, subordinated debt				
Description	First Lien	and equity investments	Totals		
Beginning Balance, September 30, 2011	\$ 89,329,379	\$ 18,206,115	\$ 107,535,494		
Realized gains	460,977	160,181	621,158		
Unrealized appreciation	1,687,829	804,825	2,492,654		
Purchases, PIK and net discount accretion	90,634,426	5,431,216	96,065,642		
Sales / repayments	(45,371,493)	(9,603,105)	(54,974,598)		
Transfers in and/or out of Level 3					
Ending Balance, June 30, 2012	\$ 136,741,118	\$ 14,999,232	\$ 151,740,350		
Net change in unrealized appreciation reported within the net change in unrealized appreciation on investments in our Consolidated Statement of Operations attributable to our Level 3 assets still held at the reporting date.	\$ 2,168,199	\$ 807,232	\$ 2,975,431		

PENNANTPARK FLOATING RATE CAPITAL LTD. AND SUBSIDIARY

NOTES TO CONSOLIDATED FINANCIAL STATEMENTS (Continued)

JUNE 30, 2013

(Unaudited)

The following table shows a reconciliation of the beginning and ending balances for fair valued liabilities measured using significant unobservable inputs (Level 3):

	Carrying/Fair Value Nine Months Ended June 30,	
Long-Term Credit Facility	2013	2012
Beginning Balance, September 30, 2012 and 2011, respectively (cost \$75,500,000 and		
\$24,650,000, respectively)	\$ 75,122,500	\$ 24,650,000
Total unrealized appreciation (depreciation) included in earnings	377,500	(272,000)
Borrowings	121,450,000	71,450,000
Repayments	(111,350,000)	(41,700,000)
Transfers in and/or out of Level 3		
Ending Balance, June 30, 2013 and 2012, respectively (cost \$85,600,000 and \$54,400,000, respectively)	\$ 85.600,000	\$ 54.128.000
40 ., 100,000, 1eopeou.e.j /	Ψ 02,000,000	\$ 2.,120,000

We adopted ASC 825-10, which provides companies with an option to report selected financial assets and liabilities at fair value, and made an irrevocable election to apply ASC 825-10 to our long-term Credit Facility. We elected to use the fair value option for our Credit Facility to align the measurement attributes of both our assets and liabilities while mitigating volatility in earnings from using different measurement attributes. Due to that election and in accordance with GAAP, we incurred expenses of \$0.5 million relating to amendment fees on the Credit Facility in the nine months ended June 30, 2013. ASC 825-10 establishes presentation and disclosure requirements designed to facilitate comparisons between companies that choose different measurement attributes for similar types of assets and liabilities and to more easily understand the effect on earnings of a company s choice to use fair value. ASC 825-10 also requires entities to display the fair value of the selected assets and liabilities on the face of the Consolidated Statement of Assets and Liabilities and changes in fair value of the Credit Facility are reported in our Consolidated Statement of Operations. For the three and nine months ended June 30, 2013, we had a net change in unrealized appreciation of zero and \$0.4 million, respectively. For the three and nine months ended June 30, 2012, we had a net change in unrealized appreciation of \$0.1 million and \$0.3 million, respectively. As of June 30, 2013 and September 30, 2012, the Credit Facility had unrealized depreciation of zero and \$0.4 million, respectively. We use a nationally recognized independent valuation service to measure the fair value of the Credit Facility in a manner consistent with the valuation process that the board of directors uses to value our investments.

6. CHANGE IN NET ASSETS FROM OPERATIONS PER COMMON SHARE

The following information sets forth the computation of basic and diluted per share net increase in net assets resulting from operations.

	Three Months Ended		
3 ,	•	•	
\$87,407 \$6,538,293 \$8,017,647	_	1,567,127	\$ Numerator for net increase in net assets resulting from operations
850,667 8,067,406 6,850,667	18 6,8	10,302,918	Denominator for basic and diluted weighted average shares
0.06 \$ 0.81 \$ 1.17	.15 \$	0.15	\$ Basic and diluted net increase in net assets per share resulting from operations
850,667 8,067,406 6,850,667	27 \$ 3 018 6,8	2013 1,567,127 10,302,918	Denominator for basic and diluted weighted average shares

7. CASH EQUIVALENTS

Cash equivalents represent cash in money market funds pending investment in longer-term portfolio holdings. Our portfolio may consist of temporary investments in U.S. Treasury Bills (of varying maturities), repurchase agreements, money market funds or repurchase agreement-like treasury securities. These temporary investments with original maturities of 90 days or less are deemed cash equivalents and are included in the Consolidated Schedule of Investments. At the end of each fiscal quarter, we may take proactive steps to preserve investment flexibility for the next quarter by investing in cash equivalents, which is dependent upon

the composition of our total assets at quarter end. We may accomplish this in several ways, including purchasing U.S. Treasury Bills and closing out positions on a net cash basis after quarter-end, temporarily drawing down on the Credit Facility, or utilizing repurchase agreements or other balance sheet transactions as are deemed appropriate for this purpose. These amounts are excluded from adjusted gross assets for purposes of computing the Investment Adviser s management fee. U.S. Treasury Bills with maturities greater than 60 days from the time of purchase are valued consistent with our valuation policy. As of June 30, 2013 and September 30, 2012, cash equivalents consisted of money market funds in the amounts of \$6.9 million and \$3.8 million, respectively.

F-44

PENNANTPARK FLOATING RATE CAPITAL LTD. AND SUBSIDIARY

NOTES TO CONSOLIDATED FINANCIAL STATEMENTS (Continued)

JUNE 30, 2013

(Unaudited)

8. FINANCIAL HIGHLIGHTS

Below are the financial highlights:

		Nine Months Ended June 30,		
		2013		2012
Per Share Data:				
Net asset value, beginning of period	\$	13.98	\$	13.44
Net investment income (1)		0.86		0.70
Net change in realized and unrealized (loss) gain (1)		(0.05)		0.47
Net increase in net assets resulting from operations (1)		0.81		1.17
Distributions to stockholders (1), (2)		(0.76)		(0.67)
Effect of offering costs		(0.05)		
Net asset value, end of period	\$	13.98	\$	13.94
Per share market value, end of period	\$	14.14	\$	11.90
Total return* (3)		17.94%		19.45%
Shares outstanding at end of period	10	0,304,692	6	,850,667
Ratios ** / Supplemental Data:				
Ratio of operating expenses to average net assets (4)		4.70%		3.57%
Ratio of Credit Facility related expenses to average net assets (5)		1.90%		1.84%
Ratio of total expenses to average net assets		6.60%		5.41%
Ratio of net investment income to average net assets		8.03%		6.70%
Net assets at end of period	\$ 14	4,093,126	\$ 95	,499,807
Average debt outstanding	\$ 60	6,821,154	\$ 40	,176,277
Average debt per share (1)	\$	8.28	\$	5.86
Portfolio turnover ratio		85.26%		56.90%

^{*} Not annualized for periods less than one year.

^{**} Annualized for periods less than one year.

⁽¹⁾ Per share data are calculated based on the weighted average shares outstanding for the respective periods.

⁽²⁾ Distributions and dividends are determined based on taxable income calculated in accordance with income tax regulations, which may differ from amounts determined under GAAP.

⁽³⁾ Total return is based on the change in market price per share during the period and takes into account dividends and distributions, if any, reinvested in accordance with our dividend reinvestment plan.

⁽⁴⁾ Operating expenses exclude Credit Facility amendment costs.

⁽⁵⁾ Ratio does not annualize Credit Facility amendment costs.

9. CREDIT FACILITY

Funding I s Credit Facility with SunTrust Bank, or the Lender, is \$125 million, subject to satisfaction of certain conditions and the regulatory restrictions that the 1940 Act imposes on us as a BDC, has an interest rate spread above LIBOR of 200 basis points, a maturity date of May 2018 and a revolving period (as defined below) of May 2016. As of June 30, 2013 and September 30, 2012, Funding I had \$85.6 million and \$75.5 million of outstanding borrowings under the Credit Facility, respectively, and carried an interest rate of 2.20% and 2.47%, respectively, excluding the 0.375% undrawn commitment fee.

Until May 2016, or the revolving period, the Credit Facility bears interest at LIBOR plus 200 basis points and, after the revolving period, the rate sets to LIBOR plus 425 basis points for the remaining two years, maturing in May 2018. The Credit Facility is secured by all of the assets of Funding I. Both PennantPark Floating Rate Capital Ltd. and Funding I have made customary representations and warranties and are required to comply with various covenants, reporting requirements and other customary requirements for similar credit facilities.

F-45

PENNANTPARK FLOATING RATE CAPITAL LTD. AND SUBSIDIARY

NOTES TO CONSOLIDATED FINANCIAL STATEMENTS (Continued)

JUNE 30, 2013

(Unaudited)

The Credit Facility, as amended, contains covenants including but not limited to restrictions of loan size, industry requirements, average life of loans, geographic and individual portfolio concentrations, minimum portfolio yield and loan payment frequency. Additionally, the Credit Facility requires the maintenance of a minimum equity investment in Funding I and income ratio as well as restrictions on certain payments and issuance of debt. For instance, we must maintain at least \$25 million in equity and must maintain an interest coverage ratio of at least 125%. The Credit Facility compliance reporting is prepared on a basis of accounting other than GAAP.

We own 100% of the equity interest in Funding I and treat the indebtedness of Funding I as our leverage. In accordance with the 1940 Act, with certain limited exceptions, we are only allowed to borrow amounts such that we are in compliance with our asset coverage ratio after such borrowing. Our Investment Adviser serves as collateral manager to Funding I under the Credit Facility.

Our interest in Funding I (other than the management fee) is subordinate in priority of payment to every other obligation of Funding I and is subject to certain payment restrictions set forth in the Credit Facility. We may receive cash distributions on our equity interests in Funding I only after it has made (1) all required cash interest and, if applicable, principal payments to the Lender, (2) required administrative expenses and (3) claims of other unsecured creditors of Funding I. The Investment Adviser has irrevocably directed that all management fee owing with respect to such services are to be paid to the Company so long as the Investment Adviser remains the collateral manager.

10. COMMITMENTS AND CONTINGENCIES

From time to time, we, the Investment Adviser or the Administrator may be a party to legal proceedings in the ordinary course of business, including proceedings relating to the enforcement of our rights under contracts with our portfolio companies. While the outcome of these legal proceedings cannot be predicted with certainty, we do not expect that these proceedings will have a material effect upon our financial condition or results of operations. Unfunded debt investments described in the Consolidated Statement of Assets and Liabilities represent unfunded delayed draws on investments, if any.

11. SUBSEQUENT EVENTS

In connection with our July 16, 2013 public offering, we issued approximately 4.6 million shares (including underwriters—overallotment option) of common stock at a public offering price of \$14.20 per share, raising approximately \$65.2 million in gross proceeds.

F-46

PART C

OTHER INFORMATION

Item 25. Financial statements and exhibits

- 1 Financial Statements
 - The Index to Consolidated Financial Statements on page F-1 of this Registration Statement is hereby incorporated by reference.
- 2 Exhibits
- (a) Articles of Amendment and Restatement of the Registrant (Incorporated by reference to Exhibit 99(A) to the Registrant s Registration Statement on Form N-2 (File No. 333-170243), filed on March 29, 2011).
- (b) Amended and Restated Bylaws of the Registrant (Incorporated by reference to Exhibit 3.2 to the Registrant s Quarterly Report on Form 10-Q (File No. 814-00891), filed on May 3, 2012).
- (d)(1) Form of Share Certificate (Incorporated by reference to Exhibit 99(D) to the Registrant s Registration Statement on Form N-2 (File No. 333-170243), filed on April 5, 2011).
- (d)(2) Form of Subscription Certificate (Incorporated by reference to Exhibit 99(D)(2) to the Registrant s Registration Statement on Form N-2 (File No. 333-180084), filed on March 14, 2012).
- (d)(3) Form of Indenture (Incorporated by reference to Exhibit 99(D)(3) to the Registrant s Registration Statement on Form N-2 (File No. 333-180084), filed on March 14, 2012).
- (d)(4) Form of Subscription Agent Agreement (Incorporated by reference to Exhibit 99(D)(4) to the Registrant s Registration Statement on Form N-2 (File No. 333-180084), filed on March 14, 2012).
- (d)(5) Form of Warrant Agreement (Incorporated by reference to Exhibit 99(D)(5) to the Registrant s Registration Statement on Form N-2 (File No. 333-180084), filed on March 14, 2012).
- (d)(6) Form T-1 Statement of Eligibility with respect to the Form of Indenture (Incorporated by reference to Exhibit 99(D)(6) to the Registrant s Registration Statement on Form N-2 (File No. 333-180084), filed on March 14, 2012).
- (d)(7) Form of Articles Supplementary (Incorporated by reference to Exhibit 99(D)(7) to the Registrant s Registration Statement on Form N-2 (File No. 333-180084), filed on March 14, 2012).
- (e) Dividend Reinvestment Plan (Incorporated by reference to Exhibit 99(E) to the Registrant s Registration Statement on Form N-2 (File No. 333-170243), filed on March 29, 2011).
- (g) Amended and Restated Investment Advisory Agreement, dated as of August 7, 2012, between PennantPark Floating Rate Capital Ltd. and PennantPark Investment Advisors, LLC (Incorporated by reference to Exhibit 10.2 to the Registrant s Quarterly Report on Form 10-Q (File No. 814-00891), filed on August 9, 2012).
- (h)(1) Form of Underwriting Agreement for equity (Incorporated by reference to Exhibit 99(H)(1) to the Registrant s Registration Statement on Form N-2 (File No. 333-180084), filed on March 14, 2012).
- (h)(2) Form of Underwriting Agreement for debt (Incorporated by reference to Exhibit 99(H)(2) to the Registrant s Registration Statement on Form N-2 (File No. 333-180084), filed on March 14, 2012).
 - (j) Custodian Agreement between the Registrant and The Bank of New York Mellon (Incorporated by reference to Exhibit 99(J) to the Registrant s Registration Statement on Form N-2 (File No. 333-170243), filed on March 29, 2011).
- (k)(1) Stock Transfer Agency Agreement between the Registrant and American Stock Transfer & Trust Company, LLC (Incorporated by reference to Exhibit 99(K)(1) to the Registrant s Registration Statement on Form N-2 (File No. 333-170243), filed on March 29, 2011).

Table of Contents 245

(k)(2)

Administration Agreement between the Registrant and PennantPark Investment Administration, LLC (Incorporated by reference to Exhibit 99(K)(2) to the Registrant s Registration Statement on Form N-2 (File No. 333-170243), filed on March 29, 2011).

- (k)(3) Trademark License Agreement (Incorporated by reference to Exhibit 99(K)(3) to the Registrant s Registration Statement on Form N-2 (File No. 333-170243), filed on March 29, 2011).
- (k)(4) Amended and Restated Revolving Credit and Security Agreement, dated as of May 14, 2012, among PennantPark Floating Rate Funding I, LLC, as borrower, PennantPark Investment Advisers, LLC, as collateral manager, the lenders from time to time party thereto, SunTrust Bank, as administrative agent, U.S. Bank National Association, as collateral agent, as backup collateral manager and as custodian (Incorporated by reference to Exhibit 10.1 to the Registrant's Quarterly Report on Form 10-Q, (File No. 814-00891), filed on August 9, 2012).
- (k)(5) Purchase and Contribution Agreement, dated as of June 23, 2011, among PennantPark Floating Rate Capital Ltd., as the seller, and PennantPark Floating Rate Funding I, LLC, as the buyer (Incorporated by reference to Exhibit 10.2 to the Registrant s Periodic Report on Form 8-K (File No. 814-00891), filed on June 29, 2011).

C-1

Item 25. Financial statements and exhibits (continued)

- 2 Exhibits (Continued)
- (k)(6) Third Amendment to Amended and Restated Revolving Credit and Security Agreement, dated March 29, 2013 (Incorporated by reference to Exhibit 10.1 to the Registrant s Quarterly Report on Form 10-Q (File No. 814-00891), filed on May 9, 2013).
- (1)(1)* Opinion and Consent of Venable LLP.
- (1)(2)* Opinion and Consent of Dechert LLP.
- (n)(1)* Consent of Independent Registered Public Accounting Firm.
- (n)(2)* Awareness Letter of Independent Registered Public Accounting Firm.
- (r)(1) Joint Code of Ethics of the Registrant and PennantPark Investment Advisers, LLC (Incorporated by reference to Exhibit 14.1 to the Registrant s Annual Report on Form 10-K (File No. 814-00891), filed on November 14, 2012).
- (s)(1) Form of Prospectus Supplement For Common Stock Offerings (Incorporated by reference to Exhibit 99(S)(1) to the Registrant s Registration Statement on Form N-2 (File No. 333-180084), filed on March 14, 2012).
- (s)(2) Form of Prospectus Supplement For Preferred Stock Offerings (Incorporated by reference to Exhibit 99(S)(2) to the Registrant s Registration Statement on Form N-2 (File No. 333-180084), filed on March 14, 2012).
- (s)(3) Form of Prospectus Supplement For Debt Offerings (Incorporated by reference to Exhibit 99(S)(3) to the Registrant s Registration Statement on Form N-2 (File No. 333-180084), filed on March 14, 2012).
- (s)(4) Form of Prospectus Supplement For Rights Offerings (Incorporated by reference to Exhibit 99(S)(4) to the Registrant s Registration Statement on Form N-2 (File No. 333-180084), filed on March 14, 2012).
- (s)(5) Form of Prospectus Supplement For Warrant Offerings (Incorporated by reference to Exhibit 99(S)(5) to the Registrant s Registration Statement on Form N-2 (File No. 333-180084), filed on March 14, 2012).

Item 26. Marketing arrangements

The information contained under the heading Plan of Distribution in this Registration Statement is hereby incorporated by reference.

Item 27. Other expenses of issuance and distribution

Total

The following table sets forth the estimated expenses to be incurred by the Registrant in connection with the offering described in this registration statement:

SEC registration fee	\$ 109,120
NASDAQ listing fee	\$ 195,000
FINRA filing fee	\$ 115,016
Printing (other than certificates)	\$ 372,000
Legal fees and expenses	\$ 800,000
Accounting fees and expenses	\$ 308,500
Miscellaneous fees and expenses	\$ 100,364

Table of Contents 247

\$

2,000,000

^{*} Filed herewith

All of the expenses set forth above shall be borne by the Registrant.

C-2

Item 28. Persons controlled by or under common control with the registrant

The following lists sets forth each of the companies considered to be controlled by us as defined by the 1940 Act.

Name of entity and place of jurisdiction PennantPark Floating Rate Funding I, LLC (Delaware) Voting Securities Owned Percentage 100%

C-3

Item 29. Number of holders of shares

As of August 8, 2013

Number of Record Holders

Title of Class Common Stock, \$0.001 par value

5

C-4

Item 30. Indemnification

The information contained under the heading Description of our Capital Stock Limitation on Liability of Directors and Officers; Indemnification and Advance of Expenses is incorporated herein by reference.

C-5

Item 31. Business and other connections of Investment Adviser

Neither the Investment Adviser nor any officer, director or partner of the Investment Adviser has been substantially engaged in any business, profession, vocation or employment since the inception of the Investment Adviser other than as set forth under the headings Management and Business Our Investment Adviser and Administrator which are hereby incorporated by reference. Additional information regarding the Investment Adviser and its officers and directors is set forth in its Form ADV, as filed with the SEC (SEC File No. 801-67622), and is incorporated herein by reference.

C-6

Table of Contents

Item 32. Location of accounts and records

All accounts, books and other documents required to be maintained by Section 31(a) of the 1940 Act, and the rules thereunder are maintained at the offices of:

- (1) the Registrant, PennantPark Floating Rate Capital Ltd., 590 Madison Avenue, 15th Floor, New York, NY 10022;
- (2) the Transfer Agent, American Stock Transfer & Trust Company, LLC 6201 15th Avenue, 3rd floor, Brooklyn, NY 11219;
- (3) the Custodian, The Bank of New York Mellon, One Wall Street, New York, NY 10286; and
- (4) the Adviser, PennantPark Investment Advisers, LLC, 590 Madison Avenue, 15th Floor, New York, NY 10022.

C-7

Item 33. Management services

Not Applicable.

C-8

Item 34. Undertakings

The Registrant hereby undertakes:

- (1) to suspend the offering of shares until it amends its prospectus if (1) subsequent to the effective date of its registration statement, the net asset value declines more than 10 percent from its net asset value as of the effective date of the registrations statement or (2) the net asset value increases to an amount greater than its net proceeds as stated in the prospectus;
- (2) not applicable;
- (3) in the event that the securities being registered are to be offered to existing shareholders pursuant to warrants or rights, and any securities not taken by shareholders are to be reoffered to the public, to supplement the prospectus, after the expiration of the subscription period, to set forth the results of the subscription offer, the transactions by underwriters during the subscription period, the amount of unsubscribed securities to be purchased by underwriters, and the terms of any subsequent reoffering thereof; and further, if any public offering by the underwriters of the securities being registered is to be made on terms differing from those set forth on the cover page of the prospectus, to file a post-effective amendment to set forth the terms of such offering;
- (4)(a) to file, during any period in which offers or sales are being made, a post-effective amendment to the registration statement:
- (i) to include any prospectus required by Section 10(a)(3) of the Securities Act;
- (ii) to reflect in the prospectus any facts or events after the effective date of the registration statement (or the most recent post-effective amendment thereof) which, individually or in the aggregate, represent a fundamental change in the information set forth in the registration statement; and
- (iii) to include any material information with respect to the plan of distribution not previously disclosed in the registration statement or any material change to such information in the registration statement;
- (b) to file, in connection with any offering of securities, a post-effective amendment to the registration statement under Rule 462(d) to include as an exhibit a legal opinion regarding the valid issuance of any shares of common stock being sold;
- (c) that, for the purpose of determining any liability under the Securities Act, each such post-effective amendment shall be deemed to be a new registration statement relating to the securities offered herein, and the offering of those securities at that time shall be deemed to be the initial bona fide offering thereof;
- (d) to remove from registration by means of a post-effective amendment any of the securities being registered which remain unsold at the termination of the offering;

C-9

- (e) that, for the purpose of determining liability under the Securities Act to any purchaser, if the Registrant is subject to Rule 430C: Each prospectus filed pursuant to Rule 497(b), (c), (d) or (e) under the Securities Act as part of a registration statement relating to an offering, other than prospectuses filed in reliance on Rule 430A under the Securities Act, shall be deemed to be part of and included in the registration statement as of the date it is first used after effectiveness; provided, however, that no statement made in a registration statement or prospectus that is part of the registration statement or made in a document incorporated or deemed incorporated by reference into the registration statement or prospectus that is part of the registration statement will, as to a purchaser with a time of contract of sale prior to such first use, supersede or modify any statement that was made in the registration statement or prospectus that was part of the registration statement or made in any such document immediately prior to such date of first use; and
- (f) that, for the purpose of determining liability of the Registrant under the Securities Act to any purchaser in the initial distribution of securities, the undersigned Registrant undertakes that in a primary offering of securities of the undersigned Registrant pursuant to this registration statement, regardless of the underwriting method used to sell the securities to the purchaser, if the securities are offered or sold to such purchaser by means of any of the following communications, the undersigned Registrant will be a seller to the purchaser and will be considered to offer or sell such securities to the purchaser:
- (i) any preliminary prospectus or prospectus of the undersigned Registrant relating to the offering required to be filed pursuant to Rule 497 under the Securities Act;
- (ii) the portion of any advertisement pursuant to Rule 482 under the Securities Act relating to the offering containing material information about the undersigned Registrant or its securities provided by or on behalf of the undersigned Registrant; and
- (iii) any other communication that is an offer in the offering made by the undersigned Registrant to the purchaser;
- (g) to file a post-effective amendment to the registration statement, and to suspend any offers or sales pursuant the registration statement until such post-effective amendment has been declared effective under the 1993 Act, in the event the shares of the Registrant are trading below its net asset value and either (a) the Registrant receives, or has been advised by its independent registered accounting firm that it will receive, an audit report reflecting substantial doubt regarding the Registrant s ability to continue as a going concern or (b) the Registrant has concluded that a material adverse change has occurred in its financial position or results of operations that has caused the financial statements and other disclosures on the basis of which the offering would be made to be materially misleading; and
- (5)(a) that for the purposes of determining any liability under the Securities Act of 1933, the information omitted from the form of prospectus filed as part of a registration statement in reliance upon Rule 430A and contained in the form of prospectus filed by the Registrant under Rule 497(h) under the Securities Act of 1933 shall be deemed to be part of the Registration Statement as of the time it was declared effective and
- (b) that for the purpose of determining any liability under the Securities Act of 1933, each post-effective amendment that contains a form of prospectus shall be deemed to be a new registration statement relating to the securities offered therein, and the offering of the securities at that time shall be deemed to be the initial bona fide offering thereof.
- (6) not applicable.
- (7) to not seek to sell shares under a prospectus supplement to the registration statement, or a post-effective amendment to the registration statement, of which the prospectus forms a part (the current registration statement) if the cumulative dilution to the Registrant s net asset value (NAV) per share arising from offerings from the effective date of the current registration statement through and including any follow-on offering would exceed 15% based on the anticipated pricing of such follow-on offering. This limit would be measured separately for each offering pursuant to the current registration statement by calculating the percentage dilution or accretion to aggregate NAV from that offering and then summing the anticipated percentage dilution from each subsequent offering. If the Registrant files a new post-effective amendment, the threshold would reset.

C-10

SIGNATURES

Pursuant to the requirements of the Securities Act of 1933, the Registrant has duly caused this Registration Statement on Form N-2 to be signed on its behalf by the undersigned, thereunto duly authorized, in the City of New York, and State of New York, on the 13th day of August 2013.

By: /s/ Arthur H. Penn
Name: Arthur H. Penn

Title: Chief Executive Officer and Chairman of the

Board

KNOW ALL MEN BY THESE PRESENT, each person whose signature appears below hereby constitutes and appoints Aviv Efrat his or her true and lawful attorney-in-fact and agent, with full power of substitution and resubstitution, for him or her and in his or her name, place and stead, in any and all capacities, to sign any and all amendments to this Registration Statement on Form N-2 and any registration statement filed pursuant to Rule 462(b) under the Securities Act, and to file the same, with the Securities and Exchange Commission, granting unto said attorney-in-fact and agent full power and authority to do and perform each and every act and thing requisite and necessary to be done in and about the premises, as fully and to all intents and purposes as he or she might or could do in person, hereby ratifying and confirming all that said attorney-in-fact and agent, or his substitutes, may lawfully do or cause to be done by virtue hereof.

Pursuant to the requirements of the Securities Act of 1933, this Registration Statement has been signed by the following persons in the capacities set forth below on the 13th day of August 2013.

Title Name /s/ Arthur H. Penn Chairman of the Board of Directors and Chief Executive Officer (Principal Executive Officer) Arthur H. Penn /s/ Aviv Efrat Chief Financial Officer and Treasurer (Principal Financial and Accounting Officer) **Aviv Efrat** /s/ Adam K. Bernstein Director Adam K. Bernstein /s/ Jeffrey Flug Director Jeffrey Flug Director /s/ Marshall Brozost **Marshall Brozost** /s/ Samuel L. Katz Director Samuel L. Katz

C-11